DOI: 10.1111/1365-2664.14267

RESEARCH ARTICLE

Emerging stability of forest productivity by mixing two species buffers temperature destabilizing effect

Miren del Río¹ Hans Pretzsch² Ricardo Ruiz-Peinado¹ Admir Avdagić⁸ | Lluís Coll^{4,5} Magnus Löf⁶ | Jorge Aldea⁶ Christian Ammer⁷ | Admir Avdagić⁸ | Ignacio Barbeito⁹ | Kamil Bielak¹⁰ | Felipe Bravo^{11,12} Gediminas Brazaitis¹³ | Jakub Cerný¹⁴ Catherine Collet¹⁵ Sonia Condés¹⁶ I Lars Drössler¹⁷ | Marek Fabrika¹⁸ | Michael Heym² | Stig-Olof Holm¹⁹ | Gro Hylen²⁰ | Aris Jansons²¹ | Viktor Kurylyak²² | Fabio Lombardi²³ | Bratislav Matović^{24,25} | Marek Metslaid²⁶ | Renzo Motta²⁷ | Thomas Nord-Larsen²⁸ | Arne Nothdurft²⁹ | Jan den Ouden³⁰ | Maciej Pach³¹ | Marta Pardos¹ | Charlotte Poeydebat³² | Quentin Ponette³³ | Tomas Pérot³⁴ | Ditlev Otto Juel Reventlow²⁸ | Roman Sitko¹⁸ | Vit Sramek¹⁴ | Mathias Steckel³⁵ | Miroslav Svoboda³⁶ | Kris Verheyen³⁷ | Sonja Vospernik²⁹ | Barbara Wolff³⁸ | Tzvetan Zlatanov³⁹ | Andrés Bravo-Oviedo⁴⁰ |

¹Instituto de Ciencias Forestales (ICIFOR), INIA, CSIC, Madrid, Spain; ²School of Life Sciences Weihenstephan, Technical University of Munich, Freising, Germany; ³INRAE, University of Bordeaux, Biogeco, Cestas, France; ⁴EAGROF, University of Lleida, Lleida, Spain; ⁵Joint Research Unit CTFC-AGROTECNIO-CERCA, Solsona, Spain; ⁶Swedish University of Agricultural Sciences, Southern Swedish Forest Research, Lomma, Sweden; ⁷Silviculture and Forest Ecology of the Temperate Zones, University of Göttingen, Göttingen, Germany; ⁸Faculty of Forestry, University of Sarajevo, Sarajevo, Bosnia and Herzegovina; ⁹Department of Forest Resources Management, Faculty of Forestry, University of British Columbia, Vancouver, British Columbia, Canada; ¹⁰Institute of Forest Sciences, Warsaw University of Life Sciences, Warsaw, Poland; 11 Sustainable Forest Management Research Institute (iuFOR), University of Valladolid, Palencia, Spain; ¹²Unidad Asociada I+D+i al CSIC Gestión Forestal Sostenible, Palencia, Spain; ¹³Vytautas Magnus University, Department of Forest Science, Kaunas. Lithuania; ¹⁴Forestry and Game Management Research Institute, Czech Republic; ¹⁵Université de Lorraine, AgroParisTech, INRAE, UMR Silva, Nancy, France; ¹⁶Universidad Politécnica de Madrid, Madrid, Spain; ¹⁷School of Natural Science and Engineering, Ilia State, University, Tbilisi, Georgia; ¹⁸Technical University in Zvolen, Faculty of Forestry, Zvolen, Slovakia; ¹⁹Umeå University, Umeå, Sweden; ²⁰NIBIO, Norwegian Institute of Bioeconomy Research, Ås, Norway; ²¹Latvian State Forest Research Institute Silava, Salaspils, Latvia; ²²Ukrainian National Forestry University, L'viv, Ukraine; ²³AGRARIA, Mediterranean University of Reggio Calabria, Reggio Calabria, Italy; ²⁴University of Novi Sad, Institute of Lowland Forestry and Environment, Novi Sad, Serbia; ²⁵Faculty of Agriculture, University of East Sarajevo, East Sarajevo, Bosnia and Herzegovina; 26 Institute of Forestry and Rural Engineering, Estonian University of Life Sciences, Tartu, Estonia; ²⁷DISAFA, University of Turin, Grugliasco, Italy; ²⁸IGN, University of Copenhagen, Frederiksberg C, Denmark; ²⁹Department of Forest- and Soil Sciences, Institute of Forest Growth, University of Natural Resources and Life Sciences Vienna, Vienna, Austria; ³⁰Forest Ecology and Forest Management, Wageningen University of Environmental Sciences, Wageningen, The Netherlands; ³¹Faculty of Forestry, University of Agriculture in Krakow, Kraków, Poland; ³²Bordeaux Sciences Agro, University of Bordeaux, Gradignan, France; ³³UCLouvain, Earth & Life Institute, Louvain-Ia-Neuve, Belgium; ³⁴INRAE – UR EFNO - Centre de Recherche Val de Loire, Nogent-Sur-Vernisson, France; ³⁵Forst Baden-Württemberg (AöR), Ulm-Wiblingen, Germany; ³⁶Faculty of Forestry and Wood Sciences, Czech University of Life Sciences, Prague, Czech Republic; ³⁷Forest & Nature Lab, Ghent University, Melle-Gontrode, Belgium; ³⁸Hochschule für Nachhaltige Entwicklung Eberswalde (HNEE), FG Waldinventur und Planung, Eberswalde, Germany; ³⁹Institute of Biodiversity and Ecosystem Research, Bulgarian Academy of Sciences, Sofia, Bulgaria and ⁴⁰Dpt. Biogeography and Global Change, MNCN – CSIC, Madrid, Spain

Correspondence Miren del Río Email: delrio@inia.csic.es

Funding information

Slovak Research and Development Agency, Grant/Award Number: APVV-18-0390; EMÜ Projects, Grant/

Abstract

 The increasing disturbances in monocultures around the world are testimony to their instability under global change. Many studies have claimed that temporal stability of productivity increases with species richness, although the ecological

This is an open access article under the terms of the Creative Commons Attribution-NonCommercial License, which permits use, distribution and reproduction in any medium, provided the original work is properly cited and is not used for commercial purposes. © 2022 The Authors. *Journal of Applied Ecology* published by John Wiley & Sons Ltd on behalf of British Ecological Society.

Award Number: P200029MIME and P180024MIME; Estonian Research Council, Grant/Award Number: PRG1586; Polish Government MNiSW 2018–2021 Matching Fund, Grant/Award Number: 117/H2020/2018; National Agency of Agricultural Research, Grant/Award Number: QK21020307; CLU-2019-01 - iuFOR-UVa and VA183P20-SMART; CARE4C, Grant/Award Number: 778322; ERA-Net SUMFOREST, Grant/Award Number: PCIN2017-026/-027

Handling Editor: Cécile Remy

fundamentals have mainly been investigated through diversity experiments. To adequately manage forest ecosystems, it is necessary to have a comprehensive understanding of the effect of mixing species on the temporal stability of productivity and the way in which it is influenced by climate conditions across large geographical areas.

- 2. Here, we used a unique dataset of 261 stands combining pure and two-species mixtures of four relevant tree species over a wide range of climate conditions in Europe to examine the effect of species mixing on the level and temporal stability of productivity. Structural equation modelling was employed to further explore the direct and indirect influence of climate, overyielding, species asynchrony and additive effect (i.e. temporal stability expected from the species growth in monospecific stands) on temporal stability in mixed forests.
- 3. We showed that by adding only one tree species to monocultures, the level (overyielding: +6%) and stability (temporal stability: +12%) of stand growth increased significantly. We identified the key effect of temperature on destabilizing stand growth, which may be mitigated by mixing species. We further confirmed asynchrony as the main driver of temporal stability in mixed stands, through both the additive effect and species interactions, which modify between-species asynchrony in mixtures in comparison to monocultures.
- 4. Synthesis and applications. This study highlights the emergent properties associated with mixing two species, which result in resource efficient and temporally stable production systems. We reveal the negative impact of mean temperature on temporal stability of forest productivity and how the stabilizing effect of mixing two species can counterbalance this impact. The overyielding and temporal stability of growth addressed in this paper are essential for ecosystem services closely linked with the level and rhythm of forest growth. Our results underline that mixing two species can be a realistic and effective nature-based climate solution, which could contribute towards meeting EU climate target policies.

KEYWORDS

additive effect, climate effect, forest ecosystems productivity, mixed forests, overyielding, species asynchrony, temporal stability

1 | INTRODUCTION

Forest ecosystems provide humankind with a wealth of ecosystem services. The necessary transition to a bioeconomy as a pathway towards the UN 2030 Sustainable Development Goals will require joint efforts in the near future to achieve a stable, sustainable flow of forest goods and services through nature-based solutions, the urgency of which is exacerbated by the pressure of accelerating climate change. In this context, the temporal stability of primary productivity is essential, not only for the current functioning of ecosystems (McCann, 2000) but also for securing the long-term provision of ecosystem services associated with productivity (Baeten et al., 2019). There is compelling evidence that tree species diversity may enhance forest primary productivity (Huang et al., 2018; Jactel et al., 2018; Liang et al., 2016) and its temporal stability (Jucker et al., 2014; Schnabel et al., 2019). The greater productivity is mainly due to tree species niche complementarity and facilitation which allow for a greater supply, capture or use of light, water and nutrient resources (Ammer, 2019). The stabilizing effect of species diversity can be explained by the insurance hypothesis, which states that species diversity insures against declines in functioning (i.e. greater stability) because some species will maintain functioning even if others fail (Yachi & Loreau, 1999). The temporal stability of productivity is usually estimated as the inverse of the coefficient of temporal variation (TS = μ/σ). Thus, species diversity may enhance temporal stability by increasing the mean productivity (μ) 'performance-enhancing effect' or by reducing the variance (σ) 'buffering effect' over time (Hector et al., 2010; Tilman et al., 1998; Yachi & Loreau, 1999). Overyielding (Figure 1) has frequently been used to evaluate the effect of species diversity on community productivity in forest ecosystems (Pretzsch & Forrester, 2017), although its effect on the temporal stability of productivity (performance enhancing effect) is unclear, with previous research providing contrasting results (del Río et al., 2017; Jucker et al., 2014; Schnabel et al., 2019). However, there is consensus that the *buffering effect* emerges mainly from asynchrony fluctuations in productivity among species (Loreau et al., 2021). The existing analyses of forest ecosystems also point to a major role of species asynchrony (del Río et al., 2017; Dolezal et al., 2020; Jucker et al., 2014; Morin et al., 2014; Schnabel et al., 2021; Yuan et al., 2019), although the underlying mechanisms remain still unclear. Species asynchrony in mixtures may result from asynchronous species-specific responses to environmental fluctuations and intrinsic rhythms, although other factors such as species interactions or demographical stochasticity may also play a part (Loreau et al., 2021; Loreau & De Mazancourt, 2013). The two first mechanisms could theoretically be inferred from speciesspecific behaviours in monospecific stands, so between-species asynchrony in the respective monocultures may indirectly explain part of the species diversity stabilizing effect (Figure 1).

Beyond the underlying mechanisms, for forest management, it is important to infer to what extend mixing species can increase temporal stability of productivity. For this aim, it can be useful to estimate the average of species temporal stability in monocultures weighted by the species abundance in the mixture (Figure 1), referred to henceforth as 'additive effect' (Forrester & Pretzsch, 2015; Jourdan et al., 2021), since it reflects the reduction in variance that can result from averaging out variations in species productivities when species are added and behave as they would do in monocultures.

Climate change can modify forest productivity (Pretzsch et al., 2014) and increase its variability due to the higher vulnerability to extreme climatic events (Anderegg et al., 2015; Choat et al., 2012). Several recent studies have revealed the impact of climate conditions on the temporal stability of ecosystem productivity and, more generally, on diversity-stability relationships (Garcia-Palacios et al., 2018; Hallett et al., 2014; Ma et al., 2017). Only a few studies have focused on this aspect for forest ecosystems (del Río et al., 2017; Jing et al., 2022; Jourdan et al., 2021; Ouyang et al., 2021), which still do not allow, a comprehensive understanding of climate as a driver of the temporal stability of forest productivity.

Although it is accepted that productivity increases with the number of species following an asymptotic pattern (Liang et al., 2016; Tilman et al., 1997), it is becoming increasingly patent that the underlying mechanisms start as soon as two species are mixed in forest ecosystems (Pretzsch & Forrester, 2017). To what extent this pattern can be extended to temporal stability of productivity is of great relevance to forest ecosystems management given that (i) there are already large areas of mixed forests composed of two species; (ii) from a management perspective, transition from monospecific to two-species mixed forests is often a more realistic option than direct conversion to multispecies forests.

In Europe, approximately 33% of the forested area is composed of monocultures (Van Brusselen et al., 2020). However, in relation to climate change, there are concerns about the ability of these forests to maintain their productivity over the long term. Recent observations suggest that monocultures are more vulnerable to biotic and abiotic hazards than mixed-species forests (Jactel et al., 2017; Knoke et al., 2008). In this study, we examine the temporal stability of stand growth (as an indicator of productivity) and its main drivers in monocultures and two-species mixtures along a climate gradient in Europe. We use a unique dataset of 261 plots including beech (Fagus sylvatica L.), oak (Quercus robur L. and Q. petraea [Matt.] Liebl.) or spruce (Picea abies [L.] H. Karst.) in combination with pine (Pinus sylvestris L.). All these tree species are native, productive and economically valuable for the European forestry sector, with the greatest values of growing stocks (Freudenschuss et al., 2020). In a previous study, we used 93 beech and pine plots to study temporal stability of productivity in mixed and monospecific stands at different organizational levels (tree, population, community; del Río et al., 2017). Here, we focus on the community level and specifically aim to: (i) assess the effect of two-species mixing on stand growth performance (overyielding) and temporal stability; (ii) evaluate direct and indirect effects of climate conditions on temporal stability; and

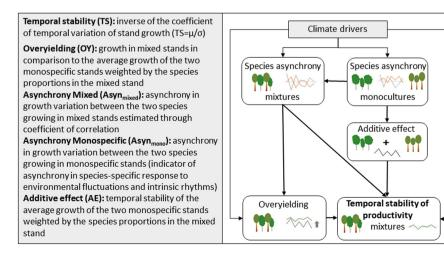


FIGURE 1 Definitions of temporal stability of stand growth in mixed stands and of its main drivers and hypotheses of mediated and causal effects among them. (iii) determine which driver is the most relevant to explain temporal stability in mixtures. We hypothesize that: (H1) mixing two species results in overyielding and greater temporal stability of productivity; (H2) climate, overyielding and species asynchrony are the main direct drivers of temporal stability; (H3) the additive effect explains an important part of the temporal stability in two-species mixtures.

2 | MATERIALS AND METHODS

2.1 | Dataset

The data used come from 87 triplets distributed in three transects with different tree species compositions across Europe (Figure 2). Each triplet was composed of a two-species mixed plot and two related monospecific plots of their component species growing under similar site conditions (261 plots). The studied species compositions were beech-pine (32 triplets), oak-pine (35 triplets) and spruce-pine (20 triplets). The triplets covered a wide range of climatic conditions, with mean annual temperatures ranging from 3.2 to 11.1°C and mean annual total precipitation from 502 mm to 1336 mm (more details in Table S1 in Supporting Information). Plots were established in mature, mostly monolayered, fully stocked stands without signs of recent thinning interventions. Plot sizes ranged from 0.02 to 1.55 ha, where the diameter of all trees was measured, and two increment cores per tree were taken at a 1.3 m stem height in a sample of approximately 20 trees per species and plot. Annual ring widths were measured and cross-dated using standardized dendrochronological techniques. See Pretzsch et al. (2015, 2020) and Ruiz-Peinado et al. (2021) for more details on field measurements and main stand characteristic calculations (Table S2). Fieldwork permits were obtained from the respective forest owners when required. Ethical approval was not required.

The annual stand basal area increment (BAI, $m^2 ha^{-1} year^{-1}$) was used as an indicator of community productivity (del Río et al., 2017; Dolezal et al., 2020), as this variable can be precisely estimated from field measurements and in forest stands is highly correlated with net above-ground productivity. The studied period was 2000– 2013 for the beech-pine transect and 2004–2017 for the oak-pine and spruce-pine transects, the last year corresponding to triplet establishment. The series of annual stand basal area increments for the studied period (14 years) were estimated based on measured tree diameters and tree ring width series. Using data from cored trees, tree diameter increment-diameter models were fitted by year, species and plot to estimate annual diameter increments of noncored trees.

Annual climate data were obtained from meteorological weather stations located in the proximity of each triplet (50 triplets). When local station data were not available, national digital climatic atlas data (24 triplets) or more general gridded data (13 triplets) were used (see Table S1). For analyses, we considered the average mean annual temperature (*T*), total annual precipitation (*P*) and the Martonne aridity index (M = P/[T+10]) (Martonne, 1926) during the studied

period, as they describe the large variability of climates in the study area (Figure 2), and are related to productivity variation at large scales in a simple way (Huang & Xia, 2019). In a preliminary analysis, we also explored the effects of the standard deviation and coefficient of variation of climate variables (Craven et al., 2018), but finally we discarded them due to their high correlations to the mean values (Figure S1).

2.2 | Overyielding

Overyielding (OY_j) was estimated for the 14-year study period by triplet *j* through the ratio of absolute productivity (Pretzsch & Forrester, 2017), which compares the observed productivity in the mixed stand (BAI_{mixed}) with the expected productivity if the two species would grow as in the monospecific stands (BAI_{exp}). The expected productivity was derived from the average productivity of the two species in neighbouring monospecific stands (BAI_{sp1_mono}, BAI_{sp2_mono}) weighted by species proportion in mixed stand (m_{sp1} , m_{sp2}) (see calculation of species proportion in Table S3).

$$OY_{j} = \frac{BAI_{mixed}}{BAI_{exp}} = \frac{BAI_{mixed}}{(BAI_{sp1_mono} \cdot m_{sp1} + BAI_{sp2_mono} \cdot m_{sp2})}.$$
 (1)

At the population level, we estimated the relative productivity by species (RP_{sp}) (Pretzsch & Forrester, 2017), that is, the ratio of the observed productivity of the species *k* in the mixture (BAI_{spk_mixed}) upscaled to the hectare to the observed productivity of species *k* in the monoculture (BAI_{spk_mono}) (see Table S3).

2.3 | Temporal stability

The temporal stability of productivity (TS) in each plot *i* was calculated as the inverse of the coefficient of temporal variation of BAI during the 14-year period, that is, the ratio of the mean to the standard deviation (s) (Equation 2).

$$\Gamma S_{i} = \overline{\frac{BAI}{s_{BAI}}}.$$
 (2)

2.4 | Additive effect

We estimated the additive effect (AE) for each triplet as the expected temporal stability if the two species would grow like in the respective monocultures (Figure 1; Jourdan et al., 2021). First, we calculated the expected productivity for each year y,

$$\mathsf{BAI}_{\exp_y} = \mathsf{BAI}_{\operatorname{sp1}_{mono_y}} \cdot m_{\operatorname{sp1}_y} + \mathsf{BAI}_{\operatorname{sp2}_{mono_y}} \cdot m_{\operatorname{sp2}_y}.$$
 (3)

being all the variables like in equation 1. Then, we calculated the expected temporal stability as the inverse of the coefficient of variation of BAI_{exp-y} during the 14 years (see Equation 2).

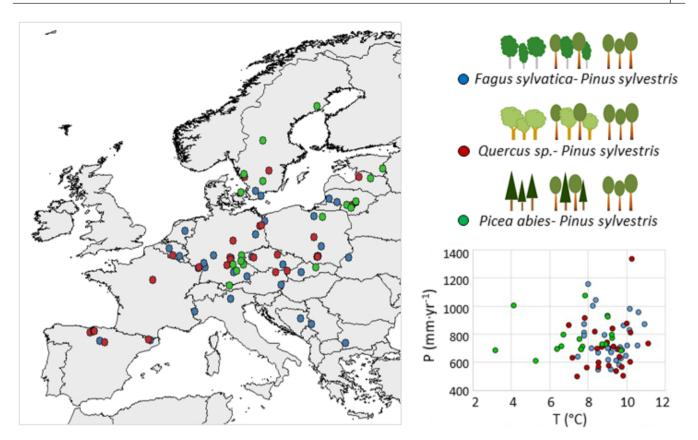


FIGURE 2 Location of the 87 triplets corresponding to the three transects: beech-pine, oak-pine (red), spruce-pine (green). Bottom-right panel shows the distribution of triplets by average site temperature (axis *x*) and precipitation (axis *y*).

2.5 | Between-species asynchrony

The asynchrony in a mixed plot (Asyn_{mixed}) was estimated following the synchrony metric proposed by Gross et al. (2014), that is, the average across species of correlation coefficients, which for two species mixtures results in the correlation coefficient between the two species growth series during the 14-year period, $Asyn_{mixed} = 1 - corr (BAI_{sp1_mixed}, BAI_{sp2_mixed})$. Additionally, we estimated in a similar way the asynchrony between the two species growing in monospecific stands (Figure 1) (Asyn_{mono} = 1 - corr(BAI_{sp1_mono}, BAI_{sp2_mono})). We also tested the metric communitywide asynchrony (Loreau & de Mazancourt, 2008), but the results were very similar as the two asynchrony metrics were highly correlated, r = 0.93.

2.6 | Statistical analysis

2.6.1 | Overyielding and temporal stability

To test whether OY was significantly greater than 1, we used a one-sided Student's t-tests. We tested mean OY of all triplets and by transect, as well as the relative productivity by species and by transect. Whether TS was greater in mixed than in monospecific stands was evaluated by linear mixed models considering the type of composition (*Ty*: mixed vs. monospecific) as a fixed factor and the triplet as a random factor (Equation 4). TS was log-transformed to achieve normality of residuals.

$$\ln (\mathsf{TS})_{ijk} = \mu + Ty_k + t_j + \varepsilon_{ijk}, \tag{4}$$

where TS_{ijk} is the temporal stability of productivity of plot *i*, in triplet *j*, of type of composition *k*; *Ty* is the type of composition; t_j is a random effect of the triplet; μ is the intercept of the model, and ε_{ijk} represents the independent and identically distributed residual error, both assumed to follow a normal distribution with mean zero and variance σ_j^2 and σ_e^2 . A similar model was fitted by transect considering the identity of species composition (*Id*: mixed, monospecific species 1, monospecific species 2) as the fixed factor.

$$\ln(\mathsf{TS})_{ijk} = \mu + Id_k + t_j + \varepsilon_{ijk}.$$
(5)

Differences between the three species mixtures (*Mix*: beechpine, oak-pine, spruce-pine) were also explored using only data from mixed plots by a simple linear regression model.

$$\ln(\mathsf{TS})_{jk} = \mu + \mathsf{Mix}_k + \varepsilon_{jk}.$$
 (6)

2.6.2 | Climate effects on TS

To analyse the influence of climate on TS, climate variables were added to Equation 4, including the interaction with the type of species composition.

$$\ln(\mathsf{TS})_{ijk} = \mu + Ty_k + Cli_j + Ty_k * Cli_j + t_j + \varepsilon_{ijk}, \tag{7}$$

where Cl_{i_j} represents the different climate variables tested (*T*, *P*, *M*, although *M* was not significant in the final models) in triplet *j*, and all other terms are defined analogously to those in Equation 4.

Then, we explored the overall climate effect on TS when considering the identity of species composition instead of the type of composition. We analysed all data together, including the seven levels of identity of species composition (*Id*: beech, oak, spruce, pine, beech-pine, oak-pine, spruce-pine).

$$\ln(\mathsf{TS})_{ijk} = \mu + Id_k + CIi_j + Id_k * CIi_j + t_j + \varepsilon_{ijk}.$$
(8)

To test whether the climate effect varied among the three mixtures, we included the climate in Equation 6 and fitted it using only mixed plots.

$$\ln(\mathsf{TS})_{jk} = \mu + \mathsf{Mix}_k + \mathsf{Mix}_k * Cli_j + \varepsilon_{jk}.$$
(9)

Selection of the best models was performed based on AIC and the *F*-test based on the extra sum of squares principle. The selected model was fitted by the restricted maximum likelihood procedure (REML). All models were fitted using the Ime procedure from the NLME package in R (Pinheiro et al., 2021).

2.6.3 | Drivers of TS

The effect of drivers other than climate on TS in mixed stands (TS_{mixed}) was explored by simple linear regression using only data of mixtures. As potential drivers, we tested $Asyn_{mixed}$ and OY. We further explored the relationships between TS_{mixed} and additive effect (AE).

To unravel the direct and indirect effects of climate and other drivers on TS_{mixed}, we applied structural equation modelling (SEM) (Shipley, 2016), using data of mixtures. As direct drivers of TS_{mixed}, we included climate variables, OY and Asyn_{mixed} (Hector et al., 2010; Loreau & De Mazancourt, 2013; Figure 1). We also considered AE as direct factor, which may explain the effect of averaging species-specific variability. We included a path from Asyn_{mixed} to OY, since a positive relationship has been previously reported (Allan et al., 2011), which could represent an indirect effect of Asyn_{mixed} on TS. We also assumed that Asyn_{mono} reflects the asynchrony in species-specific responses to environmental fluctuations and intrinsic rhythms in a given site, so it may explain a large part of Asyn_{mixed} and AE. Accordingly, as Asyn_{mixed} and the additive effect could covary, we included the covariance between them in the model. Moreover, we expected that climate could influence TS indirectly through changes in overyielding (Jactel et al., 2018) and in Asyn_{mixed} (Ma et al., 2017). The preliminary analyses of the effect of different drivers on TS indicated that both temperature and precipitation modulated TS and that overyielding did not have any effect. Thus, overyielding was removed in the final fitted SEM to reduce paths due to the limited number of data from mixed stands (n = 87; Figure S2). All endogenous variables were log-transformed to achieve normality. We fitted the SEM based on a maximum likelihood method and used the χ^2 test, the comparative fit index (CFI) and standardized root mean square residual (SRMR) to evaluate the fit of the model. SEM fitting was performed using the R package LAVAAN (Rosseel, 2012).

3 | RESULTS

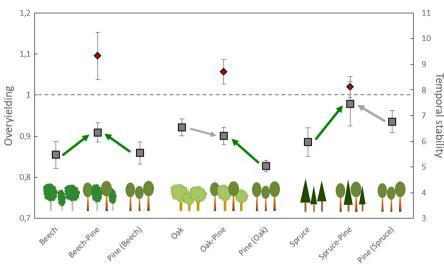
3.1 | Higher level and stability of stand growth in forest mixtures

We found that the overall mean overyielding across mixture types was 1.062 (ln(OY)>0 *p*-value = 0.0446), that is, growth was 6.2% greater in mixtures than expected by the growth in monocultures. Overyielding (in %) was 9.5% (ln(OY)>0 *p*-value = 0.0511) in the beech-pine mixture, 5.6% (OY>1 *p*-value = 0.0329) in the oak-pine mixture and 2% (OY>1 *p* value = 0.2195) in the spruce-pine mixture, with high variability within each mixture (Figure 3, Table S3, Figure S3). Beech, oak and spruce significantly benefited from the mixture by increasing their growth, while pine showed similar (beech-pine and oak-pine) or slightly lower (spruce-pine) growth than did the monocultures (Table S3).

The temporal stability of stand growth was 12.3% greater in mixed ($TS_{mixed} = 6.12$) than in monospecific ($TS_{mono} = 5.45$) stands (*p* value = 0.0016, Table S4a, Figure S4). There were no significant differences between the three species mixtures (Table S4e). TS was significantly improved for both beech and pine in the beech-pine mixture, for only pine in oak-pine mixtures and only spruce in spruce-pine mixtures (Figure 3, Table S4b-d).

3.2 | Climate effect on temporal stability of stand growth

Increasing the mean temperature had an overall negative effect on TS (p < 0.0022) in both monospecific and mixed stands, indicating a greater variability in stand growth at warmer sites (Figure 4a, Table S5a,b). In contrast, the effect of annual precipitation was only significant when the identity of species composition was considered in the analysis (Table S5b). The TS of beech-pine mixtures slightly increased with higher precipitation, whereas that of spruce-pine decreased (Figure 4). The stability of the oak-pine mixture growth was not affected by precipitation. The stabilizing effect of mixing species (i.e. difference between mixed and monospecific stands) was stronger under higher precipitation for the beech-pine mixture (Figure 4b) and weaker for spruce-pine (Figure 4d). When comparing the three mixtures, there were only slight differences among the precipitation effect FIGURE 3 Overyielding (red diamonds) and temporal stability of stand growth (grey quadrats) for the three types of mixtures: beech-pine, oak-pine, sprucepine (mean and standard error). Temporal stability is given for monospecific and mixed stands. Green arrows indicate significant stabilizing effects by mixing species, and grey arrows indicate nonsignificant effects (Table S4).



7

on their TS (Table S5c; Figure S5). The effect of climate variables on overyielding was also tested, but we did not find any significant effect.

3.3 | Drivers of temporal stability of stand growth in mixed forest stands

Simple linear regressions (Table S6) indicated that among the different drivers tested, the additive effect had the strongest relationship (positive) with TS_{mixed} ($R^2 = 0.34$, p < 0.0001). Asyn_{mixed} was also positively correlated with TS_{mixed} ($R^2 = 0.21$, p < 0.0001), while overyielding did not show any relation. Interestingly, Asyn_{mixed} had a significant effect on overyielding.

The results of the SEM confirmed the direct negative effect of temperature (-0.21) and reflected the relevance of species asynchrony on TS_{mixed} (Figure 5; Table S7). Precipitation had an indirect weak influence (0.06 = 0.25×0.24) on TS_{mixed} through its positive effect (0.25) on Asyn_{mixed}. Asyn_{mono} indirectly explained TS_{mixed} by the effect on Asyn_{mixed} and by AE (Figure 5, Table S7). It is noteworthy that Asyn_{mixed} increased TS_{mixed} beyond the AE. This reflects the effect of species interactions, which may modify the species fluctuations in mixed stands in comparison to monospecific stands, emerging in more stable forest stands. However, the AE effect was greater (0.50) than the direct effect of Asyn_{mixed} (0.24).

4 | DISCUSSION

Based on observational data of three relevant mixtures with Scots pine and another tree species across Europe, we demonstrate that adding one species to monocultures yields important benefits in terms of the level and stability of community productivity. We further reveal the negative effect of temperature on TS and the relative importance of different factors acting on the stability gain.

The significant mean OY and greater stability in mixtures confirm results from previous overarching analysis that include two-species forest mixtures (Jactel et al., 2018; Jucker et al., 2014; Pretzsch &

Forrester, 2017), as well as a previous analysis on beech-pine transect (del Río et al., 2017). It highlights general complementarity and buffering effects in mixtures in terms of stand growth. However, the magnitude of mixtures' benefits can vary with species composition (Figure 3), which suggests the importance of species traits on diversity effects (Baeten et al., 2019; Craven et al., 2018; Schnabel et al., 2021) and the need to assess specific species compositions.

Previous results from experimental studies point to a high relevance of climate conditions for TS (Craven et al., 2018; Schnabel et al., 2021), but their results cannot be easily generalized to other sites. Our observational approach allowed us to address for the first time the effect of climate on TS for specific forest mixtures along their main distribution range. We identify the destabilizing effect of temperature on stand productivity for all the studied forest types, as found for other plant communities (Ma et al., 2017; Valencia et al., 2020). Greater temperatures may be linked to sites where the species show greater climate sensitivity, which might increase growth variability. Nonetheless, the large variability observed (Figure 4a) points to the need for a deeper analysis considering monthly climate variables and local growing seasons to clarify the reasons for the observed temperature effect. Although the temperature destabilizing effect was common for monocultures and mixtures, the positive effect of mixing species on TS may counterbalance the negative effect of temperature. The greater TS in mixed stands was, on average, equivalent to the TS of corresponding monocultures under ~2°C lower temperature (Figure S6), although uncertainty is large.

In accordance with other studies (Ouyang et al., 2021; Valencia et al., 2020), TS was also modulated by annual precipitation, but we found distinct effects depending on species identities in monospecific and mixed stands (Figure 4) (Jourdan et al., 2021). We did not find any climate influence on OY, as found in previous analyses of beech-pine and spruce-pine transects for a shorter period (Pretzsch et al., 2015; Ruiz-Peinado et al., 2021), but against those of the oak-pine transect (Pretzsch et al., 2020). Nevertheless, precipitation may have an indirect positive influence on OY, as found by Jactel et al. (2018), through its effect on Asynmixed (Table S6).

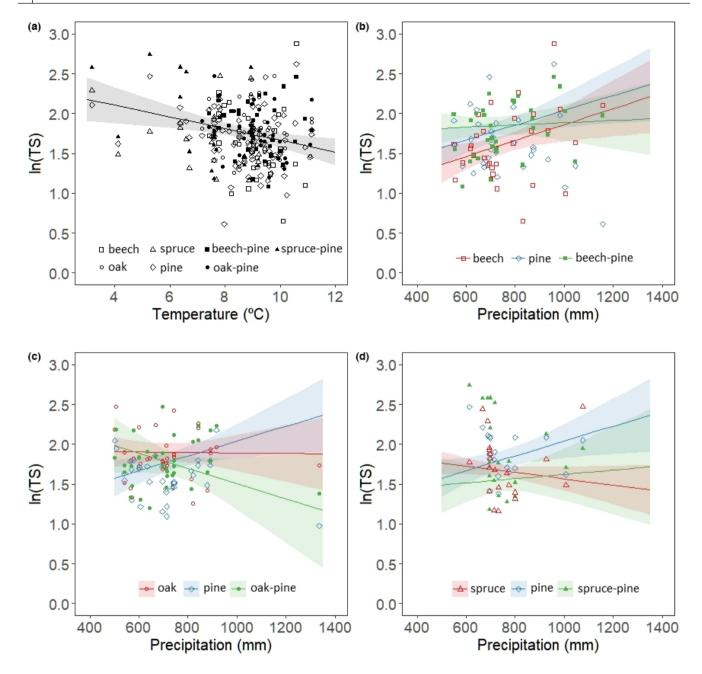


FIGURE 4 Climate effects on temporal stability of stand growth (in logarithm, ln(TS)), according to the model 'equation 8' presented in Table S5b (marginal effects): general effect of mean annual temperature (a); effect of annual precipitation on monospecific and mixed stands of beech-pine (b), oak-pine (c) and spruce-pine (d) transects. Shaded areas represent 95% confidence intervals (fixed effects).

Asynchrony in species productivities is often reported as the main driver of the greater TS with increasing species diversity (Blüthgen et al., 2016; Schnabel et al., 2021; Yuan et al., 2019). By exploring Asyn_{mixed} and Asyn_{mono}, we demonstrated the relevant effect of asynchrony through two complementary mechanisms (Figure 5), that is, the difference between intrinsic species-specific fluctuations (responses to climatic variations and intrinsic rhythms) and species interactions, which results in the stabilizing effect of mixing species as predicted by the insurance hypothesis (Yachi & Loreau, 1999). Accordingly, our results reveal the substantial influence of AE on TS (Jourdan et al., 2021), which suggests the

potential stabilizing effect by mixing any tree species (van der Plas, 2019), even when mixed by patches (i.e. spatial stability, (Loreau et al., 2021)). Asyn_{mixed} also had a positive effect on OY, which indicates the presence of temporal niche complementarity and points asynchrony in species growth as a key driver of forest ecosystem functioning (van der Plas, 2019). The lack of influence of OY on TS reveals that TS increased by the variance buffering effect (Schnabel et al., 2021) and that OY and TS were independent effects (Cardinale et al., 2013; Jing et al., 2022). However, caution is needed for causal interpretation of our SEM results given the observational, not experimental, approach.

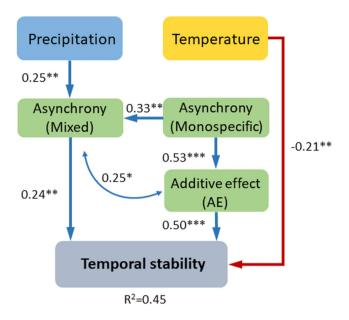


FIGURE 5 Structural equation model illustrating the direct and indirect drivers of the temporal stability of stand growth in mixed-species forests (n = 87). Arrows indicate significant pathways with the adjacent number indicating the standardized path coefficients, and *p < 0.05, **p < 0.01, ***p < 0.001; blue and red colours indicate positive and negative effects, respectively; the double arrow reflects covariance terms. R^2 indicates the proportion of variance explained (see Table S7).

We found that on average, in two-species stands, growth was 6% higher than expected and that temporal stability was 12% higher than in monospecific stands. Although the level and stability of productivity may increase with the number of species (Liang et al., 2016; Schnabel et al., 2021; Vilà et al., 2013), we demonstrate that adding one additional species to monocultures has already a strong effect. Monocultures of conifers, such as pine and spruce stands, are efficient systems for timber supply because of their high growth rates and simplified management. However, admixing just one species in these stands could stabilize the provision of wood and other ecosystem services linked with the level and stability of growth, such as nutrient and water cycling, carbon sequestration and storage or protective functions (Knoke et al., 2008), beyond the reduction and distribution of risks under higher climate uncertainty (Jactel et al., 2017). These findings underline that promoting two-species mixtures can be a realistic and effective nature-based climate solution, supporting the sustainability of forest productivity and contributing further to climate change mitigation (Mori et al., 2021).

AUTHOR CONTRIBUTIONS

Miren del Río, Hans Pretzsch and Andrés Bravo-Oviedo conceived the ideas and designed methodology; Hans Pretzsch, Ricardo Ruiz-Peinado, Magnus Löf, Jorge Aldea, Mathias Steckel and Michael Heym compiled and elaborated the data; Miren del Río, Ricardo Ruiz-Peinado and Charlotte Poeydebat performed the analyses; Miren del Río led the writing with inputs from Hans Pretzsch, Ricardo Ruiz-Peinado, Hervé Jactel, Luís Coll, Magnus Löf, Sonia Condés, Andrés Bravo-Oviedo; Miren del Río, Hans Pretzsch, Ricardo Ruiz-Peinado, Lluís Coll, Magnus Löf, Jorge Aldea, Christian Ammer, Admir Avdagić, Ignacio Barbeito, Kamil Bielak, Felipe Bravo, Gediminas Brazaitis, Jakub Cerný, Catherine Collet, Lars Drössler, Marek Fabrika, Michael Heym, Stig-Olof Holm, Gro Hylen, Aris Jansons, Viktor Kurylyak, Fabio Lombardi, Bratislav Matović, Marek Metslaid, Renzo Motta, Thomas Nord-Larsen, Arne Nothdurft, Jan den Ouden, Maciej Pach, Marta Pardos, Quentin Ponette, Tomas Pérot, Ditlev Otto Juel Reventlow, Roman Sitko, Vit Sramek, Mathias Steckel, Miroslav Svoboda, Kris Verheyen, Sonja Vospernik, Barbara Wolff, Tzvetan Zlatanov contributed data. All authors contributed critically to the drafts and gave final approval for publication.

ACKNOWLEDGEMENTS

This study was supported by the projects REFORM (ERA-Net SUMFOREST, PCIN2017-026/-027, MICIN, Spain), CARE4C (Marie Skłodowska-Curie No 778322, HORIZON2020) and CLU-2019-01 - iuFOR-UVa and VA183P20-SMART. J.C. was supported by the National Agency of Agricultural Research (Project No. QK21020307); K.B. by the Polish Government MNISW 2018-2021 Matching Fund No. 117/H2020/2018; M.M. by Estonian Research Council grant (PRG1586), and EMÜ Projects P180024MIME, P200029MIME; R.S. by the Slovak Research and Development Agency, project No. APVV-18-0390.

CONFLICTS OF INTERESTS

The authors declare no conflicts of interests.

DATA AVAILABILITY STATEMENT

Data available via the Dryad Digital Repository https://doi. org/10.5061/dryad.0rxwdbs3r (del Río et al., 2022).

ORCID

Miren del Río (D) https://orcid.org/0000-0001-7496-3713 Hans Pretzsch 🕑 https://orcid.org/0000-0002-4958-1868 Ricardo Ruiz-Peinado D https://orcid.org/0000-0003-0126-1651 Hervé Jactel D https://orcid.org/0000-0002-8106-5310 Lluís Coll D https://orcid.org/0000-0002-8035-5949 Jorge Aldea (D) https://orcid.org/0000-0003-2568-5192 Felipe Bravo (D) https://orcid.org/0000-0001-7348-6695 Gediminas Brazaitis D https://orcid.org/0000-0003-0234-9292 Jakub Cerný 🕩 https://orcid.org/0000-0002-9954-1506 Sonia Condés D https://orcid.org/0000-0002-4438-8305 Fabio Lombardi 🕩 https://orcid.org/0000-0003-3517-5890 Marek Metslaid b https://orcid.org/0000-0003-3384-2717 Renzo Motta D https://orcid.org/0000-0002-1631-3840 Thomas Nord-Larsen b https://orcid.org/0000-0002-5341-6435 Arne Nothdurft D https://orcid.org/0000-0002-7065-7601 Maciej Pach D https://orcid.org/0000-0002-9833-867X Marta Pardos https://orcid.org/0000-0002-5567-5406 Quentin Ponette D https://orcid.org/0000-0002-2726-7392 Tomas Pérot ¹⁰ https://orcid.org/0000-0002-0806-6819 Vit Sramek D https://orcid.org/0000-0002-0655-2872

Mathias Steckel https://orcid.org/0000-0002-1940-5441 Kris Verheyen https://orcid.org/0000-0002-2067-9108 Sonja Vospernik https://orcid.org/0000-0002-4201-6444 Tzvetan Zlatanov https://orcid.org/0000-0003-4205-3429 Andrés Bravo-Oviedo https://orcid.org/0000-0001-7036-7041

REFERENCES

- Allan, E., Weisser, W., Weigelt, A., Roscher, C., Fischer, M., & Hillebrand, H. (2011). More diverse plant communities have higher functioning over time due to turnover in complementary dominant species. Proceedings of the National Academy of Sciences of the United States of America, 108, 17034–17039. https://doi.org/10.1073/ pnas.1104015108
- Ammer, C. (2019). Diversity and forest productivity in a changing climate. New Phytologist, 221, 50–66. https://doi.org/10.1111/nph.15263
- Anderegg, W. R., Schwalm, C., Biondi, F., Camarero, J. J., Koch, G., Litvak, M., Ogle, K., Shaw, J. D., Shevliakova, E., & Williams, A. (2015). Pervasive drought legacies in forest ecosystems and their implications for carbon cycle models. *Science*, 349, 528–532. https://doi. org/10.1126/science.aab1833
- Baeten, L., Bruelheide, H., van der Plas, F., Kambach, S., Ratcliffe, S., Jucker, T., Allan, E., Ampoorter, E., Barbaro, L., Bastias, C. C., Bauhus, J., Benavides, R., Bonal, D., Bouriaud, O., Bussotti, F., Carnol, M., Castagneyrol, B., Charbonnier, Y., Chećko, E., ... Scherer-Lorenzen, M. (2019). Identifying the tree species compositions that maximize ecosystem functioning in European forests. *Journal of Applied Ecology*, 56, 733–744. https://doi.org/10.1111/1365-2664.13308
- Blüthgen, N., Simons, N. K., Jung, K., Prati, D., Renner, S. C., Boch, S., Fischer, M., Hölzel, N., Klaus, V. H., & Kleinebecker, T. (2016). Land use imperils plant and animal community stability through changes in asynchrony rather than diversity. *Nature Communications*, 7, 1–7. https://doi.org/10.1038/ncomms10697
- Cardinale, B., Gross, K., Fritschie, K., Flombaum, P., Fox, J., Rixen, C., van Ruijven, J., Reich, P., Scherer-Lorenzen, M., & Wilsey, B. (2013). Biodiversity simultaneously enhances the production and stability of community biomass, but the effects are independent. *Ecology*, 94, 1697–1707. https://doi.org/10.1890/12-1334.1
- Choat, B., Jansen, S., Brodribb, T. J., Cochard, H., Delzon, S., Bhaskar, R., Bucci, S. J., Feild, T. S., Gleason, S. M., & Hacke, U. G. (2012). Global convergence in the vulnerability of forests to drought. *Nature*, 491, 752–755. https://doi.org/10.1038/nature11688
- Craven, D., Eisenhauer, N., Pearse, W. D., Hautier, Y., Isbell, F., Roscher, C., Bahn, M., Beierkuhnlein, C., Bönisch, G., Buchmann, N., Byun, C., Catford, J. A., Cerabolini, B. E. L., Cornelissen, J. H. C., Craine, J. M., De Luca, E., Ebeling, A., Griffin, J. N., Hector, A., ... Manning, P. (2018). Multiple facets of biodiversity drive the diversity-stability relationship. *Nature Ecology & Evolution*, *2*, 1579–1587. https://doi.org/10.1038/s41559-018-0647-7
- del Río, M., Pretzsch, H., Ruíz-Peinado, R., Ampoorter, E., Annighöfer, P., Barbeito, I., Bielak, K., Brazaitis, G., Coll, L., Drössler, L., Fabrika, M., Forrester, D. I., Heym, M., Hurt, V., Kurylyak, V., Löf, M., Lombardi, F., Madrickiene, E., Matović, B., ... Bravo-Oviedo, A. (2017). Species interactions increase the temporal stability of community productivity in Pinus sylvestris-Fagus sylvatica mixtures across Europe. Journal of Ecology, 105, 1032–1043. https://doi. org/10.1111/1365-2745.12727
- del Río, M., Pretzsch, H., Ruiz-Peinado, R., Jactel, H., Coll, L., Löf, M., Aldea, J., Ammer, C., Avdagić, A., Barbeito, I., Bielak, K., Bravo, F., Brazaitis, G., Cerný, J., Collet, C., Condés, S., Drössler, L., Fabrika, M., Heym, M., ... Bravo-Oviedo, A. (2022). Data from: Emerging stability of forest productivity by mixing two species buffers temperature destabilizing effect [Dataset]. Dryad Digital Repository. https:// doi.org/10.5061/dryad.0rxwdbs3r

- Dolezal, J., Fibich, P., Altman, J., Leps, J., Uemura, S., Takahashi, K., & Hara, T. (2020). Determinants of ecosystem stability in a diverse temperate forest. *Oikos*, 129, 1692–1703. https://doi.org/10.1111/ oik.07379
- Forrester, D. I., & Pretzsch, H. (2015). Tamm review: On the strength of evidence when comparing ecosystem functions of mixtures with monocultures. *Forest Ecology and Management*, 356, 41–53. https:// doi.org/10.1016/j.foreco.2015.08.016
- Freudenschuss, A., Korhonen, K., & Stahl, G. (2020). Criterion 1: Maintenance and Appropriate Enhancement of Forest Resources and their Contribution to Global Carbon Cycles. Indicator 1.1. In FOREST EUROPE, 2020: State of Europe's Forests 2020.
- Garcia-Palacios, P., Gross, N., Gaitan, J., & Maestre, F. T. (2018). Climate mediates the biodiversity-ecosystem stability relationship globally. *Proceedings of the National Academy of Sciences of the United States* of America, 115, 8400–8405. https://doi.org/10.1073/pnas.18004 25115
- Gross, K., Cardinale, B. J., Fox, J. W., Gonzalez, A., Loreau, M., Polley, H. W., Reich, P. B., & van Ruijven, J. (2014). Species richness and the temporal stability of biomass production: A new analysis of recent biodiversity experiments. *The American Naturalist*, 183, 1–12. https://doi.org/10.1086/673915
- Hallett, L. M., Hsu, J. S., Cleland, E. E., Collins, S. L., Dickson, T. L., Farrer, E. C., Gherardi, L. A., Gross, K. L., Hobbs, R. J., & Turnbull, L. (2014). Biotic mechanisms of community stability shift along a precipitation gradient. *Ecology*, *95*, 1693–1700. https://doi. org/10.1890/13-0895.1
- Hector, A., Hautier, Y., Saner, P., Wacker, L., Bagchi, R., Joshi, J., Scherer-Lorenzen, M., Spehn, E. M., Bazeley-White, E., & Weilenmann, M. (2010). General stabilizing effects of plant diversity on grassland productivity through population asynchrony and overyielding. *Ecology*, *91*, 2213–2220. https://doi.org/10.1890/09-1162.1
- Huang, K., & Xia, J. (2019). High ecosystem stability of evergreen broadleaf forests under severe droughts. *Global Change Biology*, 25, 3494–3503. https://doi.org/10.1111/gcb.14748
- Huang, Y., Chen, Y., Castro-Izaguirre, N., Baruffol, M., Brezzi, M., Lang, A., Li, Y., Härdtle, W., Von Oheimb, G., & Yang, X. (2018). Impacts of species richness on productivity in a large-scale subtropical forest experiment. *Science*, *362*, 80–83. https://doi.org/10.1126/scien ce.aat6405
- Jactel, H., Bauhus, J., Boberg, J., Bonal, D., Castagneyrol, B., Gardiner, B., Gonzalez-Olabarria, J. R., Koricheva, J., Meurisse, N., & Brockerhoff, E. G. (2017). Tree diversity drives forest stand resistance to natural disturbances. *Current Forestry Reports*, 3, 223–243. https://doi. org/10.1007/s40725-017-0064-1
- Jactel, H., Gritti, E., Drössler, L., Forrester, D., Mason, W., Morin, X., Pretzsch, H., & Castagneyrol, B. (2018). Positive biodiversityproductivity relationships in forests: Climate matters. *Biology Letters*, 14, 20170747. https://doi.org/10.1098/rsbl.2017.0747
- Jing, X., Muys, B., Baeten, L., Bruelheide, H., De Wandeler, H., Desie, E., Hättenschwiler, S., Jactel, H., Jaroszewicz, B., Jucker, T., Kardol, P., Pollastrini, M., Ratcliffe, S., Scherer-Lorenzen, M., Selvi, F., Vancampenhout, K., van der Plas, F., Verheyen, K., Vesterdal, L., ... Van Meerbeek, K. (2022). Climatic conditions, not above- and belowground resource availability and uptake capacity, mediate tree diversity effects on productivity and stability. *Science of the Total Environment*, 812, 152560. https://doi.org/10.1016/j.scito tenv.2021.152560
- Jourdan, M., Piedallu, C., Baudry, J., Defossez, E., & Morin, X. (2021). Tree diversity and the temporal stability of mountain forest productivity: Testing the effect of species composition, through asynchrony and overyielding. *European Journal of Forest Research*, 140, 273– 286. https://doi.org/10.1007/s10342-020-01329-w
- Jucker, T., Bouriaud, O., Avacaritei, D., & Coomes, D. A. (2014). Stabilizing effects of diversity on aboveground wood production in forest

ecosystems: Linking patterns and processes. *Ecology Letters*, 17, 1560–1569. https://doi.org/10.1111/ele.12382

- Knoke, T., Ammer, C., Stimm, B., & Mosandl, R. (2008). Admixing broadleaved to coniferous tree species: A review on yield, ecological stability and economics. *European Journal of Forest Research*, 127, 89–101. https://doi.org/10.1007/s10342-007-0186-2
- Liang, J., Crowther, T. W., Picard, N., Wiser, S., Zhou, M., Alberti, G., Schulze, E.-D., McGuire, A. D., Bozzato, F., Pretzsch, H., de Miguel, S., Paquette, A., Hérault, B., Scherer-Lorenzen, M., Barret, C. B., Glick, H. B., Hengeveld, G. M., Nabuurs, G. J., Pfautsch, S., ... Reich, P. B. (2016). Positive biodiversity-productivity relationship predominant in global forests. *Science*, *354*, aaf8957. https://doi. org/10.1126/science.aaf8957
- Loreau, M., Barbier, M., Filotas, E., Gravel, D., Isbell, F., Miller, S. J., Montoya, J. M., Wang, S., Aussenac, R., Germain, R., Thompson, P. L., Gonzalez, A., & Dee, L. E. (2021). Biodiversity as insurance: From concept to measurement and application. *Biological Reviews*, 96, 2333–2354. https://doi.org/10.1111/brv.12756
- Loreau, M., & de Mazancourt, C. (2008). Species synchrony and its drivers: Neutral and nonneutral community dynamics in fluctuating environments. *The American Naturalist*, 172, E48–E66. https://doi. org/10.1086/589746
- Loreau, M., & De Mazancourt, C. (2013). Biodiversity and ecosystem stability: a synthesis of underlying mechanisms. *Ecology Letters*, 16, 106–115. https://doi.org/10.1111/ele.12073
- Ma, Z., Liu, H., Mi, Z., Zhang, Z., Wang, Y., Xu, W., Jiang, L., & He, J.-S. (2017). Climate warming reduces the temporal stability of plant community biomass production. *Nature Communications*, 8, 1–7. https://doi.org/10.1038/ncomms15378
- Martonne, E. (1926). Une nouvelle fonction climatologique: L'Indice d'Aridite (A new climatological function: The aridity index). La Météorologie, 2, 449-458.
- McCann, K. S. (2000). The diversity-stability debate. *Nature*, 405, 228–233. https://doi.org/10.1038/35012234
- Mori, A. S., Dee, L. E., Gonzalez, A., Ohashi, H., Cowles, J., Wright, A. J., Loreau, M., Hautier, Y., Newbold, T., Reich, P. B., Matsui, T., Okada, K., Seidl, R., & Isbell, F. (2021). Biodiversity-productivity relationships are key to nature-based climate solutions. *Nature Climate Change*, 11, 543–550. https://doi.org/10.1038/s41558-021-01062 -1
- Morin, X., Fahse, L., de Mazancourt, C., Scherer-Lorenzen, M., & Bugmann, H. (2014). Temporal stability in forest productivity increases with tree diversity due to asynchrony in species dynamics. *Ecology Letters*, 17, 1526–1535. https://doi.org/10.1111/ ele.12357
- Ouyang, S., Xiang, W., Gou, M., Chen, L., Lei, P., Xiao, W., Deng, X., Zeng, L., Li, J., & Zhang, T. (2021). Stability in subtropical forests: The role of tree species diversity, stand structure, environmental and socioeconomic conditions. *Global Ecology and Biogeography*, 30, 500– 513. https://doi.org/10.1111/geb.13235
- Pinheiro, J., Bates, D., DebRoy, S. & Sarkar, D. (2021) R Core team (2021). NIme: Linear and nonlinear mixed effects models. R package version 3.1–152.
- Pretzsch, H., Biber, P., Schutze, G., Uhl, E., & Rotzer, T. (2014). Forest stand growth dynamics in Central Europe have accelerated since 1870. Nature Communications, 5, 4967. https://doi.org/10.1038/ ncomms5967
- Pretzsch, H., del Rio, M., Ammer, C., Avdagic, A., Barbeito, I., Bielak, K., Brazaitis, G., Coll, L., Dirnberger, G., Drossler, L., Fabrika, M., Forrester, D., Godvod, K., Heym, M., Hurt, V., Kurylyak, V., Lof, M., Lombardi, F., Matovic, B., ... Bravo-Oviedo, A. (2015). Growth and yield of mixed versus pure stands of scots pine (*Pinus sylvestris* L.) and European beech (*Fagus sylvatica* L.) analysed along a productivity gradient through Europe. *European Journal of Forest Research*, 134, 927-947. https://doi.org/10.1007/s10342-015-0900-4

- Pretzsch, H., & Forrester, D. I. (2017). Stand dynamics of mixed-species stands compared with monocultures. In H. Pretzsch, D. I. Forrester, & J. Bauhus (Eds.), *Mixed-species forests* (pp. 117–209). Springer. https://doi.org/10.1007/978-3-662-54553-9_4
- Pretzsch, H., Steckel, M., Heym, M., Biber, P., Ammer, C., Ehbrecht, M., Bielak, K., Bravo, F., Ordonez, C., Collet, C., Vast, F., Drossler, L., Brazaitis, G., Godvod, K., Jansons, A., de-Dios-García, J., Lof, M., Aldea, J., Korboulewsky, N., Reventlow, D.O.J. ... del Río, M. (2020) Stand growth and structure of mixed-species and monospecific stands of scots pine (*Pinus sylvestris* L.) and oak (*Q. robur* L., *Quercus petraea* [Matt.] Liebl.) analysed along a productivity gradient through Europe. European Journal of Forest Research, 139, 349–367, https://doi.org/10.1007/s10342-019-01233-y
- Rosseel, Y. (2012). Lavaan: An R package for structural equation modeling. *Journal of Statistical Software*, 48, 1–36. https://doi. org/10.18637/jss.v048.i02
- Ruiz-Peinado, R., Pretzsch, H., Löf, M., Heym, M., Bielak, K., Aldea, J., Barbeito, I., Brazaitis, G., Drössler, L., Godvod, K., Granhus, A., Holm, S. O., Jansons, A., Makrickiene, E., Metslaid, M., Metslaid, S., Nothdurf, A., Reventlow, D. O. J., Sitko, R., ... del Río, M. (2021). Mixing effects on scots pine (*Pinus sylvestris* L.) and Norway spruce (*Picea abies* [L.] karst.) productivity along a climatic gradient across Europe. Forest Ecology and Management, 482, 118834. https://doi. org/10.1016/j.foreco.2020.118834
- Schnabel, F., Liu, X., Kunz, M., Barry, K. E., Bongers, F. J., Bruelheide, H., Fichtner, A., Härdtle, W., Li, S., Pfaff, C.-T., Schmid, B., Schwarz, J. A., Tang, Z., Yang, B., Bauhus, J., Oheimb, G.v., Ma, K., & Wirth, C. (2021). Species richness stabilizes productivity via asynchrony and drought-tolerance diversity in a large-scale tree biodiversity experiment. *Science Advances*, 7, eabk1643. https://doi.org/10.1126/ sciadv.abk1643
- Schnabel, F., Schwarz, J. A., Dănescu, A., Fichtner, A., Nock, C. A., Bauhus, J., & Potvin, C. (2019). Drivers of productivity and its temporal stability in a tropical tree diversity experiment. *Global Change Biology*, 25, 4257–4272. https://doi.org/10.1111/gcb.14792
- Shipley, B. (2016). Cause and correlation in biology: A User's guide to path analysis, structural equations and causal inference with R (2nd ed.). Cambridge University Press.
- Tilman, D., Lehman, C. L., & Bristow, C. E. (1998). Diversity-stability relationships: Statistical inevitability or ecological consequence? *The American Naturalist*, 151, 277–282. https://doi.org/10.1086/286118
- Tilman, D., Lehman, C. L., & Thomson, K. T. (1997). Plant diversity and ecosystem productivity: Theoretical considerations. *Proceedings of the National Academy of Sciences of the United States of America*, 94, 1857–1861. https://doi.org/10.1073/pnas.94.5.1857
- Valencia, E., de Bello, F., Galland, T., Adler, P. B., Leps, J., E-Vojtko, A., van Klink, R., Carmona, C. P., Danihelka, J., Dengler, J., Eldridge, D. J., Estiarte, M., Garcia-Gonzalez, R., Garnier, E., Gomez-Garcia, D., Harrison, S. P., Herben, T., Ibanez, R., Jentsch, A., ... Götzenberger, L. (2020). Synchrony matters more than species richness in plant community stability at a global scale. *Proceedings of the National Academy of Sciences of the United States of America*, 117, 24345–24351. https://doi.org/10.1073/pnas.1920405117
- Van Brusselen, J., Lier, M., & Schuck, A. (2020). Criterion 4: Maintenance, Conservation and Appropriate Enhancement of Biological Diversity in Forest Ecosystems (Indicator 4.1). In FOREST EUROPE, 2020: State of Europe's Forests 2020.
- van der Plas, F. (2019). Biodiversity and ecosystem functioning in naturally assembled communities. *Biological Reviews*, 94, 1220–1245. https://doi.org/10.1111/brv.12499
- Vilà, M., Carrillo-Gavilán, A., Vayreda, J., Bugmann, H., Fridman, J., Grodzki, W., Haase, J., Kunstler, G., Schelhaas, M., & Trasobares, A. (2013). Disentangling biodiversity and climatic determinants of wood production. *PLoS One*, *8*, e53530. https://doi.org/10.1371/ journal.pone.0053530

del RÍO et al.

- Yachi, S., & Loreau, M. (1999). Biodiversity and ecosystem productivity in a fluctuating environment: The insurance hypothesis. Proceedings of the National Academy of Sciences of the United States of America, 96, 1463–1468. https://doi.org/10.1073/pnas.96.4.1463
- Yuan, Z., Ali, A., Wang, S., Wang, X., Lin, F., Wang, Y., Fang, S., Hao, Z., Loreau, M., & Jiang, L. (2019). Temporal stability of aboveground biomass is governed by species asynchrony in temperate forests. *Ecological Indicators*, 107, 105661. https://doi.org/10.1016/j.ecoli nd.2019.105661

SUPPORTING INFORMATION

Additional supporting information can be found online in the Supporting Information section at the end of this article.

How to cite this article: del Río, M., Pretzsch, H., Ruiz-Peinado, R., Jactel, H., Coll, L., Löf, M., Aldea, J., Ammer, C., Avdagić, A., Barbeito, I., Bielak, K., Bravo, F., Brazaitis, G., Cerný, J., Collet, C., Condés, S., Drössler, L., Fabrika, M., Heym, M. ... Bravo-Oviedo, A. (2022). Emerging stability of forest productivity by mixing two species buffers temperature destabilizing effect. *Journal of Applied Ecology*, 00, 1–12. <u>https://doi.org/10.1111/1365-2664.14267</u>