REVIEW

The clinical significance of cognition-focused interventions for cognitively impaired older adults: a systematic review of randomized controlled trials

Alexander F. Kurz,¹ Stefan Leucht¹ and Nicola T. Lautenschlager^{2,3}

¹Department of Psychiatry and Psychotherapy, Klinikum rechts der Isar, Technische Universität München, Munich, Germany ²Academic Unit for Psychiatry of Old Age, St. Vincent's Health, Department of Psychiatry, The University of Melbourne, St. George's Hospital, Melbourne, Australia

³School of Psychiatry and Clinical Neurosciences and WA Centre for Health & Ageing, The University of Western Australia, Perth, Australia

ABSTRACT

Background: Cognitive stimulation, training or rehabilitation can achieve modest, skill-specific gains in cognitively healthy older adults. With regard to the limited efficacy of currently available anti-dementia drugs it is crucial to investigate whether such treatments also provide clinically meaningful benefits to cognitively impaired older individuals.

Methods: We conducted a systematic review of randomized controlled trials evaluating cognition-focused interventions in participants with mild cognitive impairment or dementia. Meta-analytic strategies were used to calculate effect sizes.

Results: Cognition-focused interventions confer small and inconsistent effects on trained cognitive skills which, according to some studies, translate into gains on general cognitive ability. Instruments measuring such effects such as the Mini-Mental State Examination (MMSE) or the Alzheimer's Disease Assessment Scale, cognitive part (ADAS-Cog) show standardized mean differences of 0.20 and 0.30, respectively, which are comparable with those of current antidementia drug treatments. However, convincing evidence of clinical significance was only obtained from single trials in terms of delay of cognitive decline, improvement in activities of daily living, or enhanced attainment of personally relevant goals.

Conclusions: The potential of cognition-focused interventions has probably been obscured by the methodological inconsistencies and limitations of the clinical studies conducted thus far. Further randomized controlled trials on the efficacy of these treatment modalities are required using optimized and consistent methods. Emphasis should be placed on tailoring interventions to individual needs and resources while maintaining a high level of standardization, on implementing newly acquired skills and strategies in the everyday context, on appropriate treatment duration, and on including person-centered outcomes.

Key words: Alzheimer's disease, dementia, mild cognitive impairment, cognitive stimulation, cognitive training, cognitive rehabilitation, systematic review

Introduction

The limited efficacy of currently available medications for dementia (Qaseem *et al.*, 2008) and the absence of pharmacological therapies for mild cognitive impairment (MCI) (Raschetti *et al.*, 2007) have heightened interest in non-pharmacological

Correspondence should be addressed to: Alexander F. Kurz, Department of Psychiatry and Psychotherapy, Klinikum rechts der Isar, Technische Universität München, Moehlstrasse 26, D-81675, Munich, Germany. Phone: +49-89-4140-4285; Fax: +49-89-4140-4923. Email: alexander.kurz@lrz.tum.de. Received 17 Sep 2010; revision requested 30 Nov 2010; revised version received 21 Apr 2011; accepted 4 May 2011. First published online 11 July 2011.

treatments which help older individuals cope with the functional and emotional consequences of intellectual decline. Within the variety of interventions that have been developed (Livingston *et al.*, 2005; Forbes *et al.*, 2008; Blankevoort *et al.*, 2010; Olazarán *et al.*, 2010) cognitionfocused approaches aim at restoring memory and other cognitive abilities or at compensating impairments in order to preserve functioning in the everyday context. In cognitively intact older adults such treatments can provide modest benefits in terms of trained skills which may last for several years (Wolinsky *et al.*, 2010) but

are inconsistently associated with an enhanced capability of performing day-to-day activities (Acevedo and Loewenstein, 2007). In older adults with MCI or dementia, cognition-focused interventions can also be associated with statistically significant improvement in trained skills. According to several systematic reviews and meta-analyses, however, these gains usually do not generalize to untrained tasks and have only a questionable impact on real life (Grandmaison and Simard, 2003; Sitzer et al., 2006; Institut für Qualität und Wirtschaftlichkeit im Gesundheitswesen, 2009; Buschert et al., 2010; Jean et al., 2010a; Olazarán et al., 2010). In the present review we seek to determine whether the effects of cognition-focused interventions are clinically significant. Specifically, we address the questions whether these treatments fulfill criteria for clinical importance as applied to drug trials, whether one type of cognitionfocused intervention is more efficacious than another, whether there is evidence for long-term effects, and whether cognition-focused treatments have a potential for augmenting pharmacological treatments,

Methods

Candidate studies were identified in two steps. First, information was collected from recent existing reviews and meta-analyses (Grandmaison and Simard, 2003; Sitzer et al., 2006; Institut für Qualität und Wirtschaftlichkeit im Gesundheitswesen, 2009; Buschert et al., 2010; Jean et al., 2010a; Olazarán et al., 2010). Second, a search of electronic databases (Medline, Science Citation Index Expanded) was conducted using the following search terms: randomized, controlled, dementia, Alzheimer, mild cognitive impairment, cognitive, memory, stimulation, training, rehabilitation, reality orientation. The deadline for study inclusion was December 2010. Study selection and appraisal of trials were performed independently by two authors (AFK and NTL); disagreement was resolved by consensus. Information was extracted using a standardized checklist.

To be included in the present review studies had to meet the following requirements: randomized controlled design; publication in a peer-reviewed journal; diagnosis of dementia or MCI (excluding vascular or frontotemporal dementia); intervention focusing on cognition (excluding validation, social contact, multisensory stimulation, occupational therapy and physical exercise); intervention dedicated primarily to patients (excluding programs targeting caregivers or mental health professionals); information provided on at least one of the following outcomes: cognition, activities of daily living (ADL), behavioral disturbance, global rating, rate of progression, quality of life, individual goal attainment, participant satisfaction, nursing home admission or carer burden; use of validated instruments for the assessment of outcomes; appropriate statistical analysis including withingroup or between-group comparisons.

The diagnostic category of MCI was used in accordance with the consensus definition which includes amnestic and non-amnestic subtypes (Winblad et al., 2004). For classifying interventions we adopted the typology of a recently updated Cochrane review (Clare et al., 2008). It distinguishes cognitive stimulation (CS), cognitive training (CT) and cognitive rehabilitation (CR). CS is characterized as activities aimed at general enhancement of cognitive and social functions. CT features guided practice on specific tasks, e.g. memory, attention, problem solving or ADL with the aim of maintaining or improving these specific abilities and possibly achieving generalization to untrained tasks. CR is defined as an individualized approach which focuses on the development of strategies with the aim of improving functioning in the everyday context (Wilson, 2002). Since many CR interventions include CT elements we combined these intervention types into one category. Control conditions were categorized into active modalities (including conversation, social support, education, occupational therapy, physiotherapy or relaxation techniques), passive modalities (including usual care, no treatment or wait list) and antidementia medication only. Control conditions were considered as matched with the intervention if treatment duration and therapist contact were similar.

To determine the clinical significance of treatment effects we applied criteria that have been proposed for clinical drug trials (Chin, 2008; Qaseem et al., 2008; Molnar et al., 2009). We assigned first-order evidence of clinical significance to treatment regimens which provided one of the following benefits as compared with the control condition at post-intervention assessment: delay of symptom progression as defined by improvement of cognitive ability of >2 units on the Mini-Mental State Examination (MMSE) or >4 units on the Alzheimer's Disease Assessment Scale, cognitive part (ADAS-Cog): statistically significant improvement on ADL or on attainment of personally relevant goals. Second-order evidence of clinical significance was attributed to interventions which were associated with statistically significant gains relative to the control condition at post-treatment assessment on behavioral and psychological symptoms of dementia

(BPSD), mood, quality of life or carer burden. As an additional criterion of clinical significance we calculated standardized mean treatment differences (SMD) for studies that provided sufficient data on commonly used cognitive outcome measures such as the MMSE (increase in score indicating improvement) or the ADAS-Cog (decrease of score indicating improvement) at endpoint. In studies using multiple control conditions, the comparison between the intervention and the active control condition was considered to be relevant. SMDs were calculated as Hedges' g and presented together with 95% confidence intervals (CI). Missing standard deviations at endpoint were replaced by the standard deviations at baseline. The SMDs of the individual studies were pooled using a random effects model (DerSimonian and Laird, 1986). Between-study heterogeneity was assessed using the I^2 statistics; I^2 values higher than 50% were interpreted as considerable heterogeneity. Funnel plots and Egger's tests were used to explore the possibility of publication bias. Since this test is based on symmetry it was only applied if at least ten trials were available. All meta-analytic calculations were conducted using Comprehensive Meta Analysis Version 2 (Borenstein et al., 2006).

Results

Description of eligible studies

A total of 108 studies were screened for eligibility: 61 were retrieved from previous reviews and metaanalyses, and 47 were identified by searching electronic databases. From this total, 75 studies were excluded for the following reasons: no randomization (N = 55), no diagnosis of dementia or mild cognitive impairment (N = 10), no cognition-focused intervention (N = 6), no relevant outcomes (N = 3), duplicate publication (N = 1). Of the remaining 33 studies, 20 refer to CS (Heiss et al., 1994; Bach et al., 1995; Quayhagen et al., 1995; 2000; Cott et al., 2002; Tappen et al., 2002; Spector et al., 2003; Chapman et al., 2004; Lai et al., 2004; Olazarán et al., 2004; Onder et al., 2005; Haight et al., 2006; Rozzini et al., 2006; Tárraga et al., 2006; Galante et al., 2007; Onor et al., 2007; Tadaka and Kanagawa, 2007; Wang, 2007; Gitlin et al., 2008; Niu et al., 2010) and 13 involve CT or CR (Zarit et al., 1982; Davis et al., 2001; Koltai et al., 2001; Rapp et al., 2002; Cahn-Weiner et al., 2003; Loewenstein et al., 2004; Bottino et al., 2005; Clare and Jones, 2008; Hawley et al., 2008; Barnes et al., 2009; Kinsella et al., 2009; Jean et al., 2010b; Tsolaki et al., 2011). Key features of the trials are summarized in Tables 1 and 2. Interventions of the CS type were typically evaluated in long-term or

day-care settings and rarely in memory clinics or research centers, involved subjects with dementia, had an average sample size of 70 participants (range 12–201), a mean duration of 15 weeks (range 4–56) and a medial number of 36 sessions (range 6–103). Interventions in individual and group format were almost equally frequent. In contrast, treatments of CT or CR modality were usually tested in memory clinics or research centers, often involved individuals with mild cognitive impairment, had a smaller sample size (mean 45 participants, range 13-76), a shorter duration (mean 8 weeks, range 3-24) and included fewer sessions (mean 15, range 5-60). The frequency of group and individual treatment formats was balanced. Interventions of the CS type emphasized various combinations of computer-based cognitive activities, reality orientation training, reminiscence, or memory and conversational exercises, whereas CT- and CR-type treatments focused on the acquisition of memory strategies and on the use of external memory aids. Most studies employed an active control condition which was matched to the intervention in terms of duration and contact frequency in 12 trials. The most frequently investigated outcomes were cognition (31 studies), mood (16 studies), ADL (15 studies) as well as behavioral and psychological symptoms (BPSD, 12 studies). Global rating, quality of life, attainment of individual goals and carer burden or distress were rarely assessed. Symptom progression, time to important clinical endpoints, participant satisfaction or rate of nursing home admissions were not investigated at all. In seven studies, long-term effects of the intervention were examined.

Efficacy of interventions

COGNITIVE STIMULATION

Significant improvements in cognitive ability relative to the control condition on any measure were observed in 11 out of 18 studies evaluating cognitive outomes (Bach et al., 1995; Quayhagen et al., 1995; 2000; Tappen et al., 2000; Spector et al., 2003; Onder et al., 2005; Haight et al., 2006; Rozzini et al., 2006; Tárraga et al., 2006; Wang, 2007; Niu et al., 2010). In the 12 trials which used the MMSE as a cognitive outcome, the overall SMD was 0.21 (95% CI 0.03–0.39: p = 0.024; Figure 1). There was some heterogenity among studies (I² 42%, heterogeneity test p value = 0.06) but no evidence of a relevant publication bias (Egger's test p = 0.92). In five studies the ADAS-Cog was used as a cognitive endpoint. The overall SMD was -0.30 (95% CI -0.48-0.13; p < 0.001; Figure 2) indicating a consistent positive effect on this measure. The impact of CS on ADL was evaluated

Table 1. S	Summary of studies evaluating cognitive stimulation
------------	---

		STUDY	POPULATION			ΡF	ROCE	DURE	S		OUTCOMES					
REFERENCE STUDY	N	SETTING	DIAGNOSIS	MMSE	INTERVENTION	F	D	S		CONTROL	COG	ADL	BEH	MD	QOL	СВ
(Heiss <i>et al.</i> , 1994)	70	МС	DEM	13–26	Computerized activities	G	24	48	A +	Social support		0	0	0	0	0
(Bach <i>et al</i> ., 1995)	44	LT	DEM	_	Memory and manual tasks, games	G	24	48	А	ОТ		0	0		0	0
(Quayhagen et al., 1995)	78	PH	DEM	_	Memory tasks, problem solving, conversation	Ι	12	12	A+	Watching TV		0		0	0	0
(Quayhagen et al., 2000)	103	PH	DEM	_	Memory tasks, problem solving, conversation	Ι	8	40	Α	Counseling or day care		0		0	0	0
(Cott <i>et al.</i> , 2002)	86	LT	DEM	<20	Conversation while walking	Ι	16	80	А	Conversation		0		0	0	
(Tappen <i>et al.</i> , 2002)	55	LT	DEM	<23	Conversation while walking	Ι	16	48	А	Conversation or walking		0	0	0	0	0
(Spector <i>et al.</i> , 2003)	201	DC	DEM	10–24	ROT, word games	G	7	14	Р	Usual activity			0			0
(Chapman <i>et al.</i> , 2004)	54	-	DEM	≥12	Conversation, REM, ChE-I	G	8	8	М	ChE-I				0		0
(Lai <i>et al.</i> , 2004)	101	LT	DEM	-	REM	Ι	6	6	A +	Social contact	0	0	0		0	0
(Olazarán et al., 2004)	84	DC	MCI, DEM	_	Cognitive, psychomotor and ADL exercises, ROT	G	56	103	А	Psychosocial support			0		0	0

Table T. Continued	Tabl	e	1.	Conti	nued
--------------------	------	---	----	-------	------

		STUDY	POPULATION			PR	OCE	DURE	S		OUTCOMES						
REFERENCE STUDY	N	SETTING	DIAGNOSIS	MMSE	INTERVENTION	F	D	S	(CONTROL	COG	ADL	BEH	MD	QOL	СВ	
(Onder <i>et al.</i> , 2005)	156	PH	DEM	14–27	ROT by carers, ChE-I	I	25	75	М	ChE-I				0	0		
(Haight <i>et al</i> ., 2006)	30	LT	DEM	-	REM	G	6	6	Р	Usual care					0	0	
(Tárraga <i>et al.</i> , 2006)	46	DC	DEM	18–24	Computerized cognitive tasks, day care, Ch-E-I	Ι	24	72	Α	Day care, ChE-I			0	0	0	0	
(Galante <i>et al.</i> , 2007)	12	-	MCI, DEM	19–26	Computerized activities	Ι	4	12	A +	Conversation					0	0	
(Onor <i>et al.</i> , 2007)	16	RC	DEM	-	ROT, REM, OT	G	16	48	Р	No treatment			0		0		
(Rozzini <i>et al.</i> , 2006)	59	-	MCI	≥24	Computerized activities, ChE-I	Ι	20	60	Μ	ChE-I					0	0	
(Tadaka and Kanagawa, 2007)	24	LT	DEM	_	REM, day care	G	8	8	Р	Day care		0	0	0	0	0	
(Wang, 2007)	102	LT	DEM	_	REM	G	8	8	Р	No treatment		0	0		0	0	
(Gitlin <i>et al.</i> , 2008)	30	PH	DEM	<24	Activity planning	Ι	16	8	Р	Wait list	0	0					
(Niu <i>et al.</i> , 2010)	10	LT	DEM	10–24	Verbal, visual and executive exercises, ROT	Ι	10	20	А	Conversation, education		0		0	0	0	

Study population: DC = day care center; DEM = dementia; LT = long-term care facility; MC = memory clinic; MCI = mild cognitive impairment; PH = private home; RC = research center

Procedures: A = active non-pharmacological control condition; A+ = active non-pharmacological control condition matched to intervention; ChE-I = cholinesterase inhibitor treatment; D = duration [weeks]; F = format; I = individual; G = group; M = medication; OT = occupational therapy; P = passive control condition; REM = reminiscence; ROT = reality orientation training; S = sessions

Outcomes: ADL = activities of daily living; BEH = behavioral disturbance; CB = carer burden; COG = cognition; MD = mood; QoL = quality of life **Symbols:** \Box tested; not significant; \blacksquare tested; significant; \bigcirc not tested

		STUDY	POPULATION PROCEDURES					OUTCOMES								
STUDY REFERENCE	N	SETTING	DIAGNOSIS	MMSE	INTERVENTION	F	D	S	CONTROI	. CONDITION	COG	ADL	вен	MD	QOL	СВ
(Zarit <i>et al.</i> , 1982)	35	_	DEM	-	Memory strategies	G	4	7	A	Problem solving		0		0	0	
(Davis et al., 2001)	37	RC	DEM	_	Memory strategies	Ι	5	5	A+	Conversation		0	0			Ο
(Koltai <i>et al.</i> , 2001)	24	RC	DEM	_	Memory strategies individual	Ι	5	6	A +	Memory strategies, group			0	0	0	0
(Rapp et al., 2002)	19	_	MCI	_	Memory strategies	G	6	6	Р	No treatment		Ο	Ο		Ο	Ο
(Cahn-Weiner et al., 2003)	34	MC	DEM	-	Memory strategies	G	6	6	A+	Education			0	0	0	0
(Loewenstein et al., 2004)	44	_	MCI / DEM	_	Memory and orientation strategies, practical exercises	Ι	12	24	A+	Computer games					0	0
(Bottino <i>et al.</i> , 2005)	13	RC	DEM	16–28	Memory strategies, external aids, ADL training	G	20	20	Р	Usual care			0		0	0
(Hawley <i>et al.</i> , 2008)	12	DC	DEM	14–24	Spaced retrieval	Ι	4	12	A+	Expanded retrieval		0	0	0	0	0
(Barnes <i>et al.</i> , 2009)	47	MC	MCI	-	Computerized cognitive training	Ι	6	30	A +	Computer games		0	0		0	0
(Jean <i>et al.</i> , 2010b)	22	-	MCI	_	Errorless learning	Ι	3	6	A +	Errorful learning		0	0	0	0	0
(Kinsella <i>et al.</i> , 2009)	52	MC	MCI	_	Memory strategies, external aids	G	5	5	Р	Wait list		0	0	0	0	0
(Clare <i>et al.</i> , 2010)	69	РН	DEM	≥18	Memory strategies, attainment of personal goals	Ι	8	8	A +	Relaxation			0			
(Tsolaki <i>et al</i> ., 2011)	176	MC	MCI	-	Training of attentional and executive tasks	G	24	60	Р	No treatment			0	0	0	0

Table 2. Summary of studies evaluating cognitive training and rehabilitation

Study population: DC = day care center; DEM = dementia; LT = long-term care facility; MC = memory clinic; MCI mild cognitive impairment; PH private home; RC = research center**Procedures:**A = active non-pharmacological control condition; A+ = active non-pharmacological control condition matched to intervention; ChE-I = cholinesterase inhibitor treatment; D = duration [weeks]; F = format; I = individual; G = group; M = medication; OT = occupational therapy; P = passive control condition; REM = reminiscence; ROT = reality orientation training; S = sessions

Outcomes: ADL = activities of daily living; BEH = behavioral disturbance; CB = carer burden; COG = cognition; MD = mood; QoL = quality of life

Symbols: □ tested; not significant; ■ tested; significant; O not tested

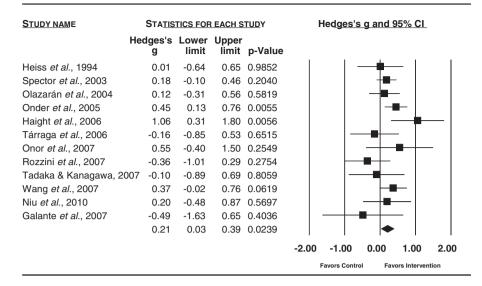


Figure 1. Effect sizes (SMD) in trials on cognitive stimulation using the MMSE as a cognitive outcome

STUDY NAME	ST <u>ATIS</u>	STICS FOR	EACH ST	UDY	Hedges's g and 95% Cl						
ŀ	ledges's g	Lower limit	Upper limit	p-Value							
Spector <i>et al</i> ., 2003	-0.21	-0.49	0.07	0.1360							
Chapman <i>et al.</i> , 2004	-0.14	-0.67	0.38	0.5896							
Olazarán <i>et al</i> ., 2004	-0.33	-0.76	0.11	0.1417							
Onder <i>et al</i> ., 2005	-0.50	-0.82	-0.18	0.0020							
Tárraga <i>et al</i> ., 2006	-0.15	-0.84	0.54	0.6664							
	-0.30	-0.48	-0.13	0.0005							
					-1.00 -0.50 0.00 0.50 1.00						
					Favors Intervention Favors Control						

Figure 2. Effect sizes (SMD) in trials on cognitive stimulation using the ADAS-Cog as a cognitive outcome

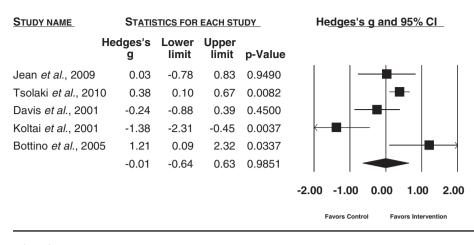
in nine trials but no statistically significant treatment differences were found. Effects of CS on BPSD, mood, patient quality of life and carer burden were identified in a minority of studies that considered the respective outcome. Since many interventions represented combinations of several strategies it was not possible to determine whether one variety of cognitive stimulation was more efficacious than another.

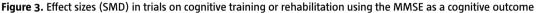
COGNITIVE TRAINING AND

REHABILITATION

Cognitive ability was used as an outcome in all 13 trials, and significant improvements relative to the control condition on any measure were observed in seven studies (Zarit *et al.*, 1982; Loewenstein *et al.*, 2004; Bottino *et al.*, 2005; Hawley *et al.*,

2008; Barnes et al., 2009; Kinsella et al., 2009; Tsolaki et al., 2011). In five trials using the MMSE as a cognitive outcome measure, the overall SMD was -0.01 (95% CI -0.64-0.63; p = 0.99; Figure 3), indicating no difference between treatment groups. Data from individual studies were highly heterogeneous ($I^2 = 78\%$). Exclusion of two outlier studies (Koltai et al., 2001; Bottino et al., 2005) did not change the overall result. Only one study employed the ADAS-Cog as a cognitive outcome. The SMD was -1.08 (95% CI -2.17-0.02, p = 0.054) indicating a marginally significant treatmentrelated difference (Figure 4). Significant effects of the intervention on ADL, on the achievement of personally relevant goals or caregiver burden were only found in single trials. No impact on BPSD, mood or patient quality of life was demonstrable in any study. There was no clear association between





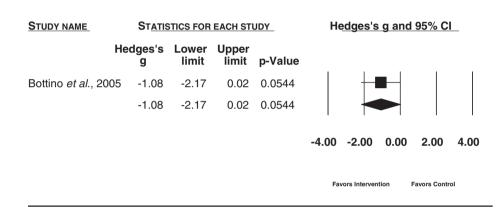


Figure 4. Effect size (SMD) in one trial on cognitive training or rehabilitation using the ADAS-Cog as a cognitive outcome

diagnostic category (MCI or dementia) and study outcome.

Clinical significance of treatment effects

COGNITIVE STIMULATION

First-order evidence of clinical significance was found in one trial (Haight et al., 2006) which evaluated a six-week life review intervention in group format on 30 patients with mild to moderate dementia in assisted living facilities. In that study the treatment difference on the MMSE was unusually large (7.34 units) and there was an additional significant advantage favoring treatment on the Columbia Scale for Depression in Dementia. Second-order evidence of clinical significance was identified in seven out of 20 studies (Bach et al., 1995; Spector et al., 2003; Rozzini et al., 2006; Onor et al., 2007; Gitlin et al., 2008; Wang et al., 2008; Niu et al., 2010). The most frequently reported benefits of potential clinical importance were related to mood and BPSD.

COGNITIVE TRAINING AND REHABILITATION

First-order evidence of clinical significance was identified in two studies. One trial evaluated a multicomponent group program in 176 memory clinic attenders with mild cognitive impairment in comparison to a wait-list control condition over 24 weeks (Tsolaki et al., 2011). The intervention was associated with a significant treatment difference on a scale assessing basic ADL. The second study was an eight-week trial of individual goal attainment combined with memory strategies and stress management in 69 patients with mild dementia in AD. The intervention was compared with active (relaxation) and passive (no treatment) control conditions. Despite brief duration the treatment was associated with statistically significant improvements of individual goal performance and satisfaction relative to both control modalities (Clare et al., 2010). There were also significant treatment differences regarding mood and carer quality of life.

Duration of effects

Long-term effects – defined as significant treatment differences being present six or more months after completion of the intervention – were observed in three out of seven trials. Persistence of effects beyond the immediate treatment period were demonstrated in cognitive ability and BPSD (Rozzini *et al.*, 2006), in memory performance (Clare and Jones, 2008) and in global rating (Chapman *et al.*, 2004)

Augmentation of pharmacological treatment

Four trials compared combination therapies with pharmacological monotherapy as a control condition. In subjects with MCI the combination of an individual 20-week computerized CS intervention in individual format and cholinesterase inhibitor (ChE-I) medication was superior to ChE-I treatment alone on two out of six neuropsychological tests, on depressive symptoms and on BPSD (Rozzini et al., 2006). In patients with dementia, a CS intervention in group format focusing on communication supplemented with ChE-I treatment had no significant advantage over medication alone, but this trial included only eight weekly treatment sessions (Chapman et al., 2004). An individual 24-week computerized CS program in combination with ChE-I provided a significant additional benefit on the MMSE (1.34 units) over medication alone (Tárraga et al., 2006). A fivemonth CR treatment in group format combined with ChE-I was associated with a significant improvement on the MMSE (2.26 units) and on a working memory test relative to ChE-I monotherapy (Bottino et al., 2005).

Discussion

Interventions of the CS type, which aim at general enhancement of cognitive function, appear to have a potential for providing a wide range of cognitive benefits as is evident from overall improvements on measures that are used to quantify the severity of intellectual impairment such as the MMSE or ADAS-Cog. The size of these effects in terms of standardized mean treatment difference is small. By comparison, however, the effects of cholinesterase inhibitors, which represent the current standard of antidementia drug treatment, are not larger at doses lower than the maximum dose (Rockwood, 2004). This is particularly remarkable since the average duration of CS interventions was only 15 weeks, suggesting that the observed treatment difference was probably not due to deterioration in the control group but was

driven by improvement in actively treated patients. Interventions of the CT/CR type, on the other hand, which attempt to train specific cognitive abilities or to impart compensatory strategies, are inconsistently associated with improvements on tests tapping trained skills. These treatment modalities do not appear to have an overall effect on measures of general cognitive ability. This suggests that gains on specific abilities usually do not generalize to other functions and that the acquisition of neurorehabilitation techniques per se may not improve cognition overall. The observation that the cognitive effects of the different types of intervention are not identical supports the view that they should be regarded as distinct though overlapping treatment modalities.

The major issue we addressed in the present work is whether the effects of cognition-focused interventions are clinically meaningful. Robust evidence of clinical significance was defined as delay of symptom progression and statistically significant treatment differences on ADL performance or attainment of individual goals. Effects of this magnitude were demonstrated in one out of 20 trials evaluating interventions of the CS type (Haight et al., 2006) and in two of ten trials examining treatments of the CT/CR modality (Clare et al., 2010; Tsolaki et al., 2011). Weaker evidence of clinical significance was attributed to significant improvements relative to the control condition at post-intervention assessment on BPSD, mood, patient quality of life or carer burden. Such benefits were observed in a minority of trials evaluating interventions of the CS type but were not found at all in studies examining treatments of the CT/CR modality.

Taken together, these findings suggest that, with very few exceptions, cognition-focused interventions have little demonstrable impact on the patients' ability to manage real-life challenges. As possible explanations, the nature of treatments and the design of trials may be taken into consideration. Repeated exercise of selected cognitive skills as typically practiced in CS is remote from the complex difficulties that patients encounter in everyday living and may therefore not translate into improved coping with these problems. The application of newly learned memory of problemsolving techniques as offered by CT and CR requires awareness of cognitive impairment and preservation of executive functioning including problem identification, planning, and self-control (Troyer et al., 2008). These abilities are particularly needed for performing complex activities of daily living, and have been shown to be impaired in patients with cognitive decline (Royall et al., 2007). The potential of interventions of the CT/CR type may also have been obscured by

the short duration of many trials. In older adults with cognitive impairment an average of 15 treatment sessions over a period of only eight weeks may be inappropriate to enable learning and implementation of compensatory strategies. Furthermore, the instruments used for assessing benefits in everyday life may have lacked sensitivity or may not have been optimally targeted to the areas of behavior showing change. Importantly, instruments assessing person-centered outcomes such as autonomy, mastery, and participation have not been used. Persistence of treatment effects beyond the immediate intervention period was demonstrated in few trials. There is some evidence that combinations of a cognition-focused intervention with pharmacological treatments are associated with significant cognitive benefits relative to drug therapy alone.

A striking feature of the 33 randomized controlled trials reviewed is heterogeneity of methods regarding sample size, duration of intervention, number of individual treatment sessions, intervention content, control condition, outcome domains and assessment instruments. This inconsistency does not allow firm conclusions as to whether one type or package of cognitive intervention or one format of treatment delivery is more efficacious than another. As other reviewers have pointed out, improvement and harmonization of methodology in this field of research is mandatory (Jean *et al.*, 2010a; Olazarán *et al.*, 2010).

In conclusion, we found little evidence that cognition-focused non-pharmacological interventions provide clinically meaningful benefits. Although the effects of these treatments on cognition do not appear to be worse than those of current antidementia drugs, patient-relevant outcomes have been rarely demonstrated. Further studies are needed on sufficiently large patient populations using rigorous and consistent methods regarding patient selection, randomization procedures, blinding of assessors, duration of treatment and selection of outcome domains as well as assessment instruments. To improve efficacy it may be useful to tailor interventions to individual needs and resources while maintaining a high level of standardization (De Vreese et al., 2001; Werheid and Thöne-Otto, 2006) to enhance the transfer of newly acquired strategies into everyday life, to include personcentered outcomes, to determine long-term effects and to observe health-economic implications.

Conflict of interest

Nicola T. Lautenschlager is Editor-in-Chief of International Psychogeriatrics. This paper therefore

underwent independent review under the supervision of the Deputy-Editor.

Description of authors' roles

A. Kurz and N. Lautenschlager developed the concept of the review, S. Leucht performed the meta-analytic calculations and prepared the figures. A. Kurz drafted the paper and N. Lautenschlager and S. Leucht undertook the revisions.

References

- Acevedo, A. and Loewenstein, D. A. (2007). Nonpharmacological cognitive interventions in aging and dementia. *Journal of Geriatric Psychiatry and Neurology*, 20, 239–249.
- Bach, D., Bach, M., Böhmer, F., Frühwald, T. and Grilc, B. (1995). Reactivating occupational therapy: a method to improve cognitive performance in geriatric patients. *Age and Ageing*, 24, 222–226.
- Barnes, D. E. et al. (2009). Computer-based cognitive training for mild cognitive impairment: results from a pilot randomized, controlled trial. *Alzheimer Disease and Associated Disorders*, 23, 205–210.
- Blankevoort, C. G., van Heuvelen, M. J., Boersma, F., Luning, H., de Jong, J. and Scherder, E. J. (2010).
 Review of the effects of physical activity on strength, balance, mobility and ADL performance in elderly subjects with dementia. *Dementia and Geriatric Cognitive Disorders*, 30, 392–402.
- Borenstein, M., Hedges, L., Higgins, J. and Rothstein,H. (2006). Comprehensive Meta-analysis Version 2.Englewood NJ: Biostat Inc.
- Bottino, C. M. C. *et al.* (2005). Cognitive rehabilitation combined with drug treatment in Alzheimer's disease patients: a pilot study. *Clinical Rehabilitation*, 19, 861–869.
- Buschert, V., Bokde, A. L. W. and Hampel, H. (2010). Cognitive intervention in Alzheimer disease. *Nature Reviews Neurology*, 6, 508–517.
- Cahn-Weiner, D. A., Malloy, P. F., Rebok, G. W. and Ott, B. R. (2003). Results of a randomized placebo-controlled study of memory training for mildly impaired Alzheimer's disease patients. *Applied Neuropsychology*, 10, 215–223.
- Chapman, S. B., Weiner, M. F., Rackley, A., Hynan, L. S. and Zientz, J. (2004). Effects of cognitivecommunication stimulation for Alzheimer's disease patients treated with donepezil. *Journal of Speech, Language and Hearing Research*, 47, 1149–1163.
- Chin, J. J. (2008). Alzheimer's disease: towards more patient-centred and meaningful clinical outcomes. *Annals of the Academy of Medicine Singapore*, 37, 535–537.
- **Clare, L. and Jones, R. S. P.** (2008). Errorless learning in the rehabilitation of memory impairment: a critical review. *Neuropsychology Review*, 18, 1–23.
- Clare, L., Woods, R. T., Moniz-Cook, E. D., Orrell, M. and Spector, A. (2008). Cognitive rehabilitation and cognitive training for early-stage Alzheimer's disease and vascular dementia. *Cochrane Database Systematic Review*, 4, CD003260.

Clare, L. *et al.* (2010). Goal-oriented cognitive rehabilitation for people with early-stage Alzheimer disease: a single-blind randomized controlled trial of clinical efficacy. *American Journal of Geriatric Psychiatry*, 18, 928–939.

Cott, C. A., Dawson, P., Sidani, S. and Wells, D. (2002). The effects of a walking/talking program on communication, ambulation, and functional status in residents with Alzheimer disease. *Alzheimer Disease and Associated Disorders*, 16, 81–87.

Davis, R. N., Massman, P. J. and Doody, R. S. (2001). Cognitive intervention in Alzheimer disease: a randomized placebo-controlled trial. *Alzheimer Disease and Associated Disorders*, 15, 1–9.

De Vreese, L. P., Neri, M., Floravanti, M., Belloi, L. and Zanetti, O. (2001). Memory rehabilitation in Alzheimer's disease: a review of progress. *Internationa Journal of Geriatric Psychiatry*, 16, 794–809.

DerSimonian, R. and Laird, N. (1986). Meta-analysis in clinical trials. *Controlled Clinical Trials*, 7, 177–188.

Forbes, D., Forbes, S., Morgan, D. G., Markle-Reid, M., Wood, J. and Culum, L. (2008). Physical activity programs for persons with dementia. *Cochrane Database Systematic Review*, Issue 3. Art. No. CD006489.

Galante, E., Venturini, G. and Fiaccadori, C. (2007). Computer-based cognitive intervention for dementia: preliminary results of a randomized clinical trial. *Giornale Italiano di Medicina del Lavoro ed Ergonomia*, 29, B26–32.

Gitlin, L. N., Winter, L., Burke, J., Chernett, N., Dennis, M. P. and Hauck, W. W. (2008). Tailored activities to manage neuropsychiatric behaviors in persons with dementia and reduce caregiver burden: a randomized pilot study. *American Journal of Geriatric Psychiatry*, 16, 229–239.

Grandmaison, E. and Simard, M. (2003). A critical review of memory stimulation programs in Alzheimer's disease. *Journal of Neuropsychiatry and Clinical Neurosciences*, 15, 130–144.

Haight, B. K., Gibson, F. and Michel, Y. (2006). The Northern Ireland life review/life storybook project for people with dementia. *Alzheimer's and Dementia*, 2, 56–58.

Hawley, K. S., Charry, K. E., Boudreaux, E. O. and Jackson, E. M. (2008). A comparison of adjusted spaced retrieval versus a uniform expanded retrieval schedule for learning a name-face association in older adults with probable Alzheimer's disease. *Journal of Clinical and Experimental Neuropsychology*, 30, 639–649.

Heiss, W. D., Kessler, J., Mielke, R., Szelies, B. and Herholz, K. (1994). Long-term effects of phosphatidylserine, pyritinol and cognitive training in Alzheimer's disease: a neuropsychological, EEG, and PET investigation. *Dementia*, 5, 88–98.

Institut für Qualität und Wirtschaftlichkeit im Gesundheitswesen (2009). Non-pharmacological Treatment of Alzheimer's Dementia. Report A05–19D. Cologne: Institut für Qualität und Wirtschaftlichkeit im Gesundheitswesen.

Jean, L., Bergeron, M. E., Thivierge, S. and Simard, M. (2010a). Cognitive intervention programs for individuals with mild cognitive impairment: systematic review of the literature. *American Journal of Geriatric Psychiatry*, 18, 281–296.

Jean, L. *et al.* (2010b). Efficacy of a cognitive training programme for mild cognitive impairment: results of a

randomised controlled study. *Neuropsychological Rehabilitation*, 20, 377–405.

Kinsella, G. J. et al. (2009). Early intervention for mild cognitive impairment: A randomised controlled trial. *Journal of Neurology, Neurosurgery and Psychiatry*, 80, 730–736.

Koltai, D. C., Welsh-Bohmer, K. A. and Schmechel, D. E. (2001). Influence of anosognosia on treatment outcome among dementia patients. *Neuropsychological Rehabilitation*, 11, 455–475.

Lai, C. K. Y., Chi, I. and Kayser-Jones, J. (2004). A randomized controlled trial of a specific reminiscence approach to promote the well-being of nursing home residents with dementia. *International Psychogeriatrics*, 16, 33–49.

Livingston, G., Johnson, K., Katona, C., Paton, J. and Lyketsos, C. G. (2005). Systematic review of psychological approaches to the management of neuropsychiatric symptoms of dementia. *American Journal* of *Psychiatry*, 162, 1996–2021.

Loewenstein, D. A., Acevedo, A., Czaja, S. J. and Duara,
 R. (2004). Cognitive rehabilitation of mildly impaired
 Alzheimer disease patients on cholinesterase inhibitors.
 American Journal of Geriatric Psychiatry, 12, 395–402.

Molnar, F. J., Man Son Hing, M. and Fergusson, D. (2009). Systematic review of measures of clinical significance employed in randomized controlled trials of drugs for dementia. *Journal of the American Geriatrics Society*, 57, 536–546.

Niu, Y. X., Tan, J. P., Guan, J. Q., Zhang, Z. Q. and Wang, L. N. (2010). Cognitive stimulation therapy in the treatment of neuropsychiatric symptoms in Alzheimer's disease: a randomized controlled trial. *Clinical Rehabilitation*, 24, 1102–1111.

Olazarán, J. et al. (2004). Benefits of cognitive-motor intervention in MCI and mild to moderate Alzheimer disease. *Neurology*, 63, 2348–2353.

Olazarán, J. *et al.* (2010). Nonpharmacological therapies in Alzheimer's disease: a systematic review of efficacy. *Dementia and Geriatric Cognitive Disorders*, 30, 161–178.

Onder, G. *et al.* (2005). Reality orientation therapy combined with cholinesterase inhibitors in Alzheimer's disease: randomised controlled trial. *British Journal of Psychiatry*, 187, 450–455.

Onor, M. L., Trevisiol, M., Negro, C., Signorini, A., Saina, M. and Aguglia, E. (2007). Impact of a multimodal rehabilitative intervention on demented patients and their caregivers. *American Journal of Alzheimer's Disease and Other Dementias*, 22, 261–272.

Qaseem, A. *et al.* (2008). Current pharmacologic treatment of dementia: a clinical pracice guideline from the American College of Physicians and the American Academy of Family Physicians. *Annals of Internal Medicine*, 148, 370–378.

Quayhagen, M. P., Quayhagen, M., Corbeil, R. R., Roth, P. A. and Rodgers, J. A. (1995). A dyadic remediation program for care recipients with dementia. *Nursing Research*, 44, 153–159.

Quayhagen, M. P. et al. (2000). Coping with dementia: evaluation of four nonpharmacologic interventions. International Psychogeriatrics, 12, 249–265.

Rapp, S., Brenes, G. and Marsh, A. P. (2002). Memory enhancement training for older adults with mild cognitive impairment: a preliminary study. *Aging and Mental Health*, 6, 5–11.

Raschetti, R., Albanese, E., Vanacore, N. and Maggini, M. (2007). Cholinesterase inhibitors in mild cognitive impairment: a systematic review of randomised trials. *PLoS Medicine*, 4, 1818–1828.

Rockwood, K. (2004). Size of the treatment effect on cognition of cholinesterase inhibition in Alzheimer's disease. *Journal of Neurology, Neurosurgery and Psychiatry*, 75, 677–685.

Royall, D. R., Lauterbach, E. C., Kaufer, D., Malloy, P., Coburn, K. L. and Black, K. J. (2007). The cognitive correlates of functional status: a review from the Committee on Research of the American Neuropsychiatric Association. *Journal of Neuropsychiatry and Clinical Neuroscience*, 19, 249–265.

Rozzini, L., Costardi, D., Vicini-Chilovi, B., Franzoni, S., Trabucchi, M. and Padovani, A. (2006). Efficacy of cognitive rehabilitation in patients with mild cognitive impairment treated with cholinesterase inhibitors. *International Journal of Geriatric Psychiatry*, 21, 550–555.

Sitzer, D. I., Twamley, E. W. and Jeste, D. V. (2006). Cognitive training in Alzheimer's disease: a meta-analysis of the literature. *Acta Psychiatrica Scandinavica*, 114, 75–90.

Spector, A. *et al.* (2003). Efficacy of an evidence-based cognitive stimulation therapy programme for people with dementia: randomised controlled trial. *British Journal of Psychiatry*, 183, 248–254.

Tadaka, E. and Kanagawa, K. (2007). Effects of reminiscence group in elderly people with Alzheimer disease and vascular dementia in a community setting. *Geriatrics and Gerontology International*, 7, 167–173.

Tappen, R. M., Roach, K. E., Brooks-Applegate, E. and Stowell, P. (2000). Effect of a combined walking and conversation intervention on functional mobility of nursing home residents with Alzheimer's disease. *Alzheimer Disease* and Associated Disorders, 14, 196–201.

Tappen, R. M., Willians, C. L., Barry, C. and DiSesa, D. (2002). Conversation intervention with Alzheimer's

patients: increasing the relevance of communication. *Clinical Gerontology*, 24, 63–75.

Tárraga, L. et al. (2006). A randomised pilot study to assess the efficacy of an interative, multimedia tool of cognitive stimulation in Alzheimer's disease. *Journal of Neurology*, *Neurosurgery and Psychiatry*, 77, 1116–1121.

Troyer, A. K., Murphy, K. J., Anderson, N. D., Moscovitch, M. and Craik, F. I. M. (2008). Changing everyday memory behaviour in amnestic mild cognitive impairment: A randomised controlled trial. *Neuropsychological Rehabilitation*, 18, 65–88.

Tsolaki, M. *et al.* (2011). Effectiveness of nonpharmacological approaches in patients with mld cognitive impairment. *Neurodegenerative Disorders*, 8, 138–145.

Wang, J. J. (2007). Group reminiscence therapy for cognitive and affective function of demented elderly in Taiwan. *International Journal of Geriatric Psychiatry*, 22, 1235–1240.

Wang, J. J., Yen, M. and OuYang, W. C. (2008). Group reminiscence intervention in Taiwanese elders with dementia. *Archives of Gerontology and Geriatrics*, 49, 227–232.

Werheid, K. and Thöne-Otto, A. (2006). Cognitive training in Alzheimer's dementia. *Der Nervenarzt*, 77, 549–557.

Wilson, B. (2002). Toward a comprehensive model of cognitive rehabilitation. *Neuropsychological Rehabilitation*, 12, 92–110.

Winblad, B. et al. (2004). Mild cognitive impairment: beyond controversies, towards a consensus. Report of the International Working Group on Mild Cognitive Impairment. *Journal of Internal Medicine*, 256, 240–246.

Wolinsky, F. D. *et al.* (2010). Speed of processing training protects self-rated health in older adults: enduring effects observed in the multi-site ACTIVE randomized controlled trial. *International Psychogeriatrics*, 22, 470–478.

Zarit, S. H., Zarit, J. M. and Reever, K. E. (1982). Memory training for severe memory loss: effects on senile dementia patients and their families. *Gerontologist*, 22, 373–377.