Charge radii, moments, and masses of mercury isotopes across the N = 126 shell closure

T. Day Goodacre⁽⁰⁾,^{1,2,3,*} A. V. Afanasjev⁽⁰⁾,⁴ A. E. Barzakh⁽⁰⁾,⁵ L. Nies,^{2,6} B. A. Marsh,² S. Sels⁽⁰⁾,^{2,7} U. C. Perera,⁴ P. Ring 8 F. Wienholtz, 2,6,† A. N. Andreyev 9,10 P. Van Duppen 9,7 N. A. Althubiti 9,11 B. Andel 9,712 D. Atanasov 9,13,‡ R. S. Augusto,³ J. Billowes,¹ K. Blaum⁵,¹³ T. E. Cocolios⁶,^{1,7} J. G. Cubiss⁶,⁹ G. J. Farooq-Smith⁶,^{1,7,§} D. V. Fedorov⁶,⁵ V. N. Fedosseev⁶,² K. T. Flanagan⁶,^{1,14} L. P. Gaffney⁶,^{7,15,∥} L. Ghys,^{7,16} A. Gottberg,^{3,17} M. Huyse,⁷ S. Kreim,^{2,13}
P. Kunz,^{3,18} D. Lunney⁶,^{19,¶} K. M. Lynch,^{1,2} V. Manea⁶,^{13,¶} Y. Martinez Palenzuela,^{2,7} T. M. Medonca,² P. L. Molkanov,⁵ M. Mougeot⁶,² J. P. Ramos,^{2,**} M. Rosenbusch,^{6,††} R. E. Rossel,^{2,20} S. Rothe⁶,² L. Schweikhard,⁶ M. D. Seliverstov,⁵ P. Spagnoletti,¹⁵ C. Van Beveren,⁷ M. Veinhard,² E. Verstraelen,⁷ A. Welker,^{2,21} K. Wendt,²⁰ R. N. Wolf,^{6,13,‡‡} A. Zadvornaya,⁷ and K. Zuber²¹ ¹Department of Physics and Astronomy, School of Natural Science, The University of Manchester, Manchester M13 9PL, United Kingdom ²CERN, CH-1211 Geneva 23, Switzerland ³TRIUMF, Vancouver V6T 2A3, Canada ⁴Department of Physics and Astronomy, Mississippi State University, Mississippi 39762, USA ⁵Petersburg Nuclear Physics Institute, NRC Kurchatov Institute, Gatchina 188300, Russia ⁶Institut für Physik, Universität Greifswald, D-17487 Greifswald, Germany ⁷KU Leuven, Instituut voor Kern- en Stralingsfysica, B-3001 Leuven, Belgium ⁸ Fakultät für Physik, Technische Universität München, D-85748 Garching, Germany ⁹Department of Physics, University of York, York, YO10 5DD, United Kingdom ¹⁰Advanced Science Research Center (ASRC), Japan Atomic Energy Agency (JAEA), Tokai-mura, Japan ¹¹Physics Department, Faculty of Science, Jouf University, Aljouf, Saudi Arabia ¹²Department of Nuclear Physics and Biophysics, Comenius University in Bratislava, 84248 Bratislava, Slovakia ¹³Max-Planck-Institut für Kernphysik, Saupfercheckweg 1, D-69117 Heidelberg, Germany ¹⁴The Photon Science Institute, The University of Manchester, Manchester M13 9PL, United Kingdom ¹⁵School of Computing, Engineering, and Physical Sciences, University of the West of Scotland, Paisley PA1 2BE, United Kingdom ¹⁶Belgian Nuclear Research Center SCK CEN, Boeretang 200, B-2400 Mol, Belgium ¹⁷Department of Physics and Astronomy, University of Victoria, Victoria, British Columbia V8W 2Y2, Canada ¹⁸Department of Physics, Simon Fraser University, Burnaby, British Columbia V5A 1S6, Canada ¹⁹CSNSM-IN2P3, Université de Paris Sud, Orsay, France ²⁰Institut für Physik, Johannes Gutenberg-Universität, D-55099 Mainz, Germany ²¹Institut für Kern- und Teilchenphysik, Technische Universität Dresden, Dresden D-01069, Germany

(Received 4 August 2021; accepted 20 October 2021; published 30 November 2021)

Combining laser spectroscopy in a Versatile Arc Discharge and Laser Ion Source (VADLIS) with Penning-trap mass spectrometry at the CERN-ISOLDE facility, this work reports on mean-square charge radii of neutron-rich mercury isotopes across the N = 126 shell closure, the electromagnetic moments of ²⁰⁷Hg, and more precise mass values of ^{206–208}Hg. The odd-even staggering (OES) of the mean square charge radii and the kink at

[‡]Present address: CERN, 1211, Geneva 23, Switzerland.

- [¶]Present address: Université Paris-Saclay, CNRS/IN2P3, IJCLab, 91405 Orsay, France.
- **Present address: SCK CEN, Boeretang 200, 2400 Mol, Belgium.

^{*}tdaygoodacre@triumf.ca

[†]Present address: Institut für Kernphysik, Technische Universität Darmstadt, D-64289 Darmstadt, Germany.

[§]Present address: Department of Oncology Physics, Edinburgh Cancer Centre, Western General Hospital, Edinburgh EH4 2XU, United Kingdom.

^{II}Present address: Department of Physics, University of Liverpool, Liverpool L69 7ZE, United Kingdom.

^{††}Present address: Wako Nuclear Science Center (WNSC), Institute of Particle and Nuclear Studies (IPNS), High Energy Accelerator Research Organization (KEK), Wako, Saitama 351-0198, Japan.

^{‡‡}Present address: ARC Centre of Excellence for Engineered Quantum Systems, School of Physics, The University of Sydney, NSW 2006, Australia.

Published by the American Physical Society under the terms of the Creative Commons Attribution 4.0 International license. Further distribution of this work must maintain attribution to the author(s) and the published article's title, journal citation, and DOI.

N = 126 are analyzed within the framework of covariant density functional theory (CDFT), with comparisons between different functionals to investigate the dependence of the results on the underlying single-particle structure. The observed features are defined predominantly in the particle-hole channel in CDFT, since both are present in the calculations without pairing. However, the magnitude of the kink is still affected by the occupation of the $v li_{11/2}$ and $v 2g_{9/2}$ orbitals with a dependence on the relative energies as well as pairing.

DOI: 10.1103/PhysRevC.104.054322

I. INTRODUCTION

The kink in the relative mean square charge radii $(\delta \langle r^2 \rangle)$ at the N = 126 shell closure has long been considered as a benchmark for testing theoretical calculations. Traditionally the lead isotopic chain was employed [1–5], but new experimental results in this region that reveal the systematics of other isotopic chains [6–9], mass measurements, and odd-even staggering (OES) in charge radii offer the opportunity to broaden this benchmark. The droplet model is unable to reproduce this kink because of the absence of single-particle degrees of freedom [10]. Early nonrelativistic mean field approaches were also incapable of reproducing a kink at ²⁰⁸Pb [11], while, conversely, relativistic mean field approaches were demonstrated to be successful in doing so [2].

Two alternative modifications were suggested to correct this deficiency in nonrelativistic models. The first relies on the modification of the spin-orbit interaction, either through a fitting procedure (see Refs. [3,12]) or via the introduction of a density dependence (see Refs. [13,14]). This leads to a reasonable reproduction of the experimental isotope shifts (see Refs. [3,15]). The second approach (employing so-called Fayans functionals) introduces gradient terms into the pairing and surface terms of the functional [4,16,17]. This significantly improves the general description of experimental data; however, discrepancies are still apparent in the lead and tin isotopic chains [18]. Moreover, pairing becomes a dominant contributor to the kink and OES [18], in contradiction with the results obtained in relativistic Hartree-Bogoliubov (RHB) calculations with the DD-ME2 functional and nonrelativistic Hartree-Fock-Bogoliubov (NR-HFB) calculations with the M3Py-P6a functional presented in Ref. [9].

This work is an in-depth follow-up to Ref. [9], which reported on the $\delta \langle r^2 \rangle$ of mercury isotopes across N = 126 and employed these results, together with existing lead data, to compare RHB and NR-HFB approaches. A new OES mechanism was additionally suggested, related to the staggering in the occupation of the different neutron orbitals in odd- and even-A nuclei and facilitated by particle-vibration coupling (PVC) in odd-A nuclei. Here we report on the magnetic-dipole and electric-quadrupole moments of 207 Hg, new and improved mass measurements of $^{206-208}$ Hg, and a detailed theoretical study within the RHB framework to better understand the kinks and OES in lead and mercury isotopes. Multiple stateof-the-art covariant energy density functionals (CEDFs) are employed (NL3* [19], DD-PC1 [20], DD-ME2 [21], and DD-ME δ [22]) to assess the dependence of the theoretical results on the underlying single-particle structure. The global performance of these functionals in describing ground state properties such as masses and charge radii of even-even nuclei has been tested in Refs. [23,24].

This article is arranged as follows. The experimental techniques are presented in Sec. II. The radiogenic production of ^{207,208}Hg in a molten lead target is discussed in Sec. III. Experimental results on mean square charge radii, magnetic-dipole and electric-quadrupole moments and masses are summarized in Sec. IV. The discussion of experimental results is presented in Sec. V. A theoretical formalism and theoretical analysis of the kinks and OES in charge radii are presented in Sec. VI, together with their dependence on the underlying single-particle structure and pairing and a comparison of experimental and calculated binding energies. Finally, we give a brief summary in Sec. VII.

II. EXPERIMENTAL TECHNIQUE

The neutron-rich mercury isotopes were studied at the ISOLDE facility [25] as part of a wider experimental campaign which investigated both ends of the isotopic chain [9,26,27]. The mercury nuclei were produced using the Isotope Separator On-Line (ISOL) method [28,29] and studied via in-source resonance ionization spectroscopy [30,31] as depicted in Fig. 1(a).

A molten lead target (thickness 170 g/cm²) was bombarded with 1.4-GeV protons, resulting in a cocktail of reaction products which effused via a temperature controlled chimney [32] into the anode volume of a Versatile Arc Discharge and Laser Ion Source (VADLIS) [33]. The target and ion source were biased at 30 kV and laser light from the ISOLDE Resonance Ionization Laser Ion Source (RILIS) [34] was directed into the anode volume for multistep resonance ionization [35] of the mercury isotopes. A { $\lambda_1 | \lambda_2 | \lambda_3$ } = {254 nm | 313 nm | 532 nm} ionization scheme [36] was applied, with the first (254 nm) resonant transition used to investigate the hyperfine structure (hfs) and isotope shifts in the 5d¹⁰6s² ¹S₀ \rightarrow 5d¹⁰6s6p ³P₁° atomic transition.

The ions were accelerated by the electric field resulting from the grounded extraction electrode depicted in Fig. 1(a) and Fig. 1(b) to form a 30-keV radioactive ion beam (RIB). The ISOLDE General Purpose Separator [25] was employed for mass separation before the RIB was directed to either a Faraday cup for direct ion current measurement or to the ISOLTRAP radio frequency quadrupole cooler-buncher (RFQ C-B) [37]. Downstream of the RFQ C-B, the RIB was injected into the Multi-Reflection Time-of-Flight Mass Spectrometer (MR-ToF MS) [38] for either isobaric separation and subsequent detection [39] or for mass measurements, either by measuring the time of flight of the ions [40] or by utilizing the downstream Penning traps [41].

The lead target–VADLIS combination was required to avoid the overwhelming isobaric francium contamination present on masses A = 207, 208 when employing a standard

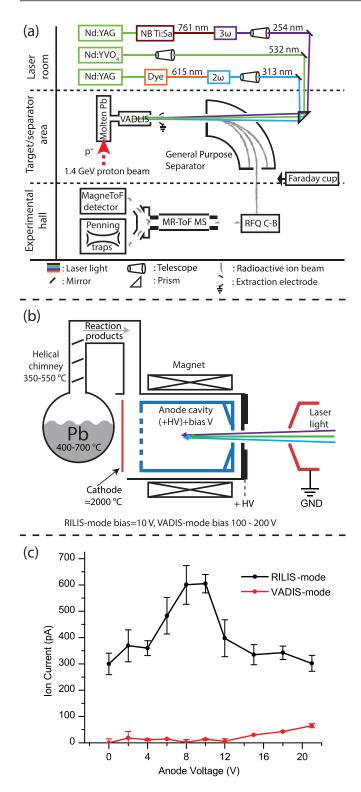


FIG. 1. (a) Overview of the experimental setup for the production and study of mercury isotopes. (b) Schematic of a VADLIS coupled to a molten lead target via a temperature controlled chimney. (c) The variation in the RILIS-mode and VADIS-mode ion currents on mass A = 197 for differing anode bias voltages. See text for additional details and the definition of acronyms.

 UC_x target with a hot cavity surface ion source for the laser light-atom interaction region [42]. Alternative approaches

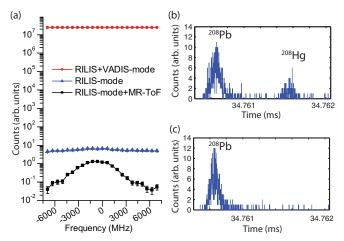


FIG. 2. (a) Ion rate on mass A = 208 measured by the MR-ToF MS detector for a given frequency tripled laser frequency. The RILIS+VADIS-mode is dominated by VADIS ionized ²⁰⁸Pb; the count rate was estimated based on Faraday cup measurements. Further discussion is in the text. (b) and (c) Time-of-flight spectra on mass A = 208, measured downstream of the MR-ToF MS with the VADLIS in RILIS-mode and the lasers on resonance and offresonance, respectively. The y axis scales of (b) and (c) are identical.

have struggled to suppress certain isotopes of francium, and would additionally be expected to result in a factor of ≈ 20 reduction of the signal of interest [43,44].

A schematic of the VADLIS is presented in Fig. 1(b) together with the relative bias of the components. In the standard Versatile Arc Discharge Ion Source (VADIS)-mode of operation, atoms and molecules are ionized by electrons that are emitted from the \approx 2000 °C cathode and accelerated into the anode volume by a relative anode voltage of 100–200 V [45]. The selective RILIS-mode of operation was employed for this experiment, where the anode voltage is optimized for laser-ion extraction while maintaining it below what is required for significant electron impact ionization [33]. Figure 1(c) presents the online optimization of the RILIS-mode with radiogenically produced ¹⁹⁷Hg. The RILIS-mode and VADIS-mode related signals were separated by blocking and unblocking the laser light exciting the 254-nm transition. A clear maximum is visible with a near-negligible background with the anode voltage set to \approx 8 V. The alternative, applying the RILIS lasers with a 100-200 V anode bias (termed RILIS+VADIS-mode), would have resulted in significant isobaric contamination and a reduced signal-to-noise ratio as a result of the competing ionization processes.

The benefits of combining the RILIS-mode of operation with the ISOLTRAP MR-ToF MS are highlighted in Fig. 2(a). Operating in RILIS-mode reduced the isobaric ²⁰⁸Pb background by seven orders of magnitude compared with RILIS+VADIS-mode. This enabled the MR-ToF MS to be employed for selective detection and for determining the mass of ²⁰⁸Hg. Time-of-flight spectra recorded on and off resonance with the MR-ToF MS are shown in Figs. 2(b) and 2(c), respectively. By applying time gates in the ToF spectra, it was possible to separate the ²⁰⁸Hg signal from the remaining isobaric contamination.

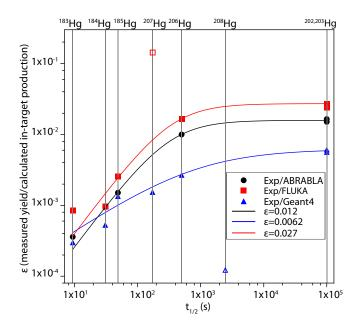


FIG. 3. Ionization and release efficiency (ε) as a function of the half-life of mercury isotopes from a molten lead target. The results from ABRABLA, FLUKA, and GEANT4 simulations are compared. See text for details.

III. RADIOGENIC PRODUCTION OF ^{207,208}Hg IN A MOLTEN LEAD TARGET

Considering the natural lead (206-208Pb) target material used for this experiment, the creation of mercury isotopes with $N \leq 126$ is comparatively well understood as the result of spallation reactions induced by the incident 1.4 GeV proton beam. However, when going beyond $N = 126 (^{206}\text{Hg})$ the production mechanism changes, and a range of other processes may become relevant [46,47] including secondary reactions induced by the light and energetic products of the primary spallation reactions. The production of ²⁰⁷Hg via 208 Pb(n, 2p) 207 Hg is a good example of such a process, and was first reported at an ISOL facility in Ref. [48]. The mechanism for producing ²⁰⁸Hg is significantly more exotic, as evidenced by a factor of 2400 decrease in the measured ion rate between 207Hg and 208Hg. There are a number of potential production channels including 208 Pb(t, 3p) 208 Hg, 208 Pb(α , ^{4}p) 208 Hg, or reactions with radiogenically produced ²⁰⁹Pb ($t_{1/2} \approx 3$ h) or ²¹⁰Pb ($t_{1/2} \approx 22$ y) which build up within the target during the experiment.

The in-target production of mercury isotopes was calculated via ABRABLA [49,50], FLUKA [51,52], and GEANT4 [53–55] simulations. The results are assessed by considering the isotope specific extraction and ionization efficiencies (ε), determined by dividing the measured yield by the calculated in-target production. Figure 3 presents the relationship between ε and half-life for the mercury isotopes measured with the MR-ToF MS during this experimental campaign. For ²⁰²Hg (stable) and ²⁰³Hg ($t_{1/2} \approx 47$ days) the half-lives are set at 1×10^5 s to facilitate their inclusion. The data are fitted using Eq. (4) from Ref. [42], with the hollow data points omitted from the fits to enable them to converge.

As expected, ε generally increases with increasing half-life, and stabilizes at a point where the half-life is sufficiently long compared to the release time.

All of the results broadly agree with an extraction and ionization efficiency of approximately 1% for sufficiently long-lived isotopes. ABRABLA [49] is not capable of reproducing the secondary reactions required for the production of ^{207,208}Hg, however, as it is commonly used for calculating in-target production, it is useful for benchmarking the other codes for this application. FLUKA [52] was found to reproduce some ²⁰⁷Hg production, though based on Fig. 3 the rate appears to be underestimated. The GEANT4 (release 10.7) simulations employing the Liege (QGSP INCLXX HP) model [54] combined with the native deexcitation code were the most successful in reproducing both ²⁰⁷Hg and ²⁰⁸Hg production, though with an apparent overestimation of the latter. Discrepancies with the Geant4 results may be a consequence of the necessity to scale from the simulation of a reduced density target, which was required to enable a feasible simulation time.

While ²⁰⁸Hg production was not present in the FLUKA results, the simulations presented the possibility to investigate the ²⁰⁸Pb(t, 3*p*)²⁰⁸Hg channel. The results for tritium production (using FLUKA 2021.0) were convoluted with cross-section data from TENDL17 [56] over a 40-200 MeV interval. This resulted in an in-target production rate of 110 atoms/ μ C for ²⁰⁸Hg, significantly below the estimated rate of \approx 56 000 atoms/ μ C calculated considering a 1% extraction and ionization efficiency. This suggests that ²⁰⁸Pb(t, 3*p*)²⁰⁸Hg reactions only contribute to a fraction of the observed ²⁰⁸Hg yields. Based on this, we tentatively conclude that the observed ²⁰⁸Hg production is the result of a combination of multiple reaction channels.

IV. EXPERIMENTAL RESULTS

A. Laser spectroscopy of mercury isotopes across N = 126

Mean square charge radii and magnetic-dipole and electricquadrupole moments were studied via the measurement of isotope shifts and hfs in the 254-nm transition. Sample spectra are presented in Fig. 4(a), with the (substate weighted) centroids indicated with solid black lines.

Reference scans of ¹⁹⁸Hg were taken periodically to monitor the stability of the experimental setup, with a 10 h interval. Multiple measurements of the hfs of each isotope were taken $(2 \times {}^{202,203}$ Hg, $3 \times {}^{206,207}$ Hg, $5 \times {}^{208}$ Hg) and the fitting of the resulting spectra was cross-checked using multiple software packages: ORIGIN 2016 with a chi-squared minimization [57] performed with a Levenberg-Marquardt algorithm [58,59], the SATLAS open source Python package [60] and a similar program written in ROOT [61]. The results are presented in Table I, together with literature data (202,203,206 Hg) for comparison. Relative mean square charge radii and magneticdipole and electric-quadrupole moments were extracted from the spectra by applying standard methods; these are summarized in Appendix A.

The nuclear spin of ²⁰⁷Hg could not be determined unambiguously because the spectroscopic transition is between

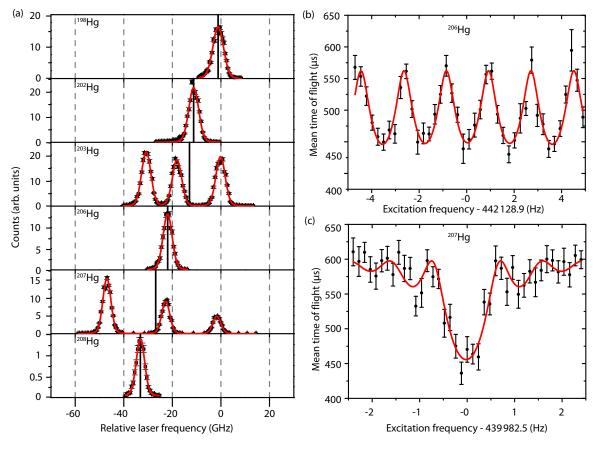


FIG. 4. (a) Hyperfine structure spectra of the measured isotopes; the (substate weighted) centroids are indicated with solid black lines. The *y* axis represents the number of "counts per shot" from the RFQ C-B. (b) and (c) Sample plots of the measured time-of-flight ion-cyclotron resonances. (b) Measurement of ²⁰⁶Hg using a Ramsey-type excitation scheme with an excitation time of 2×60 ms separated by 480 ms. (c) Measurement of ²⁰⁷Hg using a single-pulse excitation scheme with an excitation time of 1.2 s.

atomic states with electronic spins J = 0 and J = 1. $I^{\pi} = 9/2^+$ was assumed for the analysis of the ²⁰⁷Hg measurements based on Refs. [48,64]. The extracted isotope shifts for ^{202,203}Hg are in good agreement with literature. The same is true for the neutron deficient isotopes that were remeasured during this experimental campaign [26,27]. The 500-MHz discrepancy between the $\delta v^{206,198}$ value of [65] and this work is discussed in [66]. The general agreement of the extracted $\delta v^{A,198}$ and hyperfine *a* and *b* factors with the previously published literature values further validates the method of in-source resonance ionization spectroscopy with a VADLIS ion source.

B. Mass spectrometry of ^{206–208}Hg

The masses of ^{206–208}Hg were measured, employing different techniques with respect to earlier experiments that are

TABLE I. Extracted isotope shifts in the 254-nm line with respect to ¹⁹⁸Hg, hyperfine *a* and *b* factors of the $5d^{10}6s6p$ $^{3}P_{1}^{\circ}$ state, and literature values recalculated from the compilations of [62,63]. The spin assignment of ²⁰⁷Hg is discussed in the text. Statistical uncertainties are listed in parentheses and the systematic uncertainties related to F_{254} and *M* are listed in curly brackets.

Isotope A	I^{π}	$\delta v^{A,198}$ (MHz)	a (MHz)	b (MHz)	$\delta \langle r^2 \rangle^{A,198}$ (fm ²)	$\mu \ (\mu_N)$	Q_s (b)	Ref.
202	0	-10100(180) -10102.4(4.2)			$0.197(3){14}$ $0.1973(2){152}$			This work & [9]
203	5/2-	-11870(200) -11750(180)	5070(90) 4991.33(4)	-20(250) -249.2(3)	0.232(5){17} 0.2296(35){180}	0.843(15) 0.8300(7)	0.03(35) 0.40(4)	This work & [9]
206	0	-20930(160) -20420(80)			0.409(3){30} 0.3987(16){308}			This work & [9]
207 208	(9/2 ⁺) 0	-25790(190) -32030(160)	-4500(60)	530(250)	0.503(4){38} 0.625(3){47}	-1.373(20)	-0.73(37)	This work & [9] This work & [9]

TABLE II. Mass-measurement results for the mercury isotopes, given either as the ratio *R* of cyclotron frequencies from ToF-ICR or as the C_{ToF} from the MR-ToF MS. The computed mass excess values M_{exc} from this work are compared to the literature values found in [67]. Additionally, half-lives $T_{1/2}$ from [67] are given as well as the reference ions that were used to extract the mass values. The mass excesses are given in terms of energy divided by the square of the speed of light c_0 .

Isotope	<i>T</i> _{1/2} (min)	Ref. ions	$C_{ m ToF}$	R	$M_{ m exc, ISOLTRAP}$ (keV/ c_0^2)	$M_{ m exc, AME20}$ (keV/ c_0^2)	$ \Delta_{\text{TRAP-AME20}} $ (keV/ c_0^2)
²⁰⁶ Hg	8.32(7)	$^{133}Cs^{+}$		1.549 807 228 2(661)	-20932.1(82)	-20946(20)	13(22)
²⁰⁷ Hg	2.9(2)	$^{133}Cs^{+}$		1.557 367 639 6(489)	-16446.2(6.1)	-16487(30)	41(31)
²⁰⁸ Hg	42(5)	²⁰⁸ Pb ⁺ , ¹³³ Cs ⁺	0.500 108 969(255)		-13 279(20)	-13270(30)	9(36)

referenced in the AME2020 [67]. A short outline of the timeof-flight methods that were used in our experiment can be found in Appendix B. A summary of the measured values is presented in Table II and a comparison with the AME2020 is shown in Fig. 5.

The atomic mass of ²⁰⁶Hg was previously deduced from α -decay measurements [68]. Our measurements of ²⁰⁶Hg, using the time-of-flight ion-cyclotron-resonance (ToF-ICR) technique, represent the first direct determination of the mass of this nucleus. For the ToF-ICR measurements in a Penning trap, two excitation schemes were employed: a single pulse excitation of 400 ms, as well as a Ramsey-type scheme [69], presented in Fig. 4(b), where two excitation pulses of 60 ms were applied, separated by a waiting time of 480 ms.

The masses of ²⁰⁷Hg and ²⁰⁸Hg have been determined previously by storage-ring measurements at GSI using Schottky mass spectrometry [70–72]. In the present experiment, ToF-ICR measurements were performed for ²⁰⁷Hg with a single-pulse excitation of 1.2 s [see Fig. 4(c)]. For ²⁰⁸Hg, the hyperfine structure was measured in five different laser scans, using ISOLTRAP's MR-ToF MS as mass separator and ion counter. Mass data were extracted from the scans by summing individual binned data per scan step into a single histogram, resulting in one histogram per scan. The ToF distributions corresponding to singly charged ions of the isotope of interest, ²⁰⁸Hg⁺, and to an online reference ion, ²⁰⁸Pb⁺, were aligned as outlined in [73] and fitted by employing an unbinned maximum-likelihood estimation where the fit

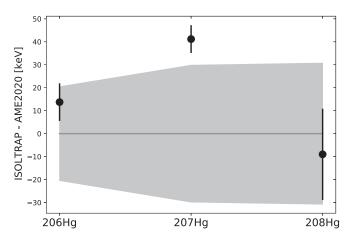


FIG. 5. Difference between the ISOLTRAP mass measurements of this work and the corresponding AME20 values (black), including the AME20 error band (grey).

function was constructed as an exponential-Gaussian hybrid (EGH) to account for the tails of the ToF distributions towards longer flight times. The mass was extracted by calculating the average C_{ToF} of the five scans, using the ²⁰⁸Pb⁺ present in the RIB and ¹³³Cs⁺ from an offline ion source as reference ions. The results we report are in general agreement with the literature and improve upon the precision.

V. DISCUSSION

A. Magnetic moment of ²⁰⁷Hg

A value of $g(^{207}\text{Hg}) = -0.305(6)$ was deduced based on the results presented in Table I. The *g* factors of the $\nu g_{9/2}$ isotones ²⁰⁹Pb and ²¹¹Po are plotted in Fig. 6 together with the Schmidt value, the energies of the first excited 2⁺ states $[E(2^+)^{-2}]$ of the N = 126 cores, and $g(^{210}\text{Bi})$ calculated from the measured magnetic moments of the 5⁻, 7⁻, and 9⁻ isomeric states [74,75] using the additivity relation and assuming a pure $[\pi h_{9/2} \otimes \nu g_{9/2}]$ configuration for these states. The inverse square of $E(2^+)$ is of particular relevance due to its approximate proportionality to the second-order perturbation theory correction [76,77].

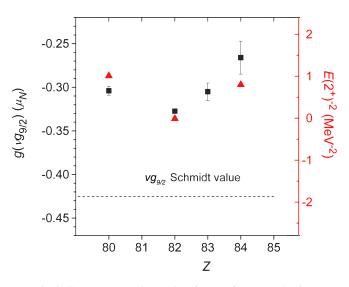


FIG. 6. Squares: experimental g factors for N = 127 isotones $(\nu g_{9/2} \ [74,75,78,79]$ and this work). The g factor of ²¹⁰Bi is deduced from measurements of isomer states; see text for details. Dashed line shows the Schmidt value for the $\nu g_{9/2}$ shell. Triangles: $E(2^+)^{-2}$ values of the corresponding N = 126 even-even nuclei (see the corresponding scale on the right-hand side of the figure) experimental data from [80].

The experimentally determined g factors differ significantly from the Schmidt value $g_{\text{Schmidt}} = -0.425$ and there is a noticeable Z dependence. The deviation of the g factor of the magic ²⁰⁹Pb isotope was explained in non relativistic [81,82] and relativistic [83] approaches by taking into account corrections for the meson exchange current and firstand second-order core polarization (CP). The configuration admixture contributing to the magnetic dipole moment in the first-order of perturbation theory corresponds to a particlehole excitation from an orbit j = l + 1/2 to its spin-orbit partner j = l - 1/2 (CP1 correction [84]). In the second order of perturbation theory, the most important magnetic moment correction stems from the odd-particle coupling with the lowest 2^+ excitation of the core (CP2 correction [76,77]). In the vicinity of the doubly magic ²⁰⁸Pb, the most important Z-dependent CP1 correction corresponds to the proton $(h_{11/2}^{-1}h_{9/2})$ particle-hole excitation. A corresponding increase in the occupancy of the $\pi h_{9/2}$ orbital with the increase of Z, reduces the probability of proton $(h_{11/2}^{-1}h_{9/2})$ core excitations, thereby decreasing the magnitude of the CP1 correction. The opposite is apparent in Fig. 6, where the deviation from the Schmidt value increases between ${}^{209}_{82}$ Pb and ${}^{211}_{84}$ Po, thus CP1 corrections do not appear to be the dominant driver for the g-factor Z dependence. Additionally, meson exchange corrections have been shown to have a weak A dependence in the vicinity of ²⁰⁸Pb [77,85]. It could then be suggested that CP2 corrections are primarily responsible for the Z dependence of the discrepancy with the Schmidt value.

The same mechanism (particle-quadrupole-vibration coupling) was used to explain the magnetic moment evolution in the vicinity of the magic numbers [76,77]. This explanation is supported by the apparent correspondence of the energies of the first excited 2⁺ states of the N = 126 cores and the *g* factors of the N = 127 isotones in Fig. 6. Considering that $E(2^+, {}^{208}\text{Pb}) \approx 4.1 \text{ MeV}, E(2^+, {}^{206}\text{Hg}) \approx 1.1 \text{ MeV},$ and $E(2^+, {}^{210}\text{Po}) \approx 1.2 \text{ MeV}$ [80], the admixture of the $(2^+, \nu i_{13/2})_{9/2+}$ should be larger for ${}^{207}\text{Hg}$ and ${}^{211}\text{Po}$ than for ${}^{209}\text{Pb}$, resulting in an increased CP2 correction. It is worth noting that this interpretation indicates the importance of particle-vibration coupling in the description of the groundstate properties of the odd-*A* nuclei in the vicinity of shell closure. This same mechanism proves to be decisive for explanation of the charge radii behavior in this region of the chart of the nuclides (see Sec. VI).

B. Quadrupole moment of ²⁰⁷Hg

Quadrupole moments near the closed proton and neutron shells have a predominantly single-particle nature and are usually well described by the shell-model formula:

$$Q = -e_{\rm eff} \frac{2j-1}{2j+1} \langle r^2 \rangle_j, \tag{1}$$

where *j* is the spin of the odd particle, $\langle r^2 \rangle_j$ is its mean square radius, and e_{eff} is an effective charge. Taking $\langle r^2 \rangle_j$ from Ref. [86], one obtains $e_{\text{eff}}(^{207}\text{Hg}; v2g_{9/2}) = 2.4(13) e$. This neutron effective charge is noticeably larger than the value of the "universal" neutron $e_{\text{eff}} = 0.95 e$ which describes fairly well the measured quadrupole moments for all closed-shell ± 1 nuclear states in the vicinity of ²⁰⁸Pb [87]. This points

to the rapid increase of a quadrupole core polarization when moving away from the magic Z = 82, similar to that observed for the proton e_{eff} when moving away from the magic N =126 [87].

VI. THEORETICAL INTERPRETATION

A. Theoretical framework and the details of the calculations

A theoretical interpretation of experimental data is performed within the framework of covariant density functional theory [88] using the RHB computer code for spherical nuclei first employed in Ref. [9]. This code enables the blocking of selected single-particle orbitals and allows for fully selfconsistent calculations of the ground and excited states in even-even and odd-*A* spherical nuclei. In the pairing channel, the RHB code employs a separable version of the Gogny pairing [89] with the pairing strength defined in Ref. [23].

Several restrictions/constraints are employed in the present paper. First, we consider only spherical nuclei, i.e., nuclei for which $\langle \beta_2^2 \rangle^{1/2} < 0.1$ where $\langle \beta_2^2 \rangle^{1/2}$ is the mean-square deformation deduced from experimental $\delta \langle r^2 \rangle$ using the droplet model (see Refs. [90,91]). This restriction corresponds to $N \ge 116$ and $N \ge 121$ for lead and mercury isotopes, respectively, and it was already used in our earlier paper [9].

Second, two different procedures labeled as "LES" and "EGS" are used for the blocking in odd-A nuclei, and the results of the respective calculations are labeled by these abbreviations. In the LES (lowest in energy solution) procedure, the lowest in energy configuration is used, which is similar to all earlier calculations of OES in nonrelativistic DFTs [4,17]. In the EGS (experimental ground state) procedure, the configuration with the spin and parity of the blocked state corresponding to those of the experimental ground state is employed, although it is not necessarily the lowest in energy. The need for this procedure is due to the following considerations. First, the nodal structure of the wave functions and neutron radius of the single-neutron orbital depend on its quantum numbers such as total and orbital angular momenta(see Refs. [3,5,92]). Thus, the occupation of different neutron single-particle states impacts the resulting charge radii (see Refs. [3,5] and the discussion of Fig. 7(a) below). Second, the structure of the experimental ground states in odd-A nuclei is reproduced globally only in approximately 40% of the nuclei in the nonrelativistic and relativistic DFTs [93,94].¹

If there is a mismatch in the structure of experimental and calculated ground states, the impact of the blocked orbital on the physical observable of interest (charge radius, deformations, binding, etc.) in odd-A nuclei is expected to deviate from the value observed in experiment. The consequences of this mismatch exist for the deformations of one-quasiparticle states (see Ref. [94]), odd-even staggerings in charge radii (see Ref. [9]), and binding energies (see Ref. [97]). Note that the latter are used to define pairing indicators. In such a situation it is safer to use the blocked solution with the structure

¹The inclusion of particle-vibrational coupling increases the accuracy of the description of the single-particle configurations in odd-*A* nuclei (see Refs. [95,96]).

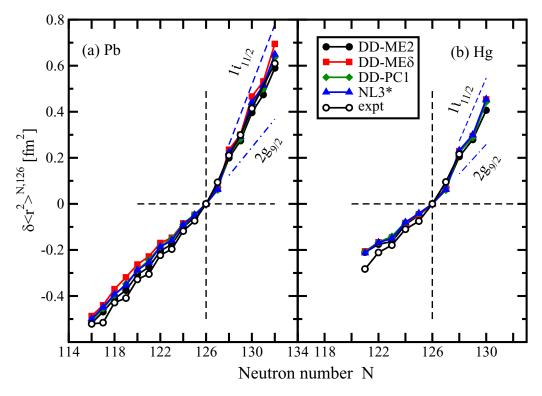


FIG. 7. The $\delta \langle r^2 \rangle^{N,126}$ values of the Pb and Hg isotopes obtained in the RHB calculations with indicated CEDFs. The experimental data are taken from Refs. [9,62,78]. The $\delta \langle r^2 \rangle^{N,126}$ values, obtained in the calculations with CEDF NL3* without pairing under the condition that either only $\nu 1i_{11/2}$ or only $\nu 2g_{9/2}$ orbitals are occupied in the N > 126 nuclei, are shown by blue dashed and dash-dotted lines, respectively.

corresponding to the experimental ground state (even if it leads to an excited solution) for the description of charge radii since a moderate shift in the energy of a single-particle state has negligible effect on its neutron single-particle rms radius $\langle r^2 \rangle_{sp}$.

B. Charge radii and related indicators

The charge radii were calculated from the corresponding point proton radii as

$$r_{\rm ch} = \sqrt{\langle r^2 \rangle} + 0.64 \text{ fm}, \qquad (2)$$

where $\langle r^2 \rangle$ stands for the mean square radius of the proton density distribution and the factor 0.64 accounts for the finite size of the proton.

Three indicators are commonly used to facilitate the quantitative comparison of the experimental results with those from theoretical calculations. The first is differential meansquare charge radius,²

$$\delta \langle r^2 \rangle^{N,N'} = \langle r^2 \rangle (N) - \langle r^2 \rangle (N') = r_{\rm ch}^2(N) - r_{\rm ch}^2(N'), \quad (3)$$

where N' is the neutron number of the reference nucleus.

The second one is the
$$\xi_{\text{even}}$$
 indicator

$$\xi_{\text{even}} = \frac{\delta \langle r^2 \rangle^{126, 126}}{\delta \langle r^2 \rangle^{126, 124}},\tag{4}$$

introduced in Ref. [8,66]. It provides a quantitative measure of the change of the slope (i.e., $\delta \langle r^2 \rangle^{N,126} / \delta N$) of differential charge radii as a function of neutron number N at N = 126. The applicability of ξ_{even} is restricted by the limited availability of the data for the N = 128 isotones because for $84 \leq Z \leq$ 88 they have half-lives ($t_{1/2}$) < 300 μ s [98] which limits the potential for laser spectroscopy measurements. Thus, in these cases the ξ_{even} indicator is replaced by

$$\xi_{\text{even}}^* = \frac{2}{N_0 - 126} \frac{\delta \langle r^2 \rangle^{N_0, 126}}{\delta \langle r^2 \rangle^{126, 124}},\tag{5}$$

where N_0 is the lowest even neutron number at N > 126 with measured isotopic shift: $N_0 = 132$ for $_{84}$ Po [6,99], $_{85}$ At [100], $_{86}$ Rn [90,101], $_{87}$ Fr [102–104], $_{88}$ Ra [105], and $N_0 = 138$ for 89 Ac [106]. For the $_{82}$ Pb and $_{83}$ Bi isotopes, the data for the nuclei with N = 124, 126, 128 were taken from [78] and [8], respectively. Note that for the Bi and Pb isotopes, for which the N = 128 data are available, $\frac{2}{N_0-126} \delta \langle r^2 \rangle^{N_0, 126} \approx$ $\delta \langle r^2 \rangle^{128,126}$ ($N_0 = 130$ for Bi and $N_0 = 132$ for Pb) since differential radii increase nearly linearly for the N > 126 nuclei under study.

The third is the three-point indicator

$$\Delta \langle r^2 \rangle^{(3)}(N) = \frac{1}{2} [\langle r^2 \rangle (N-1) + \langle r^2 \rangle (N+1) - 2 \langle r^2 \rangle (N)]$$

= $\frac{1}{2} [r_{ch}^2 (N-1) + r_{ch}^2 (N+1) - 2r_{ch}^2 (N)]$ (6)

which quantifies OES in charge radii.

²This quantity is frequently written as a function of mass number *A*. However, we prefer to define it as a function of neutron number *N* since this allows to see the behavior of the $\delta \langle r^2 \rangle^{N,N'}$ curves at neutron shell closures for different isotopic chains.

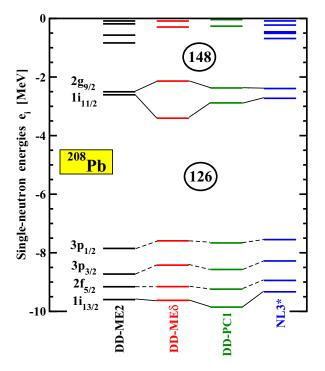


FIG. 8. The energies of neutron single-particle states at spherical shape in ²⁰⁸Pb obtained in the calculations without pairing with the indicated CEDFs. Solid and dashed connecting lines are used for positive- and negative-parity states. Spherical gaps are indicated.

C. The kink in charge radii and its relation to underlying single-particle structure and pairing

The differential charge radii of the Pb and Hg isotopes are shown in Fig. 7. One can see that all of the employed CEDFs generate a kink at N = 126 and that the best description is provided by the CEDF DD-ME2. Thus, it is important to understand which physical features determine the differences between the functionals. For that we look at the energies of the neutron single-particle states and their occupation probabilities.

The energies of neutron single-particle states obtained in the ²⁰⁸Pb nucleus with the employed CEDFs are shown in Fig. 8. One can see close similarities in the predictions of the energies and relative positions of the $2f_{5/2}$, $3p_{3/2}$, and $3p_{1/2}$ states occupied in the $N \leq 126$ nuclei. In contrast, the differences are more pronounced for the $1i_{11/2}$ and $2g_{9/2}$ orbitals located above the N = 126 shell closure. In all functionals, the $1i_{11/2}$ orbital is the lowest in energy³ but the energy gap between these two orbitals strongly depends on the functional. It is smallest in DD-ME2, gets larger in NL3* and DD-PC1, and becomes extremely large in DD-ME δ . Because of this feature, and the fact that the kink in charge radii at N = 126is defined by the interplay of the occupation of these two orbitals, we focus our discussion on the N > 126 nuclei.

Let us analyze the slope of differential radii defined as $\delta \langle r^2 \rangle^{N,N'} / \delta N$. Note that in such an analysis we consider only even-even nuclei. The results of the calculations without pairing indicate that this slope is almost the same for $N < 126^4$ and N > 126 nuclei when only the $2g_{9/2}$ states are occupied above N = 126 [see Fig. 7(a) for Pb isotopes and Fig. 7(b) for Hg isotopes]. As a consequence, there would be either no kink or a very small kink in the charge radii at N = 126. However, the situation drastically changes when only $1i_{11/2}$ states are occupied above N = 126. This leads to a substantial increase of the $\delta \langle r^2 \rangle^{N,N'} / \delta N$ slope and as a result to a creation of large kink in the charge radii at N = 126. This is related to the fact that the neutron $1i_{11/2}$ orbital is the n = 1orbital which overlaps more strongly with the majority of the proton orbitals than the n = 2 neutron $2g_{9/2}$ orbital [5]. As a consequence, it provides a larger pull of the $1i_{11/2}$ neutron states on proton orbitals via the symmetry energy. This is despite the fact that in ²⁰⁸Pb the rms radius of the neutron $1i_{11/2}$ orbital (for example, $r_{ch} = 6.4131$ fm in DD-ME2) is smaller than that of the neutron $2g_{9/2}$ one (for example, $r_{\rm ch} = 7.0227$ fm in DD-ME2) by ≈ 0.6 fm in all employed CEDFs.

The inclusion of pairing modifies the situation in the N > 126 nuclei in such a way that both of these orbitals become partially occupied [see Fig. 9(a)]. Note that we consider a cumulative occupation probability v_{state}^2 which provides information on the filling of a given *j* subshell: v_{state}^2 could take any value between 0 (unoccupied subshell) and 2j + 1 (fully occupied *j* subshell). Pairing also leads to a partial occupation of the single-particle states located above the N = 148 gap (see Fig. 8), but their occupation probabilities are relatively small because of the presence of this gap. Thus, for the sake of simplicity we focus our discussion on the interplay of the occupation of the $2g_{9/2}$ and $1i_{11/2}$ states and the consequences of this interplay on the $\delta \langle r^2 \rangle^{N,N'} / \delta N$ slope.

The large energy gap of 1.27 MeV between the $2g_{9/2}$ and $1i_{11/2}$ states in the DD-ME δ functional (see Fig. 8) is responsible for a predominant occupation of the lower lying $1i_{11/2}$ states [see Fig. 9(a)]. Considering the N = 134 nucleus as an example, the eight neutrons outside of the N = 126 shell closure are located almost entirely in the $1i_{11/2}$ subshell ($v_{1i_{11/2}}^2 \approx$ 7.1) with only a small portion occupying $2g_{9/2}$ ($v_{2g_{9/2}}^2 \approx 0.5$).

This leads to a large $\delta \langle r^2 \rangle^{N,N'} / \delta N$ slope (see Fig. 7). Note that this slope is the largest among the considered functionals and it is not far away from the one obtained in the calculations without pairing, when only the $1i_{11/2}$ states are occupied in the nuclei with N > 126 (see Fig. 7). The reduction of the gap between the $2g_{9/2}$ and $1i_{11/2}$ orbitals in the DD-PC1, NL3* and, especially, DD-ME2 functionals [see Figs. 8 and 9(b)] is responsible for a decrease of the difference in the occupation of these orbitals (see Fig. 9). For these three functionals, the eight neutrons outside of the N = 126 shell closure in the N = 134 nucleus are still located predominantly in the $1i_{11/2}$ subshell

³The order of these two orbitals is inverted in the majority of nonrelativistic functionals (see Refs. [3,5]) and in many of them this creates a problem in the description of the kink in charge radii at N = 126.

⁴The averaged slopes for the N < 126 nuclei are almost the same in the calculations with and without pairing (see Ref. [92] for details).

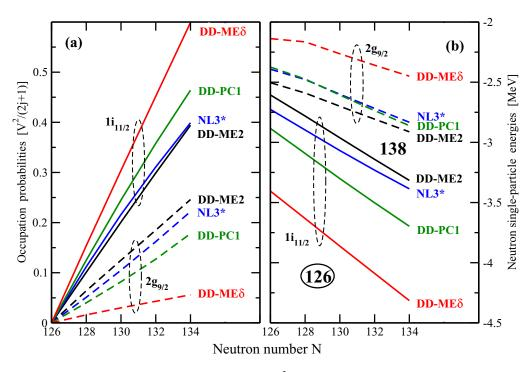


FIG. 9. (a) The evolution of the cumulative occupation probabilities v_{state}^2 of the neutron $2g_{9/2}$ and $1i_{11/2}$ orbitals as a function of neutron number in the $N \ge 126$ Pb nuclei for the indicated CEDFs. (b) The evolution of the energies of these single-particle states as a function of neutron number. Note that both types of physical quantities are calculated in canonical basis. The neutron shell closure at N = 126 and the energy gap between the $2g_{9/2}$ and $1i_{11/2}$ orbitals at N = 138 are indicated. Note that this figure is based on the results of the calculations of even-even nuclei. Dashed ellipses envelope the states with the same structure.

 $(v_{1i_{11/2}}^2 \approx 4.7)$ but with a significant portion also found in $2g_{9/2}$ $(v_{2g_{9/2}}^2 \approx 2.5)$. This leads a reduction of the $\delta \langle r^2 \rangle^{N,N'} / \delta N$ slope as compared with the case of the DD-ME δ functional. One can see in Fig. 7 that the experimental $\delta \langle r^2 \rangle^{N,N'} / \delta N$ slope in the N > 126 nuclei is reproduced with comparable accuracy by the DD-ME2, NL3*, and DD-PC1 functionals. Note that with increasing neutron number N the single-particle states become more bound, but for a given functional, the relative energies of the $2g_{9/2}$ and $1i_{11/2}$ states change only slightly [see Fig. 9(b)]. As a consequence, the occupation probabilities of the single-particle states behave as almost linear functions of neutron number [see Fig. 9(a)].

The magnitude of the kink in charge radii at N = 126 is better quantified by the ξ_{even} and ξ_{even}^* indicators defined in Eqs. (4) and (5), respectively. Experimentally available values of these indicators (for both even-even and odd nuclei) and calculated (only for even-even nuclei) are compared in Fig. 10. Mercury is the first element below Z = 82 and only the second even-Z element for which ξ_{even} is experimentally determined; the kink in the mercury charge radii is of a similar magnitude to that of lead. Only experimental ξ^*_{even} indicators are available for Z > 83 nuclei. Note that experimental ξ_{even} and ξ^*_{even} indicators form a smooth curve which indicates that neither addition nor subtraction of proton(s) from the Z = 82nuclei affects drastically a kink in charge radii at N = 126. Figure 10 clearly shows that the best reproduction of this trend is achieved by the CEDF DD-ME2. Other functionals (including the Fayans $Fy(\Delta r)$ functional) deviate somewhat from experimental data.

This analysis clearly indicates that the evolution of charge radii with neutron and proton numbers is sensitive to the details of underlying singe-particle structure and the occupation probabilities of these states. Note that the latter depends on the

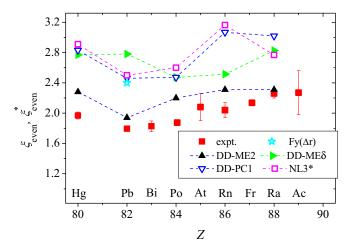


FIG. 10. Experimental and calculated ξ_{even} (for $Z \leq 83$) and ξ_{even}^* (for $Z \geq 84$) indicators. Note that the calculated results are presented only for even-even nuclei. The experimental values are determined using Eqs. (4) and (5), using data from [8,9,62,78] and the references listed in the explanation of Eq. (5), while the calculated ones are from the charge radii defined in the present paper and in Ref. [23], which is publicly available at Ref. [107]. The ξ_{even} (Pb) value for Fayans Fy(Δr) functional was extracted from the data presented in Ref. [18].

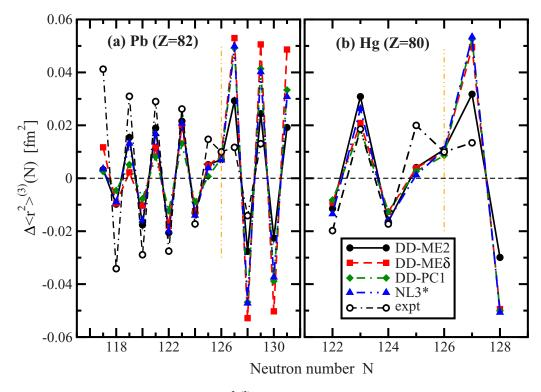


FIG. 11. Comparison of experimental and theoretical $\Delta \langle r^2 \rangle^{(3)}(N)$ values for isotopes of lead (a) and mercury (b), respectively. The EGS procedure is employed in odd-*A* nuclei. Experimental data are taken from Refs. [9,62,108]. Vertical orange dot-dot-dashed lines indicate N = 126.

type of pairing interaction employed in the calculations and its strength. It also indicates that the magnitude of the kink in charge radii at N = 126 depends on the relative balance of the occupation of the $2g_{9/2}$ and $1i_{11/2}$ orbitals. In general, the substantial occupation of the $1i_{11/2}$ orbital and the kink can be obtained even when the $2g_{9/2}$ orbital is located lower in energy than the $1i_{11/2}$ orbital (but still within its vicinity). This, for example, takes place in the nonrelativistic HFB (NR-HFB) calculations with the semirealistic M3Y-P6a interaction, the spin-orbit properties of which were modified [13] to improve the description of the charge radii of proton-magic nuclei [13–15]. However, these calculations underestimate the kink. A similar situation exists in the Skyrme DFT calculations with the SLy4mod functional presented in Ref. [5].

D. Odd-even staggering in charge radii

It was shown in Ref. [9] both in the RHB calculations with DD-ME2 and in the NR-HFB studies with semirealistic M3Y-P6a interaction that OES in charge radii is best reproduced when the EGS procedure is applied in odd-A nuclei. In contrast, the experimental OES is significantly underestimated when the LES procedure is used in odd-A nuclei in the RHB framework for all nuclei under study and for N < 126 nuclei in the NR-HFB approach. The same behavior is observed also in the results of RHB calculations with CEDFs DD-ME δ , DD-PC1, and NL3*, the results of which are shown in Fig. 11. This figure shows also that there is some dependence of the magnitude of the $\Delta \langle r^2 \rangle^{(3)}(N)$ values on the employed functional, which comes from the differences in the energies of the single-particle states and their occupations (see Figs. 8 and 9).

Particle-vibration coupling (PVC) plays a critical role in the emergence of such significant OES in charge radii because it leads to the nucleonic configuration with the blocked state corresponding to the experimental ground state (see Ref. [9] for details). Let us illustrate that with the case of the N > 126Pb nuclei. In the odd-A isotopes, the PVC coupling lowers the $2g_{9/2}$ state below the $1i_{11/2}$ state, making it the ground state despite the fact that at the mean field level (as well as in even-even nuclei) the energy of the $2g_{9/2}$ state is higher than that of the $1i_{11/2}$ state (see Fig. 5 of Ref. [95]). Although these results were obtained with NL3*, a comparable effect of PVC on relative energies of these states is expected in other functionals. However, the feasibility of such a scenario also crucially depends on the relative energies of the single-particle orbitals of interest at the mean field level. For example, if the energy gap between the $2g_{9/2}$ and $1i_{11/2}$ states is too large [like in the case of the DD-ME δ functional; see Figs. 8 and 9(b)], the impact of the PVC would most likely not be enough to make the $2g_{9/2}$ state as a ground state. This functional, however, suffers from some significant deficiencies in the Z > 82 region which probably are the consequences of the overly large energy gap between these two states. For example, it does not predict octupole deformed actinides [109] and predicts fission barriers in superheavy nuclei which are too small to make them relatively stable [110]. One has to keep in mind, however, that the interaction DD-ME δ is different from the other interactions discussed here. It is the most microscopic one among considered functionals: only four

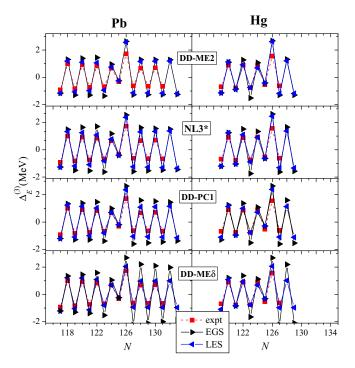


FIG. 12. Experimental and calculated odd-even staggerings in binding energies $\Delta_E^{(3)}$ of the Pb and Hg isotopes under study. The calculated results are defined for the EGS and LES procedures in odd-*A* nuclei.

parameters at the saturation density are fitted to finite nuclei and the full density dependence of the parameters is derived from *ab initio* calculations. In contrast, the other interactions contain an additional two (NL3*), four (DD-ME2), or six (DD-PC1) phenomenological parameters for the fine-tuning of the density dependence.

E. Binding energies and $\Delta_E^{(3)}$ indicators

Empirical approaches considering binding energies can help with understanding the interplay between nucleons. With the exception of the DD-ME δ functional, there is a good agreement between the calculated and the experimental binding energies for both lead and mercury isotopes. For ^{198–214}Pb and ^{201–208}Hg nuclei, the rms deviations from experiment are 1.3 and 0.6 MeV for NL3* CEDF, 1.3 and 1.1 MeV for DD-ME2, 1.8 and 2.1 MeV for DD-PC1, and 4.0 and 3.9 MeV for DD-ME δ , respectively. To highlight the odd-even staggering of binding energies along the isotopic chains, an indicator in the form of

$$\Delta_E^{(3)}(Z,N) = \frac{1}{2} [B(Z,N-1) - 2B(Z,N) + B(Z,N+1)]$$
(7)

was used. Here B(N, Z) is the binding energy for a nucleus with proton number Z and neutron number N. The odd-even staggerings in the binding energies⁵ $\Delta_E^{(3)}$ are reproduced reasonably well (see Fig. 12), especially when the LES are used in odd-A nuclei. The level of agreement is comparable with that provided by the Fayans $Fy(\Delta r)$ functionals in Ref. [17].

Figure 12 also illustrates the challenges faced by all existing theories. Polarization effects in deformation/radial density distributions and pairing depend on the blocked state in odd-A nuclei. Thus, on the one hand, the $\Delta_E^{(3)}$ indicators are distorted by incorrect polarizations effects when a wrong (as compared with experiment) state is used for the ground state of an odd-A nucleus. The related uncertainties in binding energies due to polarization effects in the pairing channel are on the level of 150 keV, and those due to deformation/radial density distribution polarization effects are more difficult to estimate but are expected typically to be less than 100 keV. On the other hand, large theoretical uncertainties in the predictions of single-particle energies (see Refs. [94–96] and Fig. 8) reveal themselves when the $\Delta_E^{(3)}$ indicators are defined using the EGS procedure in odd-A nuclei. This is especially pronounced in the calculations for the N > 126 nuclei with the DD-ME δ functional (see Fig. 12) which is characterized by a large energy gap between the $2g_{9/2}$ and $1i_{11/2}$ subshells (see Fig. 8). Comparing these uncertainties, it is safer to use the LES procedure in the definition of the $\Delta_E^{(3)}$ indicators and their association with pairing indicators (see detailed discussion in Ref. [97]). Note that the calculations somewhat overestimate experimental $\Delta_E^{(3)}$ indicators. The PVC provides additional binding (on the level of few 100 keV) to the ground states of odd-A nuclei. Thus, its inclusion into the calculations is expected to decrease the calculated $\Delta_E^{(3)}$ and, as a consequence, to improve the description of experimental data.

VII. CONCLUSION

The kink in the $\delta \langle r^2 \rangle$ systematics of the mercury isotopic chain has been analyzed considering a variety of dimensionless parameters and employed in the comparison of the results of a range of covariant energy density functionals. The results of mass measurements of ^{206–208}Hg are presented, which improve upon the precision of previously measured values. The observed Z dependence of the g factors of I = 9/2, N = 127isotones is interpreted as the result of CP2 corrections. The magnitude of the extracted neutron effective charge for ²⁰⁷Hg suggests a rapidly increasing quadrupole core polarization when moving away from the Z = 82 proton shell.

The theoretical analysis of charge radii and related indicators in the Pb and Hg isotopic chains has been performed within the RHB framework using several CEDFs characterized by different single-particle properties. This analysis supports the conclusion that the kink at N = 126 in $\delta \langle r^2 \rangle^{N,N'}$ originates from the occupation of the $\nu 1i_{11/2}$ orbital located above the N = 126 shell gap. The pairing effect does not play a critical role here since the kink is present also in the calculations without pairing. This is in contrast to nonrelativistic Skyrme and Fayans functionals, in which the pairing becomes a dominant contributor to the kink and OES [18]. However,

⁵This quantity is frequently used as a pairing indicator. However, in no way should it be considered as a clean measure of pair-

ing correlations since it is polluted by time-odd mean fields and particle-vibration coupling in odd-*A* nuclei (see detailed discussion in Ref. [97]).

the pairing plays an important role in defining the magnitude of the kink, which depends on the balance of the occupation of the $1i_{11/2}$ and $2g_{9/2}$ orbitals. This balance sensitively depends on the relative energies of these two orbitals. The DD-ME2 functional provides the best description of kinks at N = 126not only in the Pb and Hg isotopes but also in all isotopic chains for which experimental data is available. A reasonable description of OES in charge radii has been achieved with all employed functionals. This confirms a new mechanism of OES suggested in Ref. [9] which is related to the staggering in the occupation of neutron orbitals between odd and even isotopes facilitated by PVC in odd-mass nuclei.

ACKNOWLEDGMENTS

This project has received funding through the European Union's Seventh Framework Programme for Research and Technological Development under Grants Agreement No. 267194 (COFUND), No. 262010 (ENSAR), No. 289191 (LA³NET), and No. 267216 (PEGASUS). This project has received funding from the European Union's Horizon 2020 research and innovation program Grant Agreement No. 654002 (ENSAR2). This material is based upon work supported by the U.S, Department of Energy, Office of Science, Office of Nuclear Physics under Award No. DE-SC0013037, and by the Deutsche Forschungsgemeinschaft (DFG, German Research Foundation) under Germany's Excellence Strategy EXC-2094-390783311, ORIGINS. S.S. acknowledges a SB Ph.D. grant from the former Belgian Agency for Innovation by Science and Technology (IWT), now incorporated in FWO-Vlaanderen. This work was supported by the RFBR according to the research project No. 19-02-00005; the ERC Consolidator Grant No. 648381; the IUAP-Belgian State Science Policy (BRIX network P7/12), FWO-Vlaanderen (Belgium) and GOA's 10/010 and 10/05 and starting grant STG 15/031 from KU Leuven; the Science and Technology Facilities Council Consolidated Grants No. ST/F012071/1, No. ST/P003885/1, and No. ST/R004056/1, Continuation Grant No. ST/J000159/1 and Ernest Rutherford Grant No. ST/L002868/1; the Slovak Research and Development Agency, Contract No. APVV-14-0524; the French IN2P3; the BMBF (German Federal Ministry for Education and Research) Grants No. 05P12HGCI1, No. 05P15HGCIA, No. 05E18CHA, and No. 05P18HGCIA.

APPENDIX A: NUCLEAR OBSERVABLES IN THE HYPERFINE STRUCTURE

Nuclear observables were extracted from the experimentally measured hfs through the application of standard methods [90]. The substate weighted centroid v_0 and the hyperfine *a* and *b* parameters were extracted from the fitted spectra, where the shift Δv^F of the state *F* of the hyperfine multiplet from v_0 is given as

$$\Delta v^F = a \frac{K}{2} + b \frac{\frac{3}{4}K(K+1) - I(I+1)J(J+1)}{2(2I-1)(2J-1)IJ}, \quad (A1)$$

where K = [F(F+1) - I(I+1) - J(J-1)], *I* is the nuclear spin, and *J* is the atomic angular momentum. The extraction of v_0 enabled the calculation of $\delta v^{A,A'}$, the isotope

shift between A the isotope under investigation and A' a reference isotope. $\delta \langle r^2 \rangle^{A,A'}$, the change in the mean square charge radius of A with respect A' was extracted as

$$\delta \nu^{A,A'} = F_{\lambda} K(Z) \delta \langle r^2 \rangle^{A,A'} + M \times \frac{A - A'}{AA'}, \qquad (A2)$$

where for the spectroscopic transition $F_{254 \text{ nm}} = -55.36 \text{ GHz fm}^2$ [62], K(Z = 80) = 0.931 (taking into account [111,112]) is a calculable correction factor, and M is the mass shift factor representing the sum of the normal mass shift (M_{NMS}) and the specific mass shift ($M(Z = 80) = (1 \pm 0.5) \times M_{\text{NMS}}$ [62]).

The magnetic moments μ_A were calculated as

$$\mu_A = \mu_{\rm ref} \times \frac{I_A}{I_{\rm ref}} \times \frac{a_A}{a_{\rm ref}} \times (1 + {}^{\rm ref} \Delta^A), \qquad (A3)$$

where the isomer ^{199m}Hg (I = 13/2) was used as a reference nucleus with $\mu(^{199m}Hg) = -1.0147(8) \mu_N$ [113] and $a(^{199m}Hg) = -2298.3(2)$ MHz [113]. An additional correction for the hyperfine anomaly (HFA) is included for the μ values presented in Table I. Moskowitz and Lombardi [114] demonstrated that for mercury isotopes the "Bohr-Weisskopf" component ($^{A_1}\Delta^{A_2}_{BW}$) [115] is dominant, thus the "Breit-Rosenthal" component ($^{A_1}\Delta^{A_2}_{BR}$) [116] can be ignored. The following relation between the magnetic moments and the HFA, the so-called Moskowitz-Lombardi (ML) rule was used, determining $^{A_1}\Delta^{A_2}_{BW}$ [115]:

$$^{A_1}\Delta_{\rm BW}^{A_2} = \pm \alpha \times \left(\frac{1}{\mu_1} - \frac{1}{\mu_2}\right), \quad I = l \pm \frac{1}{2},$$
 (A4)

where $\alpha = 1 \times 10^{-2}$ and *l* is the orbital momentum of the last neutron. The ML rule was verified later by the microscopic theory [117]. The application of the ML rule to estimate the Bohr-Weisskopf correction of the magnetic moment of ²⁰⁷Hg is justified based on the successful reproduction of the experimental HFA by this rule for neutron single-particle states in mercury nuclei across a rather large range of masses [114].

For previously measured isotopes and isomers the maximum deviation of the experimental ${}^{A_1}\Delta_{BW}^{199}$ from the ML calculation is equal to 2×10^{-3} . Correspondingly, we conservatively estimated the error of the ML prediction for ${}^{207}\Delta_{BW}^{199}$ as 5×10^{-3} . The uncertainty of this correction was estimated based on the omitted ${}^{A_1}\Delta_{BR}^{A_2}$ correction. It was shown in [118] that ${}^{A_1}\Delta_{BR}^{A_2}$ is proportional to $\delta \langle r^2 \rangle^{A_{1,A_2}}$. Thus ${}^{207}\Delta_{BR}^{199}$ for 207 Hg can be estimated by scaling the calculated ${}^{201}\Delta_{BR}^{199}$ [119]. It should be noted that ${}^{205}\Delta_{BR}^{203}$ for thallium isotopes, calculated in [119] by solving the one-electron Dirac equation, practically coincides with that calculated in [118] by the Dirac-Fock approach. Taking into account the independence of the ${}^{A_1}\Delta_{BR}^{A_2}$ correction on the details of the atomic calculations and the uncertainty of $\delta \langle r^2 \rangle$, we estimate the uncertainty of this correction as 10%.

The spectroscopic quadrupole moments Q_s^A were calculated using the relation

$$Q_s^A = \frac{b_A}{b_{2^{01}\text{Hg}}} Q_s^{2^{01}\text{Hg}},\tag{A5}$$

where $Q_s^{201}Hg = 0.387(6)$ b (from [120]) and $b_{201}Hg = -280.107(5)$ MHz [121]. The results are presented in Table I.

APPENDIX B: MASS SPECTROMETRY METHODS

The mass measurements were performed with the ISOLTRAP mass spectrometer [122]. As described in parts above, the setup consists of four ion traps for beam preparation and mass measurements. First, a linear radio-frequency quadrupole trap was used to accumulate, cool, and bunch the quasicontinuous radioactive ion beam delivered by ISOLDE [37]. Using a pulsed drift tube, the energy of the bunched beam is then reduced from the initial 30 keV to 3.2 keV.

Ions are captured by the Multi-Reflection Time-of-Flight Mass Spectrometer/Mass Separator (MR-ToF MS) [38] using the in-trap lift electrode [123], following this, they undergo a certain number of revolutions in-between the mirror electrodes of the device. Here, the time of flight is given as $t = a\sqrt{m} + b$, where *a* and *b* are device-dependent parameters. Due to the mass dependence of the trapped ions moving at the same kinetic energy, the different isobaric species separate in time-of-flight. In mass spectrometry mode, the MR-ToF MS can be used to determine the mass of the ion of interest by using well known reference masses to account for the calibration parameters *a* and *b*. This is done by expressing the mass *m* using the so-called C_{TaF} value [40]:

$$m^{1/2} = C_{ToF} \left(m_1^{1/2} - m_2^{1/2} \right) + \frac{1}{2} \left(m_1^{1/2} + m_2^{1/2} \right), \qquad (B1)$$

where m_1 , m_2 and t_1 , t_2 are the masses and times of flight of the two reference species, respectively, and $C_{ToF} = (2t - t_1 - t_1)$

- N. Tajima, P. Bonche, H. Flocard, P. H. Heenen, and M. S. Weiss, Self-consistent calculation of charge radii of Pb isotopes, Nucl. Phys. A 551, 434 (1993).
- [2] M. Sharma, G. Lalazissis, and P. Ring, Anomaly in the charge radii of Pb isotopes, Phys. Lett. B 317, 9 (1993).
- [3] P.-G. Reinhard and H. Flocard, Nuclear effective forces and isotope shifts, Nucl. Phys. A 584, 467 (1995).
- [4] S. Fayans, S. Tolokonnikov, E. Trykov, and D. Zawischa, Nuclear isotope shifts within the local energy-density functional approach, Nucl. Phys. A 676, 49 (2000).
- [5] P. M. Goddard, P. D. Stevenson, and A. Rios, Charge Radius Isotope Shift Across the N = 126 Shell Gap, Phys. Rev. Lett. **110**, 032503 (2013).
- [6] T. E. Cocolios, W. Dexters, M. D. Seliverstov, A. N. Andreyev, S. Antalic, A. E. Barzakh, B. Bastin, J. Buscher, I. G. Darby, D. V. Fedorov, V. N. Fedosseyev, K. T. Flanagan, S. Franchoo, S. Fritzsche, G. Huber, M. Huyse, M. Keupers, U. Koster, Y. Kudryavtsev, E. Mane, B. A. Marsh, P. L. Molkanov, R. D. Page, A. M. Sjoedin, I. Stefan, J. VandeWalle, P. VanDuppen, M. Venhart, S. G. Zemlyanov, M. Bender, and P. H. Heenen, Early Onset of Ground State Deformation in Neutron Deficient Polonium Isotopes, Phys. Rev. Lett. **106**, 052503 (2011).
- [7] G. J. Farooq-Smith, T. E. Cocolios, J. Billowes, M. L. Bissell, I. Budinčević, T. Day Goodacre, R. P. de Groote, V. N. Fedosseev, K. T. Flanagan, S. Franchoo, R. F. Garcia Ruiz,

 t_2)/[2($t_1 - t_2$)]. An example of a time-of-flight spectrum is presented in Figs. 2(b) and 2(c).

In mass-separation mode, the MR-ToF MS selectively ejects the ions of interest towards the Penning traps located downstream of the setup. In the so-called preparation Penning trap, the ions are captured and cooled using a mass-selective buffer-gas method to improve beam emittance [124] and to further reduce contamination. Subsequently, the ions are ejected and recaptured in the precision Penning trap in which the high precision mass measurement is performed. In the present measurement, this is achieved by employing the timeof-flight ion cyclotron resonance (ToF-ICR) technique, which determines the cyclotron frequency of the trapped ions by scanning the frequency of an applied quadrupolar electric field [125]. This frequency can be written as $\omega_c = \frac{qB}{m}$, where q is the electric charge of the ion, B is the magnetic field, and *m* is the ion mass. By performing cross-reference measurements with known mass calibrants, the mass m of the ion of interest can be extracted by comparing its cyclotron frequency with that of a well-known mass. Expressed as a frequency ratio

$$R = \frac{\omega_{c,\text{ref}}}{\omega_c} = \frac{m}{m_{\text{ref}}},\tag{B2}$$

the magnetic field and the charge cancel out. For the atomic mass, the electron mass is added to the measured ion mass. The ionization energy is negligible.

Expressing the ion masses in MR-ToF MS and ToF-ICR measurements via the C_{ToF} value and the frequency ratio R, respectively, facilitates an easy recalculation of the mass of interest in case one of the employed reference masses is measured more precisely in the future.

H. Heylen, R. Li, K. M. Lynch, B. A. Marsh, G. Neyens, R. E. Rossel, S. Rothe, H. H. Stroke, K. D. A. Wendt *et al.*, Laser and decay spectroscopy of the short-lived isotope ²¹⁴Fr in the vicinity of the N = 126 shell closure, Phys. Rev. C **94**, 054305 (2016).

- [8] A. E. Barzakh, D. V. Fedorov, V. S. Ivanov, P. L. Molkanov, F. V. Moroz, S. Y. Orlov, V. N. Panteleev, M. D. Seliverstov, and Y. M. Volkov, Shell effect in the mean square charge radii and magnetic moments of bismuth isotopes near N = 126, Phys. Rev. C 97, 014322 (2018).
- [9] T. Day Goodacre, A. V. Afanasjev, A. E. Barzakh, B. A. Marsh, S. Sels, P. Ring, H. Nakada, A. N. Andreyev, P. Van Duppen, N. A. Althubiti, B. Andel, D. Atanasov, J. Billowes, K. Blaum, T. E. Cocolios, J. G. Cubiss, G. J. Farooq-Smith, D. V. Fedorov, V. N. Fedosseev, K. T. Flanagan *et al.*, Laser Spectroscopy of Neutron-Rich^{207,208}Hg Isotopes: Illuminating the Kink and Odd-Even Staggering in Charge Radii across the N = 126 Shell Closure, Phys. Rev. Lett. **126**, 032502 (2021).
- [10] W. Myers and K.-H. Schmidt, An update on droplet-model charge distributions, Nucl. Phys. A 410, 61 (1983).
- [11] R. C. Thompson, A. Hanser, K. Bekk, G. Meisel, and D. Frölich, High resolution measurements of isotope shifts in lead, Z. Phys. A 305, 89 (1982).
- [12] M. M. Sharma, G. Lalazissis, J. König, and P. Ring, Isospin Dependence of the Spin-Orbit Force and

Effective Nuclear Potentials, Phys. Rev. Lett. **74**, 3744 (1995).

- [13] H. Nakada, Further evidence for three-nucleon spin-orbit interaction in isotope shifts of nuclei with magic proton numbers, Phys. Rev. C 92, 044307 (2015).
- [14] H. Nakada and T. Inakura, Effects of three-nucleon spin-orbit interaction on isotope shifts of Pb nuclei, Phys. Rev. C 91, 021302(R) (2015).
- [15] H. Nakada, Irregularities in nuclear radii at magic numbers, Phys. Rev. C 100, 044310 (2019).
- [16] S. Fayans, E. Trykov, and D. Zawischa, Influence of effective spin-orbit interaction on the collective states of nuclei, Nucl. Phys. A 568, 523 (1994).
- [17] P.-G. Reinhard and W. Nazarewicz, Toward a global description of nuclear charge radii: Exploring the Fayans energy density functional, Phys. Rev. C 95, 064328 (2017).
- [18] C. Gorges, L. V. Rodriguez, D. L. Balabanski, M. L. Bissell, K. Blaum, B. Cheal, R. F. GarciaRuiz, G. Georgiev, W. Gins, H. Heylen, A. Kanellakopoulos, S. Kaufmann, M. Kowalska, V. Lagaki, S. Lechner, B. Maass, S. Malbrunot-Ettenauer, W. Nazarewicz, R. Neugart, G. Neyens, W. Nortershauser, P. G. Reinhard, S. Sailer, R. Sanchez, S. Schmidt, L. Wehner, C. Wraith, L. Xie, Z. Y. Xu, X. F. Yang, and D. T. Yordanov, Laser Spectroscopy of Neutron-Rich Tin Isotopes: A Discontinuity in Charge Radii across the N = 82 Shell Closure, Phys. Rev. Lett. **122**, 192502 (2019).
- [19] G. A. Lalazissis, S. Karatzikos, R. Fossion, D. P. Arteaga, A. V. Afanasjev, and P. Ring, The effective force NL3 revisited, Phys. Lett. B 671, 36 (2009).
- [20] T. Nikšić, D. Vretenar, and P. Ring, Relativistic nuclear energy density functionals: Adjusting parameters to binding energies, Phys. Rev. C 78, 034318 (2008).
- [21] G. A. Lalazissis, T. Nikšić, D. Vretenar, and P. Ring, New relativistic mean-field interaction with density-dependent meson-nucleon couplings, Phys. Rev. C 71, 024312 (2005).
- [22] X. Roca-Maza, X. Viñas, M. Centelles, P. Ring, and P. Schuck, Relativistic mean-field interaction with density-dependent meson-nucleon vertices based on microscopical calculations, Phys. Rev. C 84, 054309 (2011).
- [23] S. E. Agbemava, A. Afanasjev, D. Ray, and P. Ring, Global performance of covariant energy density functionals: Ground state observables of even-even nuclei and the estimate of theoretical uncertainties, Phys. Rev. C 89, 054320 (2014).
- [24] A. V. Afanasjev and S. E. Agbemava, Covariant energy density functionals: Nuclear matter constraints and global ground state properties, Phys. Rev. C 93, 054310 (2016).
- [25] R. Catherall, W. Andreazza, M. Breitenfeldt, A. Dorsival, G. Focker, T. Gharsa, G. T.J., J.-L. Grenard, F. Locci, P. Martins, S. Marzari, J. Schipper, A. Shornikov, and T. Stora, The ISOLDE facility, J. Phys. G: Nucl. Part. Phys. 44, 094002 (2017).
- [26] B. A. Marsh, T. Day Goodacre, S. Sels, Y. Tsunoda, B. Andel, A. N. Andreyev, N. A. Althubiti, D. Atanasov, A. E. Barzakh, J. Billowes, K. Blaum, T. E. Cocolios, J. G. Cubiss, J. Dobaczewski, G. J. Farooq-Smith, D. V. Fedorov, V. N. Fedosseev, K. T. Flanagan, L. P. Gaffney, L. Ghys *et al.*, Characterization of the shape-staggering effect in mercury nuclei, Nat. Phys. 14, 1163 (2018).
- [27] S. Sels, T. Day Goodacre, B. A. Marsh, A. Pastore, W. Ryssens, Y. Tsunoda, N. Althubiti, B. Andel, A. N. Andreyev, D. Atanasov, A. E. Barzakh, M. Bender, J. Billowes, K.

Blaum, T. E. Cocolios, J. G. Cubiss, J. Dobaczewski, G. J. Farooq-Smith, D. V. Fedorov, V. N. Fedosseev *et al.*, Shape staggering of midshell mercury isotopes from in-source laser spectroscopy compared with density-functional-theory and Monte Carlo shell-model calculations, Phys. Rev. C **99**, 044306 (2019).

- [28] O. Kofoed-Hansen and K. O. Nielsen, Short-lived krypton isotopes and their daughter substances, Phys. Rev. 82, 96 (1951).
- [29] Y. Blumenfeld, T. Nilsson, and P. Van Duppen, Facilities and methods for radioactive ion beam production, Phys. Scr. T152, 014023 (2013).
- [30] G. D. Alkhazov, A. E. Barzakh, V. P. Denisov, K. A. Mezilev, Y. N. Novikov, V. N. Panteleyev, A. V. Popov, E. P. Sudentas, V. S. Letokhov, V. I. Mishin, V. N. Fedoseyev, S. V. Andreyev, D. S. Vedeneyev, and A. D. Zyuzikov, A new highly efficient method of atomic spectroscopy for nuclides far from stability, Nucl. Instrum. Methods Phys. Res., Sect. B 69, 517 (1992).
- [31] B. A. Marsh, B. Andel, A. N. Andreyev, S. Antalic, D. Atanasov, A. E. Barzakh, B. Bastin, C. Borgmann, L. Capponi, T. E. Cocolios, T. Day Goodacre, M. Dehairs, X. Derkx, H. De Witte, D. V. Fedorov, V. N. Fedosseev, G. J. Focker, D. A. Fink, K. T. Flanagan, S. Franchoo *et al.*, New developments of the in-source spectroscopy method at RILIS/ISOLDE, Nucl. Instrum. Methods Phys. Res., Sect. B **317**, 550 (2013).
- [32] J. Lettry, R. Catherall, G. Cyvoct, P. Drumm, A. Evensen, M. Lindroos, O. Jonsson, E. Kugler, J. Obert, J. Putaux, J. Sauvage, K. Schindl, H. Ravn, and E. Wildner, Release from ISOLDE molten metal targets under pulsed proton beam conditions, Nucl. Instrum. Methods Phys. Res., Sect. B 126, 170 (1997).
- [33] T. Day Goodacre, J. Billowes, R. Catherall, T. E. Cocolios, B. Crepieux, D. V. Fedorov, V. Fedosseev, L. P. Gaffney, T. Giles, A. Gottberg, K. M. Lynch, B. A. Marsh, T. M. Mendonça, J. P. Ramos, R. E. Rossel, S. Rothe, S. Sels, C. Sotty, T. Stora, C. Van Beveren *et al.*, Blurring the boundaries between ion sources: The application of the RILIS inside a FEBIAD type ion source at ISOLDE, Nucl. Instrum. Methods Phys. Res., Sect. B **376**, 39 (2016).
- [34] V. Fedosseev, K. Chrysalidis, T. Day Goodacre, B. Marsh, S. Rothe, C. Seiffert, and K. Wendt, Ion beam production and study of radioactive isotopes with the laser ion source at ISOLDE, J. Phys. G: Nucl. Part. Phys. 44, 084006 (2017).
- [35] V. Letokhov, Laser Photoionization Spectroscopy, 1st ed. (Academic, London, 1987), p. 357.
- [36] T. Day Goodacre, J. Billowes, K. Chrysalidis, D. V. Fedorov, V. N. Fedosseev, B. A. Marsh, P. L. Molkanov, R. E. Rossel, S. Rothe, C. Seiffert, and K. D. A. Wendt, RILIS-ionized mercury and tellurium beams at ISOLDE CERN, Hyperfine Interact. 238, 41 (2017).
- [37] F. Herfurth, J. Dilling, A. Kellerbauer, G. Bollen, S. Henry, H. J. Kluge, E. Lamour, D. Lunney, R. B. Moore, C. Scheidenberger, S. Schwarz, G. Sikler, and J. Szerypo, A linear radiofrequency ion trap for accumulation, bunching, and emittance improvement of radioactive ion beams, Nucl. Instrum. Methods Phys. Res., Sect. A 469, 254 (2001).
- [38] R. Wolf, F. Wienholtz, D. Atanasov, D. Beck, K. Blaum, C. Borgmann, F. Herfurth, M. Kowalska, S. Kreim, Y. A. Litvinov, D. Lunney, V. Manea, D. Neidherr, M. Rosenbusch, L. Schweikhard, J. Stanja, and K. Zuber, ISOLTRAP's multi-reflection time-of-flight mass separator/spectrometer, Int. J. Mass Spectrom. 349-350, 123 (2013).

- [39] R. N. Wolf, D. Beck, K. Blaum, C. Böhm, C. Borgmann, M. Breitenfeldt, F. Herfurth, A. Herlert, M. Kowalska, S. Kreim, D. Lunney, S. Naimi, D. Neidherr, M. Rosenbusch, L. Schweikhard, J. Stanja, F. Wienholtz, and K. Zuber, On-line separation of short-lived nuclei by a multi-reflection time-offlight device, Nucl. Instrum. Methods Phys. Res., Sect. A 686, 82 (2012).
- [40] F. Wienholtz, D. Beck, K. Blaum, C. Borgmann, M. Breitenfeldt, R. B. Cakirli, S. George, F. Herfurth, J. D. Holt, M. Kowalska, S. Kreim, D. Lunney, V. Manea, J. Menéndez, D. Neidherr, M. Rosenbusch, L. Schweikhard, A. Schwenk, J. Simonis, J. Stanja *et al.*, Masses of exotic calcium isotopes pin down nuclear forces, Nature (London) **498**, 346 (2013).
- [41] R. N. Wolf, D. Beck, K. Blaum, C. Böhm, C. Borgmann, M. Breitenfeldt, N. Chamel, S. Goriely, F. Herfurth, M. Kowalska, S. Kreim, D. Lunney, V. Manea, E. Minaya Ramirez, S. Naimi, D. Neidherr, M. Rosenbusch, L. Schweikhard, J. Stanja, F. Wienholtz *et al.*, Plumbing Neutron Stars to New Depths with the Binding Energy of the Exotic Nuclide ⁸²Zn, Phys. Rev. Lett. **110**, 041101 (2013).
- [42] S. Lukić, F. Gevaert, A. Kelić, M. Ricciardi, K. Schmidt, and O. Yordanov, Systematic comparison of ISOLDE-SC yields with calculated in-target production rates, Nucl. Instrum. Methods Phys. Res., Sect. A 565, 784 (2006).
- [43] D. A. Fink, T. E. Cocolios, A. N. Andreyev, S. Antalic, A. E. Barzakh, B. Bastin, D. V. Fedorov, V. N. Fedosseev, K. T. Flanagan, L. Ghys, A. Gottberg, M. Huyse, N. Imai, T. Kron, N. Lecesne, K. M. Lynch, B. A. Marsh, D. Pauwels, E. Rapisarda, S. D. Richter, R. E. Rossel, S. Rothe, M. D. Seliverstov, A. M. Sjodin, C. Van Beveren, P. Van Duppen, and K. D.A. Wendt, In-Source Laser Spectroscopy with the Laser Ion Source and Trap: First Direct Study of the Ground-State Properties of ^{217,219}Po, Phys. Rev. X 5, 011018 (2015).
- [44] D. A. Fink, S. D. Richter, K. Blaum, R. Catherall, B. Crepieux, V. N. Fedosseev, A. Gottberg, T. Kron, B. A. Marsh, C. Mattolat, S. Raeder, R. E. Rossel, S. Rothe, F. Schwellnus, M. D. Seliverstov, M. Sjödin, T. Stora, P. Suominen, and K. D. A. Wendt, On-line implementation and first operation of the Laser Ion Source and Trap at ISOLDE/CERN, Nucl. Instrum. Methods Phys. Res., Sect. B 344, 83 (2015).
- [45] L. Penescu, R. Catherall, J. Lettry, and T. Stora, Development of high efficiency Versatile Arc Discharge Ion Source at CERN ISOLDE, Rev. Sci. Instrum. 81, 02A906 (2010).
- [46] Y. Tall, S. Cormon, M. Fallot, Y. Foucher, A. Guertin, T. Kirchner, L. Zanini, M. Andersson, K. Berg, H. Frånberg, F. Gröschel, E. Manfrin, W. Wagner, M. Wohlmuther, P. Everaerts, U. Köster, H. Ravn, E. Noah Messomo, C. Jost, and Y. Kojima, Volatile Elements Production Rates in a Proton-Irradiated Molten Lead-Bismuth Target, in *International Conference on Nuclear Data for Science and Technology ND2007* (EDP Sciences, Les Ulis, France, 2007).
- [47] J. Rodríguez-Sánchez, J. Benlliure, I. Vidaña, H. Lenske, C. Scheidenberger, J. Vargas, H. Alvarez-Pol, J. Atkinson, T. Aumann, Y. Ayyad, S. Beceiro-Novo, K. Boretzky, M. Caamaño, E. Casarejos, D. Cortina-Gil, P. Díaz Fernández, A. Estrade, H. Geissel, E. Haettner, A. Kelić-Heil *et al.*, Study of Δ excitations in medium-mass nuclei with peripheral heavy ion charge-exchange reactions, Phys. Lett. B **807**, 135565 (2020).
- [48] B. Jonson, O. Nielsen, L. Westgaard, and J. Zylicz, The decay ²⁰⁷Hg to ²⁰⁷Tl, in 4th International Conference on

Nuclei Far from Stability (Helsingør, Denmark, 1981), pp. 640–643.

- [49] J.-J. Gaimard and K.-H. Schmidt, A reexamination of the abrasion-ablation model for the description of the nuclear fragmentation reaction, Nucl. Phys. A 531, 709 (1991).
- [50] A. Junghans, M. de Jong, H.-G. Clerc, A. Ignatyuk, G. Kudyaev, and K.-H. Schmidt, Projectile-fragment yields as a probe for the collective enhancement in the nuclear level density, Nucl. Phys. A 629, 635 (1998).
- [51] A. Ferrari, P. R. Sala, A. Fasso, and J. Ranft, FLUKA: A multiparticle transport code, CERN Technical Report No. CERN-2005-010, 2005.
- [52] T. Böhlen, F. Cerutti, M. Chin, A. Fassò, A. Ferrari, P. Ortega, A. Mairani, P. Sala, G. Smirnov, and V. Vlachoudis, The FLUKA code: Developments and challenges for high energy and medical applications, Nucl. Data Sheets 120, 211 (2014).
- [53] S. Agostinelli, J. Allison, K. Amako, J. Apostolakis, H. Araujo, P. Arce, M. Asai, D. Axen, S. Banerjee, G. Barrand, F. Behner, L. Bellagamba, J. Boudreau, L. Broglia, A. Brunengo, H. Burkhardt, S. Chauvie, J. Chuma, R. Chytracek, G. Cooperman *et al.*, Geant4—a simulation toolkit, Nucl. Instrum. Methods Phys. Res., Sect. A **506**, 250 (2003).
- [54] J. Allison, K. Amako, J. Apostolakis, P. Arce, M. Asai, T. Aso, E. Bagli, A. Bagulya, S. Banerjee, G. Barrand, B. Beck, A. Bogdanov, D. Brandt, J. Brown, H. Burkhardt, P. Canal, D. Cano-Ott, S. Chauvie, K. Cho, G. Cirrone *et al.*, Recent developments in Geant4, Nucl. Instrum. Methods Phys. Res., Sect. A 835, 186 (2016).
- [55] F. H. Garcia, C. Andreoiu, and P. Kunz, Calculation of in-target production rates for isotope beam production at TRI-UMF, Nucl. Instrum. Methods Phys. Res., Sect. B 412, 174 (2017).
- [56] A. Koning and D. Rochman, Modern nuclear data evaluation with the TALYS code system, Nucl. Data Sheets 113, 2841 (2012).
- [57] OriginLab, manual, 15.5.3 Theory of Nonlinear Curve Fitting.
- [58] K. Levenberg, A method for the solution of certain non-linear problems in least squares, Q. Appl. Math. 2, 164 (1944).
- [59] D. Marquardt, An algorithm for least-squares estimation of nonlinear parameters, J. Soc. Ind. Appl. Math. 11, 431 (1963).
- [60] W. Gins, R. P. de Groote, M. L. Bissell, C. Granados Buitrago, R. Ferrer, K. M. Lynch, G. Neyens, and S. Sels, Analysis of counting data: Development of the SATLAS Python package, Comput. Phys. Commun. 222, 286 (2018).
- [61] R. Brun and F. Rademakers, ROOT An object oriented data analysis framework, Nucl. Instrum. Methods Phys. Res., Sect. A 389, 81 (1997).
- [62] G. Ulm, S. K. Bhattacherjee, P. Dabkiewicz, G. Huber, H. J. Kluge, T. Kühl, H. Lochmann, E. W. Otten, K. Wendt, S. A. Ahmad, W. Klempt, and R. Neugart, Isotope shift of ¹⁸²Hg and an update of nuclear moments and charge radii in the isotope range ¹⁸¹Hg – ²⁰⁶Hg, Z. Phys. A **325**, 247 (1986).
- [63] J. Bonn, G. Huber, H. J. Kluge, and E. W. Otten, Spins, moments and charge radii in the isotopic series ¹⁸¹Hg-¹⁹¹Hg, Z. Phys. A 276, 203 (1976).
- [64] T. L. Tang, B. P. Kay, C. R. Hoffman, J. P. Schiffer, D. K. Sharp, L. P. Gaffney, S. J. Freeman, M. R. Mumpower, A. Arokiaraj, E. F. Baader, P. A. Butler, W. N. Catford, G. de Angelis, F. Flavigny, M. D. Gott, E. T. Gregor, J. Konki, M. Labiche, I. H. Lazarus, P. T. MacGregor *et al.*, First

- [65] P. Dabkiewicz, Laserspektroskopische bestimmung der formisomerie in ¹⁸⁵Hg und der isotopieverschiebung von ²⁰⁶Hg, Ph.D. thesis, The Johannes Gutenberg University of Mainz, 1980, Chaps. 6 and 7.
- [66] T. Day Goodacre, Developments of the ISOLDE RILIS for Radioactive Ion Beam Production and the Results Of Their Application in the Study of Exotic Mercury Isotopes, Ph.D. thesis, The University of Manchester, 2016, Chap. 11.
- [67] M. Wang, W. Huang, F. Kondev, G. Audi, and S. Naimi, The AME 2020 atomic mass evaluation (II). Tables, graphs and references*, Chin. Phys. C 45, 030003 (2021).
- [68] P. Kauranen, Alpha branching in the decay of ²¹⁰Pb and ²¹⁰Bi. a new mercury isotope ²⁰⁶Hg, Ann. Acad. Sci. Fenn., Ser. A VI 96, 30 (1962).
- [69] S. George, S. Baruah, B. Blank, K. Blaum, M. Breitenfeldt, U. Hager, F. Herfurth, A. Herlert, A. Kellerbauer, H.-J. Kluge, M. Kretzschmar, D. Lunney, R. Savreux, S. Schwarz, L. Schweikhard, and C. Yazidjian, Ramsey Method of Separated Oscillatory Fields for High-Precision Penning Trap Mass Spectrometry, Phys. Rev. Lett. 98, 162501 (2007).
- [70] L. Chen, Investigation of Stored Neutron-Rich Nuclides in the Element Range of Pt-U with the FRS-ESR Facility at 360– 400 MeV/u, Ph.D. thesis, Justus-Liebig-Universität, 2008, Chap. 4.
- [71] L. Chen, Y. A. Litvinov, W. R. Plass, K. Beckert, P. Beller, F. Bosch, D. Boutin, L. Caceres, R. B. Cakirli, J. J. Carroll, R. F. Casten, R. S. Chakrawarthy, D. M. Cullen, I. J. Cullen, B. Franzke, H. Geissel, J. Gerl, M. Gorska, G. A. Jones, A. Kishada, R. Knobel, C. Kozhuharov, S. A. Litvinov, Z. Liu, S. Mandal, F. Montes, G. Munzenberg, F. Nolden, T. Ohtsubo, Z. Patyk, Z. Podolyak, R. Propri, S. Rigby, N. Saito, T. Saito, C. Scheidenberger, M. Shindo, M. Steck, P. Ugorowski, P. M. Walker, S. Williams, H. Weick, M. Winkler, H. J. Wollersheim, and T. Yamaguchi, Schottky Mass Measurement of the ²⁰⁸Hg Isotope: Implication for the Proton-Neutron Interaction Strength around Doubly Magic ²⁰⁸Pb, Phys. Rev. Lett. **102**, 122503 (2009).
- [72] L. Chen, W. R. Plaß, H. Geissel, R. Knöbel, C. Kozhuharov, Y. A. Litvinov, Z. Patyk, C. Scheidenberger, K. Siegień-Iwaniuk, B. Sun, H. Weick, K. Beckert, P. Beller, F. Bosch, D. Boutin, L. Caceres, J. J. Carroll, D. M. Cullen, I. J. Cullen, B. Franzke *et al.*, New results on mass measurements of stored neutron-rich nuclides in the element range from Pt to U with the FRS-ESR facility at 360–400 MeV/u, Nucl. Phys. A 882, 71 (2012).
- [73] P. Fischer, S. Knauer, G. Marx, and L. Schweikhard, Nonisobaric time-of-flight correction for isobar resolving in mr-tof mass spectrometry, Int. J. Mass Spectrom. 432, 44 (2018).
- [74] C. V. K. Baba, T. Faestermann, D. B. Fossan, and D. Proetel, Magnetic Moments of the 7⁻ and 5⁻ ($\pi g_{9/2}$, $\nu g_{9/2}$) States in ²¹⁰Bi, Phys. Rev. Lett. **29**, 496 (1972).
- [75] M. R. Pearson, P. Campbell, K. Leerungnavarat, J. Billowes, I. S. Grant, M. Keim, J. Kilgallon, I. D. Moore, R. Neugart, M. Neuroth, S. Wilbert, and the ISOLDE Collaboration, Nuclear moments and charge radii of bismuth isotopes, J. Phys. G: Nucl. Part. Phys. 26, 1829 (2000).
- [76] K. Heyde, Nuclear moments as a test of shell-model and collective model descriptions of the nucleus, Hyperfine Interact. 75, 67 (1992).

- [77] A. Arima and H. Sagawa, The effect of particle-vibration coupling due to the collective 2⁺ state on the magnetic moments of Tl-isotopes, Phys. Lett. B **173**, 351 (1986).
- [78] M. Anselment, W. Faubel, S. Göring, A. Hanser, G. Meisel, H. Rebel, and G. Schatz, The odd-even staggering of the nuclear charge radii of Pb isotopes, Nucl. Phys. A 451, 471 (1986).
- [79] M. D. Seliverstov, T. E. Cocolios, W. Dexters, A. N. Andreyev, S. Antalic, A. E. Barzakh, B. Bastin, J. Buscher, I. G. Darby, D. V. Fedorov, V. N. Fedosseev, K. T. Flanagan, S. Franchoo, G. Huber, M. Huyse, M. Keupers, U. Koster, Y. Kudryavtsev, B. A. Marsh, P. L. Molkanov, R. D. Page, A. M. Sjodin, I. Stefan, P. VanDuppen, M. Venhart, and S. G. Zemlyanoy, Electromagnetic moments of odd-A^{193-203,211}Po isotopes, Phys. Rev. C **89**, 034323 (2014).
- [80] B. Pritychenko, M. Birch, B. Singh, and M. Horoi, Tables of E2 transition probabilities from the first 2⁺ states in even-even nuclei, At. Data Nucl. Data Tables **107**, 1 (2016).
- [81] A. Arima, K. Shimizu, W. Bentz, and H. Hyuga, Nuclear Magnetic Properties and Gamow-teller Transitions, in *Advances in Nuclear Physics Volume 18*, edited by J. Negele and E. Vogt (1987), pp. 1–106.
- [82] A. Arima and L. J. Huang-Lin, Magnetic dipole transitions in the vicinity of ²⁰⁸Pb, Phys. Lett. B **41**, 429 (1972).
- [83] J. Li, J. X. Wei, J. N. Hu, P. Ring, and J. Meng, Relativistic description of magnetic moments in nuclei with doubly closed shells plus or minus one nucleon, Phys. Rev. C 88, 064307 (2013).
- [84] A. Arima and H. Horie, Configuration mixing and magnetic moments of odd nuclei, Prog. Theor. Phys. 12, 623 (1954).
- [85] I. Towner, F. Khanna, and O. Häusser, Magnetic moments in N = 126 isotones and core polarisation blocking, Nucl. Phys. A **277**, 285 (1977).
- [86] H. Sagawa and A. Arima, Static and dynamic quadrupole moments of high-spin isomers in the Pb-region, Phys. Lett. B 202, 15 (1988).
- [87] G. Neyens, Nuclear magnetic and quadrupole moments for nuclear structure research on exotic nuclei, Rep. Prog. Phys. 66, 633 (2003).
- [88] D. Vretenar, A. V. Afanasjev, G. Lalazissis, and P. Ring, Relativistic Hartree-Bogoliubov theory: Static and dynamic aspects of exotic nuclear structure, Phys. Rep. 409, 101 (2005).
- [89] Y. Tian, Z. Ma, and P. Ring, A finite range pairing force for density functional theory in superfluid nuclei, Phys. Lett. B 676, 44 (2009).
- [90] E. Otten, Nuclear Radii and Moments of Unstable Isotopes, in *Treatise on Heavy Ion Science* (Springer, Boston, 1989), pp. 517–638.
- [91] D. Berdichevsky and F. Tondeur, Nuclear core densities, isotope shifts, and the parametrization of the droplet model, Z. Phys. A **322**, 141 (1985).
- [92] U. Perera, A. V. Afanasjev, and P. Ring, Charge radii in covariant density functional theory: a global view, arXiv:2108.02245 [nucl-th].
- [93] L. Bonneau, P. Quentin, and P. Möller, Global microscopic calculations of ground-state spins and parities for odd-mass nuclei, Phys. Rev. C 76, 024320 (2007).
- [94] A. V. Afanasjev and S. Shawaqfeh, Deformed onequasiparticle states in covariant density functional theory, Phys. Lett. B 706, 177 (2011).
- [95] E. V. Litvinova and A. V. Afanasjev, Dynamics of nuclear single-particle structure in covariant theory of

particle-vibration coupling: From light to superheavy nuclei, Phys. Rev. C 84, 014305 (2011).

- [96] A. V. Afanasjev and E. Litvinova, Impact of collective vibrations on quasiparticle states of open-shell odd-mass nuclei and possible interference with the tensor force, Phys. Rev. C 92, 044317 (2015).
- [97] S. Teeti and A. V. Afanasjev, Global study of separable pairing interaction in covariant density functional theory, Phys. Rev. C 103, 034310 (2021).
- [98] G. Audi, F. Kondev, M. Wang, W. Huang, and S. Naimi, The NUBASE2016 evaluation of nuclear properties, Chin. Phys. C 41, 030001 (2017).
- [99] D. Kowalewska, K. Bekk, S. Göring, A. Hanser, W. Kalber, G. Meisel, and H. Rebel, Isotope shifts and hyperfine structure in polonium isotopes by atomic-beam laser spectroscopy, Phys. Rev. A 44, R1442(R) (1991).
- [100] A. E. Barzakh, J. G. Cubiss, A. N. Andreyev, M. D. Seliverstov, B. Andel, S. Antalic, P. Ascher, D. Atanasov, D. Beck, J. Bieroń, K. Blaum, C. Borgmann, M. Breitenfeldt, L. Capponi, T. E. Cocolios, T. Day Goodacre, X. Derkx, H. De Witte, J. Elseviers, D. V. Fedorov *et al.*, Inverse odd-even staggering in nuclear charge radii and possible octupole collectivity in ^{217,218,219}At revealed by in-source laser spectroscopy, Phys. Rev. C **99**, 054317 (2019).
- [101] W. Borchers, R. Neugart, E. W. Otten, H. T. Duong, G. Ulm, and K. Wendt, Hyperfine structure and isotope shift investigations in $^{202-222}$ Rn for the study of nuclear structure beyond Z = 82, Hyperfine Interact. **34**, 25 (1987).
- [102] I. Budinčević, J. Billowes, M. L. Bissell, T. E. Cocolios, R. P. de Groote, S. De Schepper, V. N. Fedosseev, K. T. Flanagan, S. Franchoo, R. F. Garcia Ruiz, H. Heylen, K. M. Lynch, B. A. Marsh, G. Neyens, T. J. Procter, R. E. Rossel, S. Rothe, I. Strashnov, H. H. Stroke, and K. D. A. Wendt, Laser spectroscopy of francium isotopes at the borders of the region of reflection asymmetry, Phys. Rev. C 90, 014317 (2014).
- [103] A. Coc, C. Thibault, F. Touchard, H. T. Duong, P. Juncar, S. Liberman, J. Pinard, J. Lermé, J. L. Vialle, S. Büttgenbach, A. C. Mueller, and A. Pesnelle, Hyperfine structures and isotope shifts of ^{207–213,220–228}Fr: Possible evidence of octupolar deformation, Phys. Lett. B **163**, 66 (1985).
- [104] V. A. Dzuba, W. R. Johnson, and M. S. Safronova, Calculation of isotope shifts for cesium and francium, Phys. Rev. A 72, 022503 (2005).
- [105] L. W. Wansbeek, S. Schlesser, B. K. Sahoo, A. E. L. Dieperink, C. J. G. Onderwater, and R. G. E. Timmermans, Charge radii of radium isotopes, Phys. Rev. C 86, 015503 (2012).
- [106] R. Ferrer, A. Barzakh, B. Bastin, R. Beerwerth, M. Block, P. Creemers, H. Grawe, R. de Groote, P. Delahaye, X. Fléchard, S. Franchoo, S. Fritzsche, L. P. Gaffney, L. Ghys, W. Gins, C. Granados, R. Heinke, L. Hijazi, M. Huyse, T. Kron *et al.*, Towards high-resolution laser ionization spectroscopy of the heaviest elements in supersonic gas jet expansion, Nat. Commun. 8, 14520 (2017).
- [107] Mass Explorer: DFT mass tables at http://massexplorer.frib. msu.edu/content/DFTMassTables.html.

- [108] M. Anselment, K. Bekk, A. Hanser, H. Hoeffgen, G. Meisel, S. Göring, H. Rebel, and G. Schatz, Charge radii and moments of tin nuclei by laser spectroscopy, Phys. Rev. C 34, 1052 (1986).
- [109] S. E. Agbemava, A. V. Afanasjev, and P. Ring, Octupole deformation in the ground states of even-even nuclei: A global analysis within the covariant density functional theory, Phys. Rev. C 93, 044304 (2016).
- [110] S. E. Agbemava, A. V. Afanasjev, D. Ray, and P. Ring, Assessing theoretical uncertainties in fission barriers of superheavy nuclei, Phys. Rev. C 95, 054324 (2017).
- [111] G. Torbohm, B. Fricke, and A. Rosén, State-dependent volume isotope shifts of low-lying states of group-IIa and -IIb elements, Phys. Rev. A 31, 2038 (1985).
- [112] G. Fricke and K. Heilig, *Nuclear Charge Radii*, 1st ed., edited by H. Schopper, Landolt-Börnstein Group I, Elementary Particles, Nuclei and Atoms (Springer-Verlag, Berlin, 2004), Vol. 20, pp. 1–419.
- [113] R. J. Reimann and M. N. McDermott, Precision magnetic moment determinations for 43-min ^{199m}Hg and other isomers of mercury, Phys. Rev. C 7, 2065 (1973).
- [114] P. Moskowitz and M. Lombardi, Distribution of nuclear magnetization in mercury isotopes, Phys. Lett. B 46, 334 (1973).
- [115] A. Bohr and V. Weisskopf, The Influence of nuclear structure on the hyperfine structure of heavy elements, Phys. Rev. 77, 94 (1950).
- [116] J. Rosenthal and G. Breit, The isotope shift in hyperfine structure, Phys. Rev. 41, 459 (1932).
- [117] T. Fujita and A. Arima, Magnetic hyperfine structure of muonic and electronic atoms, Nucl. Phys. A 254, 513 (1975).
- [118] A.-M. Mårtensson-Pendrill, Magnetic Moment Distributions in Tl Nuclei, Phys. Rev. Lett. 74, 2184 (1995).
- [119] H. Rosenberg and H. Stroke, Effect of a diffuse nuclear charge distribution on the hyperfine-structure interaction, Phys. Rev. A 5, 1992 (1972).
- [120] J. Bieroń, P. Pyykkö, and P. Jönsson, Nuclear quadrupole moment of ²⁰¹Hg, Phys. Rev. A 71, 012502 (2005).
- [121] R. Kohler, Detection of double resonance by frequency change: Application to ²⁰¹Hg, Phys. Rev. **121**, 1104 (1961).
- [122] M. Mukherjee, D. Beck, K. Blaum, G. Bollen, J. Dilling, S. George, F. Herfurth, A. Herlert, A. Kellerbauer, H. J. Kluge, S. Schwarz, L. Schweikhard, and C. Yazidjian, Isoltrap: An on-line penning trap for mass spectrometry on short-lived nuclides, Eur. Phys. J. A 35, 1 (2008).
- [123] R. N. Wolf, G. Marx, M. Rosenbusch, and L. Schweikhard, Static-mirror ion capture and time focusing for electrostatic ion-beam traps and multi-reflection time-of-flight mass analyzers by use of an in-trap potential lift, Int. J. Mass Spectrom. **313**, 8 (2012).
- [124] G. Savard, S. Becker, G. Bollen, H.-J. Kluge, R. Moore, T. Otto, L. Schweikhard, H. Stolzenberg, and U. Wiess, A new cooling technique for heavy ions in a Penning trap, Phys. Lett. A 158, 247 (1991).
- [125] M. König, G. Bollen, H.-J. Kluge, T. Otto, and J. Szerypo, Quadrupole excitation of stored ion motion at the true cyclotron frequency, Int. J. Mass Spectrom. Ion Processes 142, 95 (1995).