Nonlinearity 35 (2022) 5903-5937

https://doi.org/10.1088/1361-6544/ac9504

A traveling wave bifurcation analysis of turbulent pipe flow

Maximilian Engel^{1,*}, Christian Kuehn² and Björn de Rijk³

¹ Department of Mathematics, Freie Universität Berlin, Arnimallee 6, 14195 Berlin, Germany

² Department of Mathematics, Technical University of Munich, Boltzmannstr. 3,
 85748 Garching B. München, Germany

³ Institute for Analysis, Karlsruhe Institute of Technology, Englerstraße 2, 76131 Karlsruhe, Germany

E-mail: maximilian.engel@fu-berlin.de, ckuehn@ma.tum.de and bjoern.rijk@kit.edu

Received 30 August 2021, revised 2 July 2022 Accepted for publication 26 September 2022 Published 13 October 2022



Abstract

Using various techniques from dynamical systems theory, we rigorously study an experimentally validated model by [Barkley *et al* 2015 *Nature* **526** 550–3], which describes the rise of turbulent pipe flow via a PDE system of reduced complexity. The fast evolution of turbulence is governed by reaction-diffusion dynamics coupled to the centerline velocity, which evolves with advection of Burgers' type and a slow relaminarization term. Applying to this model a spatial dynamics ansatz and geometric singular perturbation theory, we prove the existence of a heteroclinic loop between a turbulent and a laminar steady state and establish a cascade of bifurcations of various traveling waves mediating the transition to turbulence. The most complicated behaviour can be found in an intermediate Reynolds number regime, where the traveling waves exhibit arbitrarily long periodic-like dynamics indicating the onset of chaos. Our analysis provides a systematic mathematical approach to identifying the transition to spatio–temporal turbulent structures that may also be applicable to other models arising in fluid dynamics.

*Author to whom any correspondence should be addressed.

Recommended by Dr Reiner Lauterbach.

 $(\mathbf{\hat{H}})$

(cc)

Original content from this work may be used under the terms of the Creative Commons Attribution 3.0 licence. Any further distribution of this work must maintain attribution to the author(s) and the title of the work, journal citation and DOI.

1361-6544/22/115903+35\$33.00 © 2022 IOP Publishing Ltd & London Mathematical Society Printed in the UK

Keywords: bifurcations, heteroclinic loop, pipe flow, reaction-diffusionadvection system, traveling waves, turbulence, geometric singular perturbation theory

Mathematics Subject Classification numbers: 34D15, 35C07, 37C29, 37N10, 76D05, 76F06.

(Some figures may appear in colour only in the online journal)

1. Introduction

Understanding turbulence in fluids has been among the most challenging scientific problems for many years. Even in spatial domains with a relatively simple geometry, such as pipe flow, one has still not fully understood the transition mechanism(s) to spatio-temporal turbulence. Already back in the late 19th century, experiments of Reynolds [63] indicated that above a critical velocity, turbulence seems to persist in pipe flow for quite a broad range of initial conditions [64]. It is now common to express the critical velocity via the Reynolds number, defined for pipe flow by $\text{Re} = U\rho/n$, where U is the mean velocity, ρ stands for pipe diameter, and *n* is the kinematic viscosity. There is no precise single Reynolds number value for the transition from laminar flow to fully turbulent flow [23, 41]. The transition occurs within an entire range of Reynolds numbers. Yet, even the boundaries of the parameter region are still somewhat unclear [22]. One main obstacle to study the transition is that the parabolic laminar profile in pipe flow is linearly stable for all Reynolds numbers [51, 66] hinting at a more global dynamical effect. Experiments [15, 32, 63] and direct numerical simulations [1, 53, 73] for the Navier-Stokes equation show that the transition to turbulence can be caused via finite-size perturbations from the laminar flow. A key component in the transition to turbulence are finitetime localized patterns, so-called turbulent puffs [82, 83]. Puffs are turbulent patches existing within the laminar flow decaying after a finite [33] but very long [2, 31, 46] time. Puffs can not only decay but can also split so that balancing splitting and decay rates is one possible option to estimate a critical Reynolds number for the transition to turbulence [54] and to determine the interaction length of puffs [67]. It is highly desirable to understand the precise dynamical mechanisms [78], e.g., near the onset of the transition. The splitting and decay processes of puffs lead one to consider stochastic processes as possible models, e.g., exploiting the analogy to coupled map lattice dynamics [13, 38] or chemical/ecological systems [74]. Near the onset, the directed percolation universality class [30] matches many experiments and simulations remarkably well [48, 70, 76]. Although a simplified statistical description is extremely helpful [60], it does not illuminate the transition mechanisms and geometry in phase space [4, 75]. A direct approach would be to mathematically analyze the Navier–Stokes equations [16]. However, even many elementary-looking questions about Navier-Stokes quickly run into technical problems [3] recognized already at the beginning of the twentieth century [61]. One could even argue that the situation has recently further worsened as weak solutions to Navier-Stokes are not even unique [7].

A natural approach is to consider models of 'intermediate complexity', which are more tractable than Navier–Stokes but still capture many essential spatio–temporal features, dynamical mechanisms and statistics of turbulence. In this work, we focus on one of these models recently proposed, and experimentally validated extensively for pipe flow, by Barkley *et al* [4]

$$\partial_t q = D\partial_x^2 q + (\zeta - u)\partial_x q + f(q, u; r),$$

$$\partial_t u = -u\partial_x u + \varepsilon g(q, u),$$
(1.1)

where $t \ge 0$ represents time, $x \in \mathbb{R}$ is interpreted as the stream-wise coordinate, u = u(x, t) represents the centerline velocity, q = q(x, t) models the turbulence level, and the reaction terms are given by

$$f(q, u; r) = q(r + u - 2 - (r + 0.1)(q - 1)^2)$$
 and $g(q, u) = 2 - u + 2q(1 - u).$ (1.2)

Regarding the parameters, D > 0 controls the coupling of turbulent patches to the laminar flow via diffusion, r > 0 models the Reynolds number in a suitable rescaling, $\zeta > 0$ takes into account the slower time scale of turbulent advection in comparison to the centerline velocity, while the small parameter $\varepsilon > 0$ controls the time scale separation between fast excursions of q relative to slow recovery of u after relaminarization. Structurally, one observes that (1.1) is a mixed system combining a bistable reaction–diffusion system with advective nonlinear terms of Burgers' type. Both individual elements are quite classical intermediate complexity simplifications, e.g., in modeling approaches [5, 42, 59] as well as in localized reduced amplitude equations [36, 71].

In this work, we are going to rigorously establish the existence of a wide variety of different traveling waves for the pipe flow turbulence model (1.1) and (1.2). There is ample motivation to study traveling waves in more detail [40]. Navier–Stokes simulations and experiments strongly indicate that the transition to turbulence in pipe flow is intimately connected to traveling waves [8, 9, 24, 62, 80]. In particular, one current conjecture is that the existence of a boundary crisis [58, 65], where an attractor collides with its basin boundary, generates a chaotic saddle. This saddle (or edge) state [49, 72] seems to contain several interesting traveling waves [21].

Our analysis of traveling waves in the turbulence model (1.1) and (1.2) is based on several steps. (S1) We re-write the problem via a standard spatial dynamics ansatz [45, 68] obtaining a three-dimensional system of ordinary differential equations (ODEs). In this context, bounded orbits correspond to traveling waves, e.g., homoclinic orbits to impulses, heteroclinic orbits to fronts, and periodic orbits to wave trains. (S2) The ODEs are singularly perturbed in the small parameter $\varepsilon > 0$ having the structure of a fast-slow dynamical system [25, 37, 39, 44] with two fast and one slow variable. We exploit the associated geometric decomposition in phase space and very explicitly construct singular heteroclinic orbits, which correspond to laminar-to-turbulent fronts and backs. Employing geometric singular perturbation theory in combination with Melnikov's method, one obtains the persistence of these orbits for the full three-dimensional ODE system. (S3) Using the existence of these heteroclinic orbits, we distinguish two parameter regimes, one for large Reynolds number, represented by the parameter r, and one for intermediate r. For the large r case, we establish that the heteroclinic orbits form a twisted heteroclinic loop, while for the intermediate r scenario a double-twisted heteroclinic loop is proven to exist. (S4) Having the existence of these orbits corresponding to spatio-temporal puff structures, we employ results due to Deng [18] as well as Homburg and Sandstede [35], to study bifurcations under parameter variation, which yields additional heteroclinic and also homoclinic structures forming connections between the laminar and turbulent states. All in all, we establish:

Theorem 1.1 (Informal statement). Let $\zeta > \frac{2}{5}$.

(a) Large Reynolds number regime, single twist: for sufficiently large r > 0 and sufficiently small $\varepsilon > 0$ there exists an open interval $I_{\varepsilon,r} \subset (0, \infty)$ of diffusion rates such that for

 $D \in I_{\varepsilon,r}$ the pipe flow model (1.1) and (1.2) exhibits simple laminar-to-turbulent front and back solutions, which are traveling-wave solutions, whose profiles possess a single interface. The fronts and backs can be propagating upstream or downstream, depending on the value of ζ .

(b) Intermediate Reynolds number regime, double twist: there exists $\gamma > 0$ such that for $r \in (\frac{2}{3}, \frac{2}{3} + \gamma)$ and sufficiently small $\varepsilon > 0$ there exists an open interval $I_{\varepsilon,r} \subset (0, \infty)$ of diffusion rates such that for $D \in I_{\varepsilon,r}$ the pipe flow model (1.1) and (1.2) admits infinitely many laminar-to-turbulent k-front and k-back solutions for arbitrary $k \in \mathbb{N}_0$, which are traveling waves whose profiles exhibit k well-separated patches of turbulence, before converging towards fixed (laminar or turbulent) states at $\pm \infty$. The k-fronts and k-backs can be propagating upstream or downstream, depending on the value of ζ .

In both of the above parameter regimes, the pipe flow model (1.1) and (1.2) admits impulse solutions, which are traveling waves whose profiles are either laminar with a localized patch of turbulence, or they exhibit a localized absence of turbulence.

More details can be found in section 2, where we rigorously state our main results. The technical challenges of the associated mathematical proofs lie in finding a suitable approximation of the Melnikov integrals and a detailed geometric analysis of the twist regimes.

The most interesting part of our result is the case of intermediate Reynolds number (b). This is the regime, where the model (1.1) and (1.2) was cross-validated both experimentally and via full Navier-Stokes simulations in [4]. Our main results establish in the intermediate Reynolds number regime that infinitely many spatio-temporal invariant structures with different arbitrarily long transient periodic-like dynamics exist in the model (1.1) and (1.2), cf figure 2. The existence of infinitely many different periodic structures is a *common hallmark* feature among various definitions of *chaos* [27, 81]. Therefore, we have identified, via a concrete phase space construction, dynamical solutions that can organize the transition to turbulence. Furthermore, our steps (S1)–(S4) provide a general strategy, how to very explicitly and fully mathematically rigorously unravel many important parts of the spatio-temporal features of turbulent dynamics. Hence, we have not only obtained important results for the turbulence model (1.1) and (1.2) concerning pipe flow but established a systematic approach to identify spatio-temporal turbulent solutions rigorously that can be applicable for other models in fluid dynamics and potentially in the long-term even directly to the Navier-Stokes equations. Regarding our mathematical results (i) for large Reynolds numbers for (1.1) and (1.2), additional experimental and/or numerical cross-validation would be necessary to make them directly applicable; see also section 5.

The remainder of the paper is structured as follows. In section 2 we rigorously state our main results after introducing the necessary terminology. The proofs of our main results can be found in section 3 and section 4. In particular, in section 3 we establish a heteroclinic loop, whereas in section 4 we analyze the bifurcating traveling waves in the large and intermediate Reynolds number regimes. We conclude with a discussion and outlook in section 5.

2. Main results

In this paper we establish a wide variety of traveling waves for the pipe flow turbulence model (1.1) and (1.2). *Traveling waves* are solutions to (1.1) of the form

$$(q(x,t), u(x,t)) = (q_*(x-st), u_*(x-st)),$$
(2.1)

which propagate with a fixed speed $s \in \mathbb{R}$ without changing their profile. Inserting the ansatz (2.1) into (1.1) and introducing the co-moving variable $\xi = x - st$, we arrive at the so-called *traveling-wave equation*. We adopt a spatial dynamics formulation, cf [45, 68], and write the traveling-wave equation as a three-dimensional dynamical system

$$q_{\xi} = p, p_{\xi} = D^{-1}((u + \mu)p - f(q, u; r)), u_{\xi} = \frac{\varepsilon g(q, u)}{u - s},$$
(2.2)

where we have conveniently replaced the variable ζ in (1.1), which accounts for the difference in advection between turbulence and the centerline velocity, by the new variable $\mu = -\zeta - s$, which then represents this difference in advection relative to the speed *s* of the traveling wave.

Bounded orbits $(q_*(\xi), p_*(\xi), u^*(\xi))$ in (2.2) directly correspond to traveling-wave solutions to (1.1). In particular, the parabolic laminar flow in (1.1), exhibiting no turbulence and a constant centerline velocity u = 2, corresponds to the equilibrium $X_1 = (0, 0, 2)$ in (2.2). We are interested in the Reynolds number regime $r > \frac{2}{3}$, where (2.2) admits a second, *r*-dependent equilibrium $X_2 = (q_{b,+}(r), 0, u_b(r))$, which corresponds to a turbulent steady state in (1.1) with constant (but non-zero) turbulence level $q = q_{b,+}(r) > 0$ and centerline velocity $u = u_b(r) \in (\frac{6}{5}, \frac{4}{3})$.

The stability of the steady states (q, u) = (0, 2) and $(q, u) = (q_{b,+}(r), u_b(r))$ in the pipe flow model (1.1) is readily established by computing the spectra of the linearizations of (1.1) about both states. Thus, for $r > \frac{2}{3}$ one finds that the pipe flow model (1.1) is *bistable*.

Our results strongly rely on the existence of forward and a backward heteroclinic connections between the equilibria X_1 and X_2 in (2.2). Such heteroclinic connections directly correspond to traveling laminar-to-turbulent fronts and backs in (1.1). A *traveling front* is a solution to (1.1) of the form (2.1) with

$$\lim_{\xi\to\infty} \left(q_*(\xi), q'_*(\xi), u_*(\xi)\right) = X_1, \qquad \lim_{\xi\to\infty} \left(q_*(\xi), q'_*(\xi), u_*(\xi)\right) = X_2.$$

Similarly, a *traveling back* is a solution to (1.1) of the form (2.1) satisfying

$$\lim_{\xi \to -\infty} \left(q_*(\xi), q'_*(\xi), u_*(\xi) \right) = X_2, \qquad \lim_{\xi \to \infty} \left(q_*(\xi), q'_*(\xi), u_*(\xi) \right) = X_1$$

Thus, depending on the sign of the speed s in (2.1) such front and backs travel up- or downstream, and are describing either invasion of the parabolic laminar flow by the turbulent state or a recovery process of the laminar flow from the turbulent state, see figure 2.

We will identify parameter regimes such that the pipe flow model (1.1) admits both a traveling front and a traveling back propagating with the same speed *s* (hence one must be invading and the other recovering the laminar state). Together, the associated forward and backward heteroclinic connection in (2.2) form a so-called *heteroclinic loop or cycle*, see figure 1. We will prove that the heteroclinic loop satisfies certain twisting conditions, so that the general bifurcation theory of Deng [18] applies, see also [35]. More specifically, we establish that the heteroclinic loop is single twisted in the large Reynolds number regime, whereas for intermediate Reynolds numbers we show that it is double twisted. This leads us to infinitely many nearby heteroclinics and homoclinics in (2.2) connecting the equilibria X_1 and X_2 , which directly correspond to traveling waves in the pipe flow model (1.1) exhibiting arbitrarily long transient

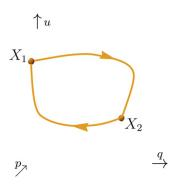


Figure 1. A heteroclinic loop or cycle connecting the equilibria X_1 and X_2 in the dynamical system (2.2). The forward and backward connection between the equilibria X_1 and X_2 correspond to a simple front and back solution in the pipe flow model (1.1), respectively, see figure 2.

periodic-like dynamics. Before stating our main results, we introduce the necessary terminology to specify the type of traveling waves generated by such heteroclinic and homoclinic connections.

Remark 2.1. We note that the pipe flow model (1.1) was also studied (and experimentally validated) in the bistable regime $r > \frac{2}{3}$ in [4]. Here, the existence of traveling laminar-to-turbulent fronts and backs was also recognized (albeit formally), see remark 2.3 for more details. However, the existence of a single or double twisted heteroclinic loop in (2.2) and the large variety of nearby homoclinic and heteroclinic structures, yielding traveling waves in (1.1) with arbitrarily long transient periodic-like dynamics, seems to not have been observed before. Global homoclinic/heteroclinic structures often act as organizing centers of chaotic dynamics [6, 27, 56, 81] but are incredibly difficult to verify in spatio–temporal dynamics. This makes it very remarkable that we can, mathematically rigorously and via explicit calculations, construct such an organizing center for (1.1).

2.1. Terminology

First, we call a traveling wave (2.1) an *impulse* of X_1 if

$$\lim_{\xi \to \pm \infty} (q_*(\xi), q'_*(\xi), u_*(\xi)) = X_1,$$

which corresponds to an orbit homoclinic to the equilibrium X_1 in the dynamical system (2.2). We will say that a traveling wave (2.1) has a *pulse* or a *puff* if there is a closed interval $\xi_0 \leq \xi \leq \xi_1$ such that, as ξ increases, the associated solution $(q_*(\xi), q'_*(\xi), u_*(\xi))$ to (2.2) leaves a small neighborhood of X_1 , enters a small neighborhood of X_2 , and then goes back to the neighborhood of X_1 where it is found at $\xi = \xi_1$. That way, we can define *k*-fronts, *k*-backs and *k*-impulses as fronts, backs and impulses with *k* pulses, see figure 2. A front (back) without a pulse is called a simple front (back), whereas an impulse with a single pulse is called a simple impulse. For traveling fronts, backs or impulses the number of pulses, *k*, can be identified with the winding number of the corresponding heteroclinic or homoclinic orbits in (2.2) in a small tubular neighborhood of the heteroclinic loop, see figure 1, with one full circumvolution corresponding to a single pulse. Thus, these orbits are called *k*-heteroclinic or *k*-homoclinic (and again simple for heteroclinics with k = 0 and homoclinics with k = 1).

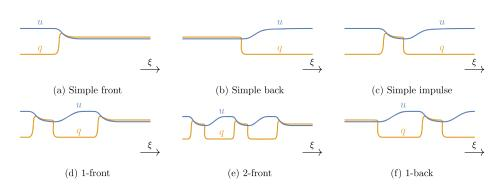


Figure 2. Schematic depiction of the profiles of various traveling waves exhibited by the pipe flow model (1.1). The profiles exhibit sharp transitions in turbulence level q. Along such transitions the centerline velocity u stays to leading order constant. In between the sharp transitions the turbulence level and centerline velocity evolve slowly. More precisely, in the presence of turbulence the centerline velocity slowly decreases down to the point where a new balance between turbulence and the centerline velocity is reached (corresponding to the equilibrium X_2 in (2.2)). On the other hand, in the absence of turbulence the centerline velocities where it reaches the laminar state (corresponding to the equilibrium X_1 in (2.2)). We note that the associated orbits in (2.2) lie in a tubular neighborhood of the heteroclinic loop depicted in figure 1. Thus, the simple front and back depicted in the first two panels are the building blocks for the more complicated profiles depicted in the other panels.

2.2. Existence of a heteroclinic loop

We are now in the position to formulate our first result, which establishes a parameter regime in which the traveling-wave equation (2.2) admits a heteroclinic loop connecting the equilibria X_1 and X_2 , see figure 1.

We obtain such a heteroclinic loop by exploiting the fact that ε , which controls the time scale separation in (1.1) between fast excursions of q relative to slow recovery of u after relaminarization, is a small parameter. That is, by taking the limit $\varepsilon \downarrow 0$ in properly scaled versions of (2.2), we arrive at the so-called fast and slow subsystems; we note that the fast subsystem is sometimes called layer equation and the slow subsystem is referred to as reduced system, which can be slightly confusing as both subsystems effectively 'reduce' the dimensionality of the problem in the singular limit $\varepsilon \downarrow 0$ as we shall see below. Next, we look for parameter values for which a singular heteroclinic loop exists, which is a concatenation of orbits in these slow and fast subsystems. Geometrically piecing these orbits together yields two algebraic matching conditions in the parameters D, μ and r in (2.2), which can then be explicitly solved for D and μ , leading to expressions $\mu_0(r)$ and $D_0(r)$, see figure 3. An additional condition arises by requiring that the flow on the slow orbit segments is directed towards the equilibria X_1 and X_2 . That is, fixing the free parameter $r > \frac{2}{3}$, we will observe that the wave speed s has to satisfy $s < \min\{u_b(r), -\mu_0(r)\}$. Since the algebraic matching conditions yield $\mu_0(r) > -\frac{8}{5}$ and since we have $u_b(r) > \frac{6}{5}$, we will assume $\zeta > \frac{2}{5}$ in the following so that the variables μ and $s = -\zeta - \mu$ are interchangeable. We stress that $\zeta > \frac{2}{5}$ captures the physically relevant regime. Indeed, in [4], one finds $\zeta = 0.79$ for pipe flow and $\zeta = 0.56$ for duct flow to be in good accordance with experimental data.

Having established a singular heteroclinic loop, we can then employ Melnikov's method and geometric singular perturbation theory, cf [44] and references therein, to prove that, for each $\varepsilon > 0$ sufficiently small, an actual heteroclinic loop exists in the vicinity of the singular one for parameter values (μ, D) close to $(\mu_0(r), D_0(r))$.

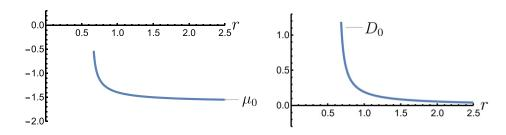


Figure 3. Plots of the functions $D_0(r)$ and $\mu_0(r)$ established in theorem 2.2.

The Melnikov analysis provides the technical nondegeneracy assumption $\widehat{M}(r) \neq 0$ in terms of the function $\widehat{M} : (\frac{2}{3}, \infty) \to \mathbb{R}$, defined in (3.30). We emphasize that $\widehat{M}(r)$ consists of Melnikov integrals, which are all fully explicit in terms of r.⁴ Thus, the nondegeneracy assumption $\widehat{M}(r) \neq 0$ could theoretically be verified. However, we refrain from doing so as the resulting expressions are highly involved. A numerical computation, see also the plot in figure 11(c), suggests that the assumption is in fact satisfied for all $r > \frac{2}{3}$. On the other hand, we will theoretically establish $\lim_{r\to\infty} \widehat{M}(r) \neq 0$, so that the assumption is rigorously satisfied for all $r > \frac{2}{3}$ sufficient large.

All in all, we establish the following result, which is valid in the regime of intermediate and large Reynolds number.

Theorem 2.2. There are smooth functions $\mu_0: \left(\frac{2}{3}, \infty\right) \to \left(-\frac{8}{5}, \frac{1}{66}\left(3\sqrt{115}-65\right)\right)$ and $D_0: \left(\frac{2}{3}, \infty\right) \to (0, \infty)$ satisfying

$$\lim_{r \downarrow \frac{2}{3}} \mu_0(r) = \frac{1}{66} \left(3\sqrt{115} - 65 \right), \qquad \lim_{r \to \infty} \mu_0(r) = -\frac{8}{5}, \tag{2.3}$$

and

$$\lim_{r \downarrow \frac{2}{3}} D_0(r) = \frac{10}{363} \left(34 + 3\sqrt{115} \right), \qquad \lim_{r \to \infty} D_0(r) = 0, \tag{2.4}$$

such that for each fixed Reynolds parameter $r > \frac{2}{3}$ satisfying $\hat{M}(r) \neq 0$, cf (3.30), there exists $\varepsilon_0(r) > 0$ such that the following holds: for each $\varepsilon \in (0, \varepsilon_0(r))$ there exist a diffusion rate $D = \hat{D}(\varepsilon, r)$ and a velocity $\mu = \hat{\mu}(\varepsilon, r)$ such that system (2.2) admits a heteroclinic loop, which consists of a simple heteroclinic front and a simple heteroclinic back connecting the equilibria X_1 and X_2 . The functions $\hat{D}(\varepsilon, r)$ and $\hat{\mu}(\varepsilon, r)$ are smooth in their variables and it holds

$$\lim_{\varepsilon \downarrow 0} \widehat{D}(\varepsilon, r) = D_0(r), \qquad \lim_{\varepsilon \downarrow 0} \widehat{\mu}(\varepsilon, r) = \mu_0(r).$$
(2.5)

We emphasize that our analysis provides explicit expressions for the functions $\mu_0(r)$ and $D_0(r)$ in theorem 2.2, see (3.17). Moreover, the wave speed of the orbits in the heteroclinic loop is selected through $\hat{s}(\varepsilon, r, \zeta) = -\zeta - \hat{\mu}(\varepsilon, r)$. Noting that

$$s_0(r,\zeta) := \lim_{\varepsilon \downarrow 0} \widehat{s}(\varepsilon, r, \zeta) = -\zeta - \mu_0(r), \tag{2.6}$$

⁴ This can be readily seen by using identities (3.4), (3.7)–(3.9), (3.17), (3.25), (3.26), (3.28) and (3.29) and the fact that $u_b(r)$ is the smallest root of the cubic (3.5), see lemma 3.1.

we observe that the wave speed $\hat{s}(\varepsilon, r, \zeta)$ can be positive or negative for all $\varepsilon \in (0, \varepsilon_0(r))$, depending on the values of *r* and ζ . That is, the heteroclinic loop can consist of a simple front recovering the laminar state and a simple back invading the laminar state, or a simple front invading the laminar state and a simple back recovering the laminar state, depending on the values of *r* and ζ . For instance, taking $\zeta = 0.79$ as in [4], we find by (2.3) that the wave speed $\hat{s}(\varepsilon, r, \zeta)$ is negative for intermediate *r*-value close to $\frac{2}{3}$ and positive for large *r*-values. For all further details and the proof of theorem 2.2 we refer to section 3.

Remark 2.3. Also in [4] simple fronts and backs are constructed for the pipe flow model (1.1) in the bistable regime $r > \frac{2}{3}$ (albeit formally). One finds the same matching conditions for the existence of the associated singular forward and backward heteroclinic connecting X_1 with X_2 in (2.2), see (3.10) and (3.12). However, instead of solving this as a *system* of two algebraic equations in D, μ , r with respect to D and μ in order to find a singular heteroclinic loop, the equations are solved separately with respect to μ leading to two solutions $\mu_1(r, D)$ and $\mu_2(r, D)$. That is, fixing free parameters D, r > 0, one finds a simple front and a simple back in (1.1) propagating with *different* speeds. These fronts and backs are then formally pieced together in [4] yielding an expanding plateau state in (1.1). We stress that such expanding states do not satisfy the definition of a traveling wave (as their profiles are not fixed), and are therefore necessarily different from the traveling-wave solutions constructed in this paper.

Remark 2.4. We note that given free parameters $r > \frac{2}{3}$, $\zeta > \frac{2}{5}$ and $0 < \varepsilon < \varepsilon_0(r)$, theorem 2.2 selects a diffusion coefficient $D = \widehat{D}(\varepsilon, r)$ and a speed $s = \widehat{s}(\varepsilon, r, \zeta) = -\zeta - \widehat{\mu}(\varepsilon, r)$ for which a heteroclinic loop exists. Although the selection of a wave speed by the model parameters is natural, see also [4], the selection of a diffusion coefficient indicates that the existence of a heteroclinic loop is a codimension one-phenomenon. In contrast, the traveling waves, whose profiles lie in the vicinity of the heteroclinic loop and which are constructed in upcoming theorems 2.5 and 2.8, exist in *open* regions of the $(r, \zeta, D, \varepsilon)$ -parameter space with only the wave speed being selected. More precisely, for any combination of model parameters $r > \frac{2}{3}, \zeta > \frac{2}{5}, \varepsilon \in (0, \varepsilon_0(r))$ and $D \in [\widehat{D}(\varepsilon, r) - \delta(\varepsilon, r), \widehat{D}(\varepsilon, r) + \delta(\varepsilon, r)]$, a wave speed *s* is selected by the bifurcation curves in figure 4.

We note that for the same parameter values there is no co-existence of the heteroclinic loop, which is established in theorem 2.2 and corresponds to the intersection point of the bifurcation curves in figure 4, and the traveling waves, which are established in theorems 2.5 and 2.8 and correspond to all points on the bifurcation curves away from the intersection point in figure 4.

2.3. Large Reynolds number regime

We state our first bifurcation result about the heteroclinic loop, for the case of large Reynolds number.

Theorem 2.5. Consider system (1.1) and let $\widehat{D}(\varepsilon, r)$ and $\widehat{s}(\varepsilon, r, \zeta) = -\zeta - \widehat{\mu}(\varepsilon, r)$ be as in theorem 2.2. For any $\zeta > \frac{2}{5}$ and any sufficiently large $r > \frac{2}{3}$ there exists $\varepsilon_0(r) > 0$ such that for any $\varepsilon \in (0, \varepsilon_0(r))$ there exists $\delta(\varepsilon, r) > 0$, which depends smoothly on ε and r, such that the following holds:

(a) Simple fronts and back: in the (D, s)-parameter plane there are the smooth curves $s = s_{i,0}(D)$, i = f, b, defined on the interval $[\widehat{D}(\varepsilon, r) - \delta(\varepsilon, r), \widehat{D}(\varepsilon, r) + \delta(\varepsilon, r)]$, corresponding to simple fronts of speed $s_{f,0}(D)$ and simple backs of speed $s_{b,0}(D)$, respectively, which intersect transversely at $(\widehat{D}(\varepsilon, r), \widehat{s}(\varepsilon, r, \zeta))$.

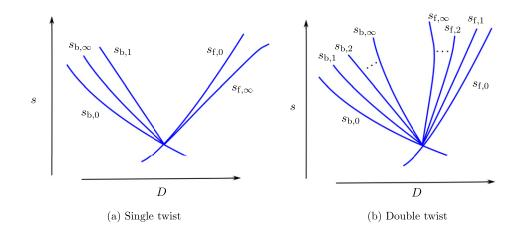


Figure 4. Bifurcation diagrams for the single twisted (a) and double twisted (b) heteroclinic loop, as found in theorems 2.5 and 2.8, respectively. The figures show the various functions s(D) in the (D, s)-parameter plane, along which different kinds of travelingwave solutions to (1.1) exist. Note that in both figures the transversal intersection point of $s_{b,0}$ and $s_{f,0}$ is precisely $(\widehat{D}(\varepsilon, r), \widehat{s}(\varepsilon, r, \zeta))$, where $\widehat{s}(\varepsilon, r, \zeta) = -\zeta - \widehat{\mu}(\varepsilon, r)$, which corresponds to the heteroclinic loop established in theorem 2.2.

(b) Bifurcation of one-backs, and generation of impulses: there are smooth curves s_{b,1}(D) and s_{b,∞}(D), defined on [D(ε, r) – δ(ε, r), D(ε, r)], corresponding to one-backs of wave speed s_{b,1}(D) and simple impulses of X₂ of wave speed s_{b,∞}(D), respectively. Furthermore, there is a smooth curve s_{f,∞}(D), defined on [D(ε, r), D(ε, r) + δ(ε, r)], of waves speeds associated with simple impulses of X₁. The curves s_{f,∞}(D), s_{b,∞}(D) and s_{b,1}(D) intersect at (D(ε, r), ŝ(ε, r, ζ)).

The statements are illustrated in figure 4. Note that, for an open region in the $(r, \zeta, D, \varepsilon)$ parameter space corresponding to large Reynolds numbers, we have established the existence of various heteroclinic and homoclinic structures associated with different patterns of turbulent puffs. Whereas the homoclinics of X_1 and X_2 correspond to excursions from the laminar and turbulent states, respectively, the heteroclinics describe changes between the two regimes. In the large Reynolds number regime it follows by (2.3) and (2.6) that the selected wave speed $\hat{s}(\varepsilon, r, \zeta)$ can be positive or negative for all $\varepsilon \in (0, \varepsilon_0(r))$, depending on the value of ζ . Indeed, taking $\zeta = 0.79$ as in [4] one finds a positive wave speed, whereas taking $\zeta > \frac{8}{5}$ leads to a negative wave speed for sufficiently large $r > \frac{2}{3}$ and sufficiently small $\varepsilon > 0$. Consequently, the fronts, backs and impulses established in theorem 2.5 can be propagating upstream or downstream.

For the proof of theorem 2.5, as well as the upcoming theorem 2.8, we will follow the arguments by Bo Deng [19] and Homburg and Sandstede [35]. Note that the statements in theorems 2.5 and 2.8 correspond directly to statements on heteroclinic and homoclinic orbits in terms of the ODE (2.2). The existence of such heteroclinic and homoclinic orbits follow from an application of Deng's general results on the bifurcations of a single twisted (theorem 2.5) and double twisted (theorem 2.8) heteroclinic loop [18]. To apply Deng's result we verify five conditions on the vector field of the ODE (2.2). Here, we use a small variation of [19, theorem 2.1], in combination with [35, hypothesis 5.16(ii)]. For all further details and the proof of theorems 2.5 and 2.8 we refer to section 4.

Remark 2.6. We note that, in the case of positive wave speed, the upstream one-backs are the most intricate solutions established in theorem 2.5, which correspond to turbulent flows

that almost fully relaminarize before going back again to the vicinity of the turbulent steady state X_2 , just to finally leave this regime and asymptotically relaminarize again, see figure 2(f). This may seem surprising for large r, as one would rather expect the stronger concentration at the turbulent part. However, note that such an upstream one-back does not have to be a stable object.⁵ Moreover, theorem 2.5 does not imply that no other (bifurcating) traveling waves exist in (1.1), which might represent invasion of turbulence, see also remark 2.9.

2.4. Intermediate Reynolds number regime

Our bifurcation result about the heteroclinic loop for the intermediate Reynolds number regime requires the following technical assumption:

Hypothesis 2.7. There exists $\gamma > 0$ such that the function $\widetilde{M}_{f}: (\frac{2}{3}, \infty) \to \mathbb{R}$ defined by (3.27) satisfies $\widetilde{M}_{f}(r) > 0$ for all $r \in (\frac{2}{3}, \frac{2}{3} + \gamma)$.

We emphasize that $M_f(r)$ is fully explicit in terms of r. Thus, hypothesis 2.7 could theoretically be verified. However, we refrain from doing so as the resulting expressions are highly involved. A numerical computation, see also the plot in figure 11(b), suggest that one can take $\gamma = 0.0627$.

We are now in the position to formulate our bifurcation result about the heteroclinic loop for the intermediate Reynolds number regime.

Theorem 2.8. Assume hypothesis 2.7 is satisfied and let $\widehat{D}(\varepsilon, r)$ and $\widehat{s}(\varepsilon, r, \zeta) = -\zeta - \widehat{\mu}(\varepsilon, r)$ be as in theorem 2.2. For system (1.1), taking $\zeta > \frac{2}{5}$ and $r \in (\frac{2}{3}, \frac{2}{3} + \gamma)$, satisfying $\widehat{M}(r) \neq 0$, cf (3.30), there exists $\varepsilon_0(r) > 0$ such that for any $\varepsilon \in (0, \varepsilon_0(r))$ there exists $\delta(\varepsilon, r) > 0$, which depends smoothly on ε and r, such that the following holds:

- (a) Simple fronts and back: in the (D, s)-parameter plane there are the smooth curves $s = s_{i,0}(D)$, i = f, b, defined on the interval $[\widehat{D}(\varepsilon, r) \delta(\varepsilon, r), \widehat{D}(\varepsilon, r) + \delta(\varepsilon, r)]$, corresponding to simple fronts of speed $s_{f,0}(D)$ and simple backs of speed $s_{b,0}(D)$, respectively, which intersect transversely at $(\widehat{D}(\varepsilon, r), \widehat{s}(\varepsilon, r, \zeta))$.
- (b) Bifurcation of k-fronts and k-backs, and generation of impulses: there is a sequence {s_{f,k}(D)}_{k=1}[∞] of smooth curves, defined on [D(ε, r), D(ε, r) + δ(ε, r)], corresponding to k-fronts of wave speed s_{f,k}(D), and converging to a curve s_{f,∞}(D) of waves speeds associated with simple impulses of X₁. Similarly, there is a sequence {s_{b,k}(D)}_{k=1}[∞] of smooth curves, defined on [D(ε, r) δ(ε, r), D(ε, r)], corresponding to k-backs of wave speed s_{b,k}(D), and converging to a curve s_{b,∞}(D) of wave speeds associated with simple impulses of X₂. The curves s_{f,k}(D), s_{b,k}(D), k = 1, ..., ∞ intersect at (D(ε, r), ŝ(ε, r, ζ)).

The statements are illustrated in figure 4. The key observation here is that local bifurcations along the double-twisted heteroclinic loop generate infinitely many *k*-front and *k*-back solutions for arbitrary $k \in \mathbb{N}$. These are traveling waves whose profiles exhibit *k* well separated patches of turbulence, before converging towards fixed states at $\pm \infty$.

Here, the wave speed $\hat{s}(\varepsilon, r, \zeta)$ can also be positive or negative for all $\varepsilon \in (0, \varepsilon_0(r))$ depending on the value of ζ . Indeed, it follows by (2.3) and (2.6) that for $\zeta \in \left(\frac{2}{5}, \frac{1}{66}(65 - 3\sqrt{115})\right)$ the wave speed is positive, whereas for $\zeta > \frac{1}{66}(65 - 3\sqrt{115})$ the wave speed is negative, provided $r > \frac{2}{3}$ lies sufficiently close to $\frac{2}{3}$ and $\varepsilon > 0$ is sufficiently small. Consequently, the *k*-fronts

⁵ For the general question of stability of the established traveling waves we refer to the discussion in section 5.

and *k*-backs established in theorem 2.8 can be propagating upstream or downstream, which determines whether they are invading or recovering the laminar state.

Further details, as well as the proof of theorem 2.8, can be found in section 4.

Remark 2.9. Comparing theorems 2.5 and 2.8 it may seem rather surprising that the result in the large Reynolds number regime provides fewer bifurcating traveling waves than in the intermediate Reynolds number regime, whereas one could naively expect that a large Reynolds number leads to 'more complex' pipe flow. There are several reasons that may explain why we obtain fewer bifurcating travelling waves for large Reynolds numbers here. First, the (statistical) description of fully-developed turbulence may potentially be possible with a much simpler phase space structure compared to the intermediate regime characterizing the transition from laminar to turbulent flow. Second, we stress that theorem 2.5 does not imply that no other bifurcating traveling waves exist. Third, the pipe flow model (1.1) might exhibit intricate solutions for large Reynolds number, which are not of traveling-wave type, or which are of traveling-wave type, but do not arise as bifurcating orbits from the heteroclinic loop. Finally, as outlined in section 5 the pipe flow model has been validated experimentally and numerically for the onset of turbulence and it is therefore an open question, whether it is valid in the large Reynolds number regime.

3. Proof of theorem 2.2

The traveling-wave equation (2.2) has the structure

$$\Psi_{\xi} = F_{\text{fast}}(\Psi, \Phi),$$
$$\Phi_{\xi} = \varepsilon F_{\text{slow}}(\Psi, \Phi).$$

of a fast–slow dynamical system, where $\varepsilon > 0$ is a small parameter. The dynamics in such systems can geometrically be described by fast and slow subsystems that arise in the limit $\varepsilon \downarrow 0$. In our setting of the pipe flow model (1.1), the fast subsystem captures sharp interfaces, which represent a quick drop or rise in turbulence level while the centerline velocity is unaffected. On the other hand, the slow subsystem describes the dynamics of (1.1) in between these interfaces, where the turbulence and centerline velocity are 'slaved' to each other and evolve slowly, cf figure 2.

We outline our approach to constructing the desired heteroclinic loop in the fast-slow system (2.2) and proving theorem 2.2. The first step is to geometrically assemble a *singular* heteroclinic loop by concatenating orbits of the fast and slow subsystems. We study the slow and fast subsystems in section 3.1 and section 3.2 and establish parameter regimes such that the relevant orbits exist. The construction of the singular heteroclinic loop can be found in section 3.3. Subsequently, we will prove that an actual heteroclinic loop exists in the vicinity of the singular one, provided $\varepsilon > 0$ is sufficiently small. In more technical detail, finding heteroclinic connections between the equilibria X_1 and X_2 boils down to locating intersections between the stable and unstable manifolds of X_1 and X_2 in the dynamical system (2.2). Indeed, since the stable manifold of the equilibrium X_1 consists of all orbits in (2.2) converging to X_1 as $\xi \to \infty$ and the unstable manifold of X_2 consists of all orbits in (2.2) converging to X_2 as $\xi \to -\infty$, any heteroclinic connecting X_2 with X_1 must lie in the intersection of the stable manifold of X_1 and unstable manifold of X_2 . Therefore, we need good mathematical control on the relevant stable and unstable manifolds. We obtain such control through geometric singular perturbation theory in section 3.4, which allows us to describe the stable and unstable manifolds in terms of the fast and slow subsystems. Subsequently, we employ Melnikov's method in section 3.5 to locate intersections between the stable and unstable manifolds for $\varepsilon > 0$ sufficiently small, which yields the existence of the desired heteroclinic loop, see section 3.6.

3.1. Slow subsystem

To capture the slow dynamics in the fast–slow dynamical system (2.2), we introduce the 'stretched' spatial coordinate $\tau = \varepsilon \xi$. In this rescaled spatial coordinate the system reads

$$\varepsilon q_{\tau} = p,$$

$$\varepsilon p_{\tau} = D^{-1}((u+\mu)p - f(q,u;r)),$$

$$(u-s)u_{\tau} = g(q,u).$$
(3.1)

Subsequently setting $\varepsilon = 0$ we arrive at the *slow subsystem*

$$0 = p,$$

$$0 = f(q, u; r),$$

$$(u - s)u_{\tau} = g(q, u).$$
(3.2)

We note that (3.2) is a differential-algebraic system of equations in which the dynamics is one-dimensional as the *q*-component is slaved to the *u*-component through the relation f(q, u; r) = 0. That is, orbits in (3.2) are confined to the nullcline

$$M_0 = \{(q, 0, u) \in \mathbb{R}^3 : f(q, u; r) = 0\},\$$

which is also called *critical manifold*. It is the union of the line and the parabola

$$M_1 = \{(0,0,u) : u \in \mathbb{R}\}, \qquad M_2 = \{(q,0,2-r+(r+0.1)(q-1)^2) : q \in \mathbb{R}\},\$$

which intersect in the point (0, 0, 2.1), see figure 6. The parabola attains its global minimum value at the point (1, 0, 2 - r). The equilibria of both the slow subsystem (3.2) and the traveling-wave equation (2.2) with $\varepsilon > 0$ are located by intersecting M_0 with the second nullcline, which is the hyperbola

$$H_0 = \{(q, 0, u) \in \mathbb{R}^3 : g(q, u) = 0\}.$$

As already mentioned before, one of these equilibria is $X_1 = (0, 0, 2)$ which corresponds to the laminar flow profile in (1.1). For Reynolds parameter $r > \frac{2}{3}$ we establish a second, *r*-dependent equilibrium X_2 , which corresponds to a turbulent steady state in (1.1).

Lemma 3.1. Let D > 0, $\mu, s \in \mathbb{R}$ and $\varepsilon \ge 0$. For each $r > \frac{2}{3}$ system (3.1) has an equilibrium $X_2 = (q_{b,+}(r), 0, u_b(r))$, which resides on the right branch of the parabola M_2 . We have $u_b(r) \in (\frac{6}{5}, \frac{4}{3})$ with

$$\lim_{r \downarrow \frac{2}{3}} u_{\rm b}(r) = \frac{4}{3}, \qquad \lim_{r \to \infty} u_{\rm b}(r) = \frac{6}{5}, \tag{3.3}$$

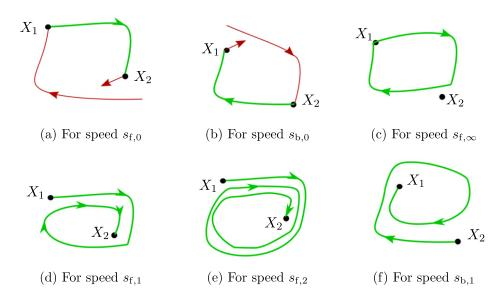


Figure 5. Schematic depiction of various homoclinic and heteroclinic orbits exhibited by the traveling-wave ODE (2.2) associated with the different bifurcation curves shown in figure 4. The orbits lie in the vicinity of the heteroclinic loop depicted in figure 1 and are in one-to-one correspondence to the traveling waves of the pipe flow model (1.1) portrayed in figure 2: (a) a simple heteroclinic from X_1 to X_2 (simple front), (b) a simple heteroclinic from X_2 to X_1 (simple back), (c) a simple homoclinic of X_1 (simple impulse of X_1), (d) a one-heteroclinic from X_1 to X_2 (one-front), (e) a two-heteroclinic from X_1 to X_2 (two-front), (f) a one-heteroclinic from X_2 to X_1 (one-back).

and

$$q_{b,+}(r) = 1 + \sqrt{\frac{r + u_b(r) - 2}{r + 0.1}} > 0.$$
(3.4)

Proof. The hyperbola H_0 has one, two or three intersection points with the parabola M_2 , depending on the value of the Reynolds parameter r > 0. The *u*-values of these intersection points are readily seen to correspond to the roots of the cubic polynomial

$$K(u;r) = 40u^{3} - (50r + 169)u^{2} + (160r + 224)u - 120r - 96,$$
(3.5)

in *u*. The discriminant of K(u; r) is an upward-facing quartic polynomial in *r* admitting two real roots, which are located at r = -0.1 and at $r = r_* := \frac{1}{50}(38 + 9\sqrt[3]{3} - 9\sqrt[3]{9}) > 0$. Thus, the transition from one to three intersection points of the hyperbola H_0 and the parabola M_2 takes place as the Reynolds parameter r > 0 crosses the critical value $r = r_*$. By evaluating the cubic K(u; r) at $u = \frac{6}{5}$, $u = \frac{4}{3}$ and u = 2, these intersection points can be located with the aid of the intermediate value theorem. Thus, one finds that for each r > 0 there is an intersection point to the left of the line M_1 . For $r \in (r_*, \frac{2}{3})$ there are three intersection points lying on the left branch of the parabola M_2 , whereas for $r > \frac{2}{3}$ there is one intersection point $X_2 = (q_{b,+}(r), 0, u_b(r))$ with $u_b(r) \in (\frac{6}{5}, \frac{4}{3})$, which resides on the right branch of M_2 and satisfies (3.3), and two others located on the left branch of M_2 , see also figure 6. Since $u_b(r)$ is the smallest root of the cubic K(u; r) for $r > r_*$ and it holds $f(q_{b,+}(r), u_b(r); r) = 0$, we arrive at (3.4).

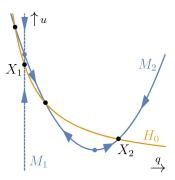


Figure 6. Portrait of the dynamics of the slow subsystem (3.2) in the plane p = 0 for $r > \frac{2}{3}$ and s < 2 - r. The dynamics is confined to the critical manifold $M_0 = M_1 \cup M_2$, which is the union of the line M_1 (dashed) and the parabola M_2 (solid). Equilibria arise at points where the nullclines H_0 and M_0 intersect. The relevant equilibria X_1 and X_2 are sinks. The blue dots on M_0 indicate fold points in which the flow of the slow subsystem is no longer defined. We stress that these fold points are irrelevant for our analysis as we do not consider the dynamics of (2.2) in their vicinity. We refer to [44, 52] for more background material and references on fold points.

We require that the equilibria X_1 and X_2 are both sinks for the slow dynamics (3.2). Thus, the flow of (3.2), which is confined to the critical manifold M_0 , must be directed towards the hyperbola H_0 . Using that X_2 lies on the parabola M_2 with minimum (1, 0, 2 - r) and $u_b(r) \in (\frac{6}{5}, \frac{4}{3})$ holds by lemma 3.1, one readily establishes for which *s*-values this is the case.

Lemma 3.2. Let D > 0, $r > \frac{2}{3}$ and $\mu, s \in \mathbb{R}$. The equilibria X_1 and X_2 in the slow subsystem (3.2) are sinks if and only if $s < u_b(r)$. A sufficient condition is $s < \max\{2 - r, \frac{6}{5}\}$.

As already mentioned before, the dynamics in the slow subsystem (3.2) describe the regime in the pipe flow model (1.1) in between fast drops and rises of turbulence, where turbulence and centerline velocity are slaved to each other and evolve slowly. In particular, those orbits segments in (3.2) confined to the line M_1 , which converge to the equilibrium X_1 , represent slow recovery of the centerline velocity in (1.1) towards the laminar profile in the absence of turbulence. On the other hand, orbit segments on the right branch of the parabola M_2 , converging to the equilibrium X_2 , represent a slow decrease of the centerline velocity in the presence of turbulence up to the point where a new balance between turbulence and centerline velocity, away from the laminar profile, has been reached, see also figure 6.

3.2. Fast subsystem

Setting $\varepsilon = 0$ in (2.2) yields the *fast subsystem* or *layer problem*

$$q_{\xi} = p,$$

$$p_{\xi} = D^{-1}((u + \mu)p - f(q, u; r)),$$

$$u_{\xi} = 0,$$

(3.6)

in which the variable u is constant, and thus can be regarded as a parameter. More specifically, for each fixed value of the centerline velocity u, one has a two-dimensional dynamical system describing the evolution of the turbulence q in that 'layer', see figure 7. Thus, the fast subsystem (3.6) captures fast transitions in turbulence level in the pipe flow model (1.1), while

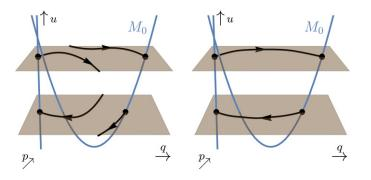


Figure 7. Both panels depict the dynamics in two layers of the fast subsystem (3.6). Equilibria arise at intersections of the critical manifold M_0 with the layers. In each layer we depict an orbit converging to an equilibrium on the right branch of the parabola M_2 as $\xi \to \infty$ (upper layer) or $\xi \to -\infty$ (lower layer), and an orbit converging to an equilibrium on the line M_1 as $\xi \to -\infty$ (upper layer) or $\xi \to \infty$ (lower layer). In the right panel these two orbits coincide, so that both layers possess a heteroclinic connection, which is a necessary condition for the existence of a singular heteroclinic loop.

the centerline velocity stays to leading order constant. In particular, the sharp interfaces of the traveling waves depicted in figure 2 correspond to heteroclinic connections between equilibria in the fast subsystem (3.6). One observes that the equilibria of (3.6) are precisely those points on the critical manifold M_0 .

We establish the relevant heteroclinic connections for the construction of the singular heteroclinic loop, which are the connections in the layers u = 2 and $u = u_b(r)$ in which the equilibria X_1 and X_2 for the full system (2.2) are located, cf lemma 3.1. In the layer u = 2 the fast subsystem (3.6) has two additional equilibria residing on the left and right branch of the parabola M_2 , which are given by $(q_{f,\pm}(r), 0, 2)$ with

$$q_{\rm f,\pm}(r) = 1 \pm \sqrt{\frac{r}{r+0.1}}.$$
 (3.7)

Moreover, in the layer $u = u_b(r)$ system (3.6) admits the additional equilibrium $(0, 0, u_b(r))$ on the line M_1 and the equilibrium

$$(q_{b,-}(r), 0, u_b(r)), \qquad q_{b,-}(r) = 1 - \sqrt{\frac{r + u_b(r) - 2}{r + 0.1}},$$
(3.8)

on the left branch of the parabola M_2 . Thus, we wish to establish heteroclinic connections between X_1 and $(q_{f,+}(r), 0, 2)$ and between X_2 and $(0, 0, u_b(r))$. We proceed by rescaling (3.6) so that it transforms to the well-known Nagumo (or real Ginzburg–Landau) equation for which the existence theory of heteroclinics is well-established. In particular, we obtain explicit expressions for the heteroclinic solutions, which are relevant for the Melnikov analysis in the upcoming section 3.5. All in all, we arrive at the following result.

Lemma 3.3. Let D > 0, $r > \frac{2}{3}$ and $\mu, s \in \mathbb{R}$. Define $\phi : \mathbb{R} \to \mathbb{R}$ by

$$\phi(\chi) = \frac{1}{1 + e^{-\frac{1}{2}\sqrt{2}\chi}}.$$
(3.9)

If

$$2 + \mu = \frac{1}{2}\sqrt{2D(r+0.1)} (q_{\rm f,+}(r) - 2q_{\rm f,-}(r)), \qquad (3.10)$$

then the fast subsystem (3.6) admits a heteroclinic front solution

$$X_{\rm f}(\xi;r) = (q_{\rm f}(\xi;r), p_{\rm f}(\xi;r), u_{\rm f}(r))$$
$$= \left(q_{\rm f,+}(r)\phi\left(q_{\rm f,+}(r)\sqrt{\frac{r+0.1}{D}}\xi\right), q_{\rm f}'(\xi;r), 2\right), \tag{3.11}$$

connecting the hyperbolic saddles X_1 to $(q_{f,+}(r), 0, 2)$ within the layer u = 2. Moreover, if we have

$$u_{\rm b}(r) + \mu = -\frac{1}{2}\sqrt{2D(r+0.1)} \big(q_{\rm b,+}(r) - 2q_{\rm b,-}(r)\big),\tag{3.12}$$

then (3.6) possesses the heteroclinic back solution

$$X_{b}(\xi; r) = (q_{b}(\xi; r), p_{b}(\xi; r), u_{b}(r))$$

= $\left(q_{b,+}(r)\phi\left(-q_{b,+}(r)\sqrt{\frac{r+0.1}{D}}\xi\right), q_{b}'(\xi; r), u_{b}(r)\right).$ (3.13)

connecting the hyperbolic saddles X_2 to $(0, 0, u_b(r))$ within the layer $u = u_b(r)$.

Proof. Our approach is to rescale the fast subsystem (3.6) in the relevant layers, so that we arrive at the traveling-wave equation associated with the Nagumo (or real Ginzburg–Landau) equation

$$q_t = q_{xx} + q(q - \alpha)(1 - q), \tag{3.14}$$

with parameter $\alpha \in (0, 1]$, cf [45]. Thus, in the rescaled variables

$$q = q_{\rm f,+}(r)\widetilde{q}, \qquad p = \left(q_{\rm f,+}(r)\right)^2 \sqrt{\frac{r+0.1}{D}} \,\widetilde{p}, \qquad \chi = q_{\rm f,+}(r) \sqrt{\frac{r+0.1}{D}} \,\xi,$$

the fast subsystem (3.6) in the layer u = 2 reads

$$\widetilde{q}_{\chi} = \widetilde{p},$$

$$\widetilde{p}_{\chi} = c_{\rm f}(r,\mu,D)\widetilde{p} - \widetilde{q}(\widetilde{q} - \alpha_{\rm f}(r))(1 - \widetilde{q}),$$
(3.15)

with parameters

$$c_{\rm f}(r,\mu,D) = \frac{2+\mu}{q_{\rm f,+}(r)\sqrt{D(r+0.1)}}, \qquad \alpha_{\rm f}(r) = \frac{q_{\rm f,-}(r)}{q_{\rm f,+}(r)} \in (0,1).$$

We note that (3.15) indeed coincides with the traveling-wave equation associated with the Nagumo equation upon substituting the traveling-wave ansatz q(x + ct) into (3.14). Linearizing (3.15) about its equilibria (0, 0) and (1, 0) we find that both are hyperbolic saddles, where we use $\alpha_f(r) \in (0, 1)$. We are looking for a heteroclinic connecting (0, 0) and (1, 0) in (3.15).

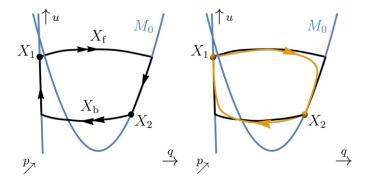


Figure 8. The left panel depicts the singular heteroclinic loop consisting of the heteroclinic connections X_f and X_b in the fast subsystem (3.6), which are established in lemma 3.3, and the orbit segments in the slow subsystem (3.2) on the manifold M_0 connecting them. The right panel depicts an actual heteroclinic loop (orange) connecting the equilibria X_1 and X_2 in system (2.2) lying in the vicinity of the singular one (black).

Inserting the parabolic ansatz $\tilde{p} = b\tilde{q}(1 - \tilde{q})$ with $b \in \mathbb{R}$ into (3.15), one observes that such a heteroclinic exists if

$$c_{\rm f}(r,\mu,D) = \sqrt{2} \left(\frac{1}{2} - \alpha_{\rm f}(r) \right),$$
 (3.16)

and is then explicitly given by (any translate of) $(\phi(\chi), \phi'(\chi))$. Thus, undoing the rescaling, we establish that the condition (3.16) boils down to (3.10), yielding the existence of the heteroclinic front solution (3.11) to the fast subsystem (3.6) connecting the hyperbolic saddles X_1 and $(q_{f,+}(r), 0, 2)$ in the layer u = 2. Using an analogous approach one finds the condition (3.12) for the existence of the heteroclinic back solution (3.13) in the layer $u = u_b(r)$.

3.3. Construction of singular heteroclinic loop

By piecing together orbit segments of the fast and slow subsystems we construct a so-called singular heteroclinic loop connecting the equilibria X_1 and X_2 . More specifically, the singular heteroclinic loop consists of four pieces. The first is the heteroclinic front connecting the equilibrium X_1 to $(q_{f,+}(r), 0, 2)$ in the fast subsystem (3.6), which was established in lemma 3.3 and corresponds a sharp interface describing a quick rise in turbulence level from the laminar flow while the centerline velocity stays roughly constant. The second is the orbit segment in the slow subsystem (3.2) connecting the point $(q_{f,+}(r), 0, 2)$ to the sink X_2 on the right-branch of the parabola M_2 , which describes a gradual decrease of the centerline velocity in the presence of turbulence up to the point where a new balance between turbulence and center velocity has been reached. The third is the heteroclinic back connecting the equilibrium X_2 to $(0, 0, u_b(r))$ in the fast subsystem (3.6), which corresponds to a sharp interface describing a quick drop to zero turbulence level while the centerline velocity is to leading order constant. Finally, the fourth is the orbit segment in the slow subsystem (3.2) connecting the point $(0, 0, u_b(r))$ to the sink X_1 on the line M_1 , which describes a gradual recovery of the centerline velocity towards the laminar profile in the absence of turbulence. We refer to figure 8 for a schematic depiction of the singular heteroclinic loop.

The existence of the singular heteroclinic loop is a direct consequence of lemmas 3.1–3.3. **Corollary 3.4.** Fix a Reynolds parameter $r > \frac{2}{3}$ and a speed $s < \min\{u_b(r), -\mu_0(r)\}$. The functions $\mu_0: (\frac{2}{3}, \infty) \rightarrow (-\frac{8}{5}, \frac{1}{66}(3\sqrt{115} - 65))$ and $D_0: (\frac{2}{3}, \infty) \rightarrow (0, \infty)$ given by

$$\mu_{0}(r) = \frac{2(2q_{b,-}(r) - q_{b,+}(r)) + u_{b}(r)(2q_{f,-}(r) - q_{f,+}(r))}{q_{b,+}(r) - 2q_{b,-}(r) + q_{f,+}(r) - 2q_{f,-}(r)},$$

$$D_{0}(r) = \frac{2(2 - u_{b}(r))^{2}}{(r + 0.1)(2q_{b,-}(r) - q_{b,+}(r) + 2q_{f,-}(r) - q_{f,+}(r))^{2}}.$$
(3.17)

satisfy (2.3) and (2.4). Moreover, the singular heteroclinic loop connecting the equilibria X_1 and X_2 exists for $D = D_0(r)$ and $\mu = \mu_0(r)$.

Proof. By lemma 3.2 the relevant orbits in the slow subsystem (3.2) exist. On the other hand, the conditions (3.10) and (3.12) for the existence of the relevant heteroclinic connections in the fast subsystem (3.6) constitute an algebraic system of equations in the parameters r, D and μ , which can be uniquely solved for D and μ yielding the solutions $D = D_0(r)$ and $\mu = \mu_0(r)$. Using $u_b(r) > 2 - r$, one readily observes that

$$q_{\mathrm{f},+}(r) - 2q_{\mathrm{f},-}(r) > 6\sqrt{\frac{5}{23}} - 1 > 1, \qquad q_{\mathrm{b},+}(r) - 2q_{\mathrm{b},-}(r) > -1,$$

for $r > \frac{2}{3}$. So, $D_0(r)$ is positive. Moreover, recalling $u_b(r) \in (\frac{6}{5}, \frac{4}{3})$ from lemma 3.1, we find $\mu_0(r) \in (-\frac{8}{5}, \frac{1}{66}(3\sqrt{115} - 65))$. Finally, (3.3) yields

$$\lim_{r \to \infty} q_{j,+}(r) = 2, \qquad \lim_{r \to \infty} q_{j,-}(r) = 0, \quad j = f, b.$$
(3.18)

Hence, (2.3) and (2.4) follow with the aid of (3.3) and (3.18).

We emphasize that the singular heteroclinic loop is purely a geometric object and does not contain actual heteroclinic connections between the equilibria X_1 and X_2 in (2.2) (even for $\varepsilon = 0$). Indeed, such heteroclinic connections are smooth, whereas the singular heteroclinic loop has sharp edges at $(q_{f,+}(r), 0, 2)$ and $(0, 0, u_b(r))$, see figure 8. However, we will prove in the next subsection that for $\varepsilon > 0$ sufficiently small an actual heteroclinic loop between X_1 and X_2 exists in (2.2) lying in the vicinity of the singular one.

Remark 3.5. In [4] one finds that the model parameters D = 0.13 and r = 1.2 in the pipe flow model (1.1) capture the regime where turbulence first begins to expand. It is interesting to note that $D_0(1.2) \approx 0.1286$, which yields that a singular heteroclinic loop exist for nearby parameter values upon selecting the wave speed $s = -\zeta - \mu_0(r)$. This indicates, in addition to the results in the current paper, that the existence of a heteroclinic loop in (2.2) might be intimately connected to the transition to fully turbulent flow.

3.4. Dynamics near the singular heteroclinic loop

We fix a Reynolds parameter $r > \frac{2}{3}$ and a speed $s < \min\{u_b(r), -\mu_0(r)\}$. By corollary 3.4 there exists a singular heteroclinic loop at parameter values $\alpha = \alpha_0$, where we use the short-hand notation

$$\alpha = (D, \mu, \varepsilon),$$
 $\alpha_0 = \alpha_0(r) = (D_0(r), \mu_0(r), 0).$

In the remaining part of this section, we will prove that an actual heteroclinic loop between the equilibria X_1 and X_2 exists in the vicinity of the singular one for parameter values $\varepsilon > 0$ and α close to α_0 , see figure 8. This requires knowledge about the dynamics in (2.2) near the singular heteroclinic loop. Of particular interest are the so-called stable and unstable manifolds of the equilibria X_1 and X_2 . The *stable manifold* $W^s_{\alpha}(X_i)$ is the union of all orbits in (2.2) converging to X_i as $\xi \to \infty$, whereas the *unstable manifold* $W^u_{\alpha}(X_i)$ is the union of all orbits in (2.2) converging to X_i as $\xi \to -\infty$. Thus, orbits in $W^s_{\alpha}(X_1)$ and $W^u_{\alpha}(X_1)$ correspond to traveling waves in the pipe flow model (1.1), whose profiles connect to the laminar state as $\xi \to +\infty$ and $\xi \to -\infty$, respectively. Similarly, orbits in $W^s_{\alpha}(X_2)$ and $W^u_{\alpha}(X_2)$ relate to traveling waves, whose profiles connect to the turbulent steady state as $\xi \to +\infty$ and $\xi \to -\infty$, respectively.

Clearly, heteroclinic fronts connecting X_1 with X_2 must lie in $W^{\rm u}_{\alpha}(X_1) \cap W^{\rm s}_{\alpha}(X_2)$ and heteroclinic backs connecting X_2 with X_1 lie in $W^{\rm s}_{\alpha}(X_1) \cap W^{\rm u}_{\alpha}(X_2)$. Thus, establishing a heteroclinic loop in (2.2) boils down to identifying parameter values α for which the intersections $W^{\rm u}_{\alpha}(X_1) \cap W^{\rm s}_{\alpha}(X_2)$ and $W^{\rm s}_{\alpha}(X_1) \cap W^{\rm u}_{\alpha}(X_2)$ are both nonempty.

To understand how such intersections behave under perturbations, the dimension of the stable and unstable manifolds $W_{\alpha}^{s/u}(X_i)$, i = 1, 2 as geometric objects is of interest. It is a basic result from dynamical systems theory that the dimension is determined by the eigenvalues of the linearization of (2.2) about the equilibrium X_i . In the following lemma, we establish that, for α close to α_0 , the linearization of (2.2) about X_i possesses two real eigenvalues of opposite sign, which are bounded away from the imaginary axis, and one real negative eigenvalue converging to 0 as $\varepsilon \downarrow 0$.

Lemma 3.6 (The relative expansion of X_i **).** *The equilibria* X_1 *and* X_2 *in* (2.2) *are hyperbolic and relatively expansive in the sense that the eigenvalues of the linearization of* (2.2) *about* X_i *satisfy*

$$\lambda_1(X_i) < \lambda_2(X_i) < 0 < \lambda_3(X_i), \text{ and } \lambda_2(X_i) + \lambda_3(X_i) > 0, i = 1, 2,$$

when $\varepsilon > 0$ is taken sufficiently small.

Proof. Taking the limit $\varepsilon \downarrow 0$ in system (2.2) we arrive at the fast subsystem (3.6). By lemma 3.3 the equilibria X_1 and X_2 are hyperbolic saddles in (3.6) in the layers u = 2 and $u = u_b(r)$, respectively. Hence, for $\varepsilon > 0$ sufficiently small, the linearization of (2.2) about X_i possesses two real eigenvalues $\lambda_1(X_i)$ and $\lambda_3(X_i)$ of opposite sign, which are bounded away from 0 as $\varepsilon \downarrow 0$, and one real eigenvalue $\lambda_2(X_i)$ converging to 0 as $\varepsilon \downarrow 0$.

Recall that upon introducing the stretched spatial coordinate $\tau = \varepsilon \xi$ system (2.2) transforms into (3.1). Thus, the eigenvalues of the linearizations of (2.2) and (3.1) about X_i are also related through rescaling by a factor ε . Taking the limit $\varepsilon \downarrow 0$ in system (3.1) we arrive at the slow subsystem (3.2), for which the equilibrium X_i is a sink by lemma 3.2. Thus, provided $\varepsilon > 0$ is sufficiently small, the linearization of (3.1) about X_i possesses a negative eigenvalue, which stays bounded as $\varepsilon \downarrow 0$. Hence, this eigenvalue must be $\varepsilon^{-1}\lambda_2(X_i)$. This proves the claim. \Box

Thus, the stable manifold $W^{s}_{\alpha}(X_{i})$ is two-dimensional and the unstable manifold $W^{u}_{\alpha}(X_{i})$ is one-dimensional. The eigenvalues $\lambda_{2}(X_{i})$ and $\lambda_{3}(X_{i})$ are called the *principal stable and unstable eigenvalues* with corresponding *principal stable and unstable eigenvectors* $e_{2}(X_{i})$ and $e_{3}(X_{i})$, respectively.

We aim to establish a heteroclinic loop by perturbing off the singular one. As outlined before, the singular heteroclinic loop, which arises at $\alpha = \alpha_0$, is not an actual heteroclinic loop connecting the equilibria X_1 and X_2 in (2.2). Indeed, setting $\varepsilon = 0$ in (2.2) yields the fast subsystem (3.6) in which the dynamics is layered, so that no heteroclinic connections between

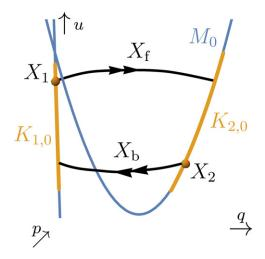


Figure 9. Depicted are the compact sets $K_{1,0}$ and $K_{2,0}$ of equilibria in the fast subsystem (3.6), which lie on the critical manifold M_0 , and the heteroclinic connections X_f and X_b , established in lemma 3.3, connecting them.

 X_1 and X_2 can exist. Although this seems a serious obstruction to obtain a heteroclinic loop by perturbing off the singular one, it is still possible using *geometric singular perturbation theory* (*GSPT*), cf [25, 37, 39, 44]. The crucial observation is that the singular heteroclinic loop is an actual heteroclinic loop connecting the *sets* M_1 and M_2 . Indeed, at $\alpha = \alpha_0$, there exist, by corollary 3.4, forward and backward heteroclinic connections between the line M_1 and the (right branch of) the parabola M_2 , see figure 9.

Hence, it makes sense to define stable and unstable manifolds associated with the relevant segments in M_1 and M_2 . Thus, we set

$$Z_1(u) = (0, 0, u), \qquad Z_2(u) = \left(1 + \sqrt{\frac{r+u-2}{r+0.1}}, 0, u\right),$$

and take compact subsets

$$K_{1,0} = \{Z_1(u) : u \in U_1\} \subset M_1, \qquad K_{2,0} = \{Z_2(u) : u \in U_2\} \subset M_2,$$

with $U_1, U_2 \subset \mathbb{R}$ such that the orbit segments of the singular heteroclinic loop on the line M_1 and on the right branch of the parabola M_2 are strictly contained in $K_{1,0}$ and $K_{2,0}$, respectively. The stable manifold $W^s_{\alpha_0}(K_{i,0})$ of the set $K_{i,0}$ consists of all orbits (locally) converging to $K_{1,0}$ as $\xi \to \infty$, whereas the unstable manifold $W^u_{\alpha_0}(K_{i,0})$ of the set $K_{i,0}$ consists of all orbits (locally) converging to $K_{i,0}$ as $\xi \to -\infty$. Clearly, the existence of the singular heteroclinic loop, cf corollary 3.4, implies that the unstable manifold $W^u_{\alpha_0}(K_{2,0})$ intersects the stable manifold $W^u_{\alpha_0}(K_{1,0})$ in system (3.6) along the heteroclinic back $X_b(\xi; r)$, and the unstable manifold $W^u_{\alpha_0}(K_{1,0})$ intersects $W^s_{\alpha_0}(K_{2,0})$ along the heteroclinic front $X_f(\xi; r)$. We prove in the upcoming sections that these intersections are transversal, i.e. the singular heteroclinic loop is nondegenerate, which is an important prerequisite for applying the results of Deng [18].

We now employ GSPT to describe the sets $K_{1,0}$ and $K_{2,0}$ and the associated stable and unstable manifolds for α close to α_0 . Linearizing the fast subsystem (3.6) about each equilibrium

point in $K_{i,0}$ for i = 1, 2, yields two nonzero eigenvalues so that it is a hyperbolic saddle in the associated layers of the fast subsystem (3.6), i.e. the compact manifold $K_{i,0}$ is *normally hyperbolic*—the calculation is similar to the one in the proof of lemma 3.3. GSPT now implies that the manifold $K_{i,0}$ persists as a (locally) invariant one-dimensional manifold $K_{i,\alpha}$ in system (2.2), which depends smoothly on α , provided α is close to α_0 .

The equilibrium $X_i \in K_{i,0}$ is a global attractor for the dynamics of the slow subsystem (3.2) restricted to $K_{i,0}$ for i = 1, 2, cf lemma 3.2. Since X_i is also an equilibrium of system (2.2) for $\alpha \neq \alpha_0$, it must serve as a global attractor for the dynamics of (2.2) restricted to the invariant manifold $K_{i,\alpha}$, too. Therefore, GSPT implies that the stable manifold $W^s_{\alpha}(X_i)$ of the equilibrium X_i in system (2.2) coincides for $\varepsilon > 0$ with the stable manifold $W^s_{\alpha}(K_{i,\alpha})$ of the invariant manifold $K_{i,\alpha}$ for i = 1, 2.

The (un)stable manifold $W^{u/s}_{\alpha}(K_{i,\alpha})$ of the invariant manifold $K_{i,\alpha}$ in (2.2) depends smoothly on α for α close to α_0 , and is at $\alpha = \alpha_0$ given by the two-dimensional union of (un)stable fibers

$$W_{\alpha_0}^{u/s}(K_{i,0}) = \bigcup_{u \in U_i} W_{\alpha_0}^{u/s}(Z_i(u)), \tag{3.19}$$

where $W_{\alpha_0}^{u/s}(Z_i(u))$ is the one-dimensional (un)stable manifold of the equilibrium $Z_i(u) \in K_{i,0}$ of the fast subsystem (3.6). Clearly, this implies that $W_{\alpha}^{u/s}(K_{i,\alpha})$ is a two-dimensional geometric object.

3.5. Melnikov analysis

As outlined in the previous subsection, our approach is to establish a heteroclinic loop in (2.2) by identifying parameter values α close to α_0 for which intersections between $W^{\rm u}_{\alpha}(X_1)$ and $W^{\rm s}_{\alpha}(X_2)$ and between $W^{\rm s}_{\alpha}(X_1)$ and $W^{\rm u}_{\alpha}(X_2)$ exist, where we exploit that $W^{\rm s}_{\alpha}(X_i)$, i = 1, 2 coincides with the stable manifold $W^{\rm s}_{\alpha}(K_{i,\alpha})$ of the locally invariant set $K_{i,\alpha}$ for $\varepsilon > 0$.

To locate such intersections we employ Melnikov's method, cf [34, 50, 57, 79]. Let us introduce the necessary mathematical framework, see also figure 10. Thus, let Σ be a plane perpendicular to the heteroclinic front $X_f(\xi; r)$ at $\xi = 0$. Then, the one-dimensional unstable manifold $W^u_{\alpha_0}(X_1)$ intersects Σ transversely at $X_f(0)$. Hence, by smooth dependency on parameters, there exists a unique intersection point X^u_{α} between $W^u_{\alpha}(X_1)$ and Σ for α close to α_0 satisfying $X^u_{\alpha_0} = X_f(0)$. On the other hand, by (3.19) the intersection of the two-dimensional stable manifold $W^s_{\alpha_0}(K_{2,0})$ with Σ is a curve through the point $X_f(0)$ parameterized by u. Consequently, the vector $e_f = (-p'_f(0; r), q'_f(0; r), 0) \in \Sigma$, which is perpendicular to the tangent vector $X'_f(0)$, is transverse to the tangent vector of the curve $\Sigma \cap W^s_{\alpha_0}(K_{2,0})$ at $X_f(0)$. Moreover, by smooth dependency on parameters, $\Sigma \cap W^s_{\alpha}(K_{2,\alpha})$ is also a one-dimensional curve depending smoothly on α for α close to α_0 . So, the line $\ell_{\alpha} \subset \Sigma$ through X^u_{α} parallel to e_f intersects the curve $\Sigma \cap W^s_{\alpha}(K_{2,0})$ in a unique point X^s_{α} , provided α is close to α_0 , with $X^s_{\alpha_0} = X_f(0)$. We have

$$X^{\rm u}_{\alpha} - X^{\rm s}_{\alpha} = Q_{\rm f}(\alpha; r)e_{\rm f},$$

for some smooth function $Q_f: \mathcal{U} \times (\frac{2}{3}, \infty) \to \mathbb{R}$, where $\mathcal{U} \subset \mathbb{R}^3$ is a small neighborhood of α_0 .

The roots of this so-called *Melnikov function* $Q_{\rm f}(\cdot; r)$ coincide with the parameter values α for which an intersection of the unstable manifold $W^{\rm u}_{\alpha}(X_1)$ with the stable manifold $W^{\rm s}_{\alpha}(K_{2,\alpha})$ exists. Since we have $W^{\rm s}_{\alpha}(K_{2,\alpha}) = W^{\rm s}_{\alpha}(X_2)$ for $\varepsilon > 0$, such an intersection for $\varepsilon > 0$ thus yields a heteroclinic front in (2.2) connecting the equilibrium X_1 to X_2 . Analogously, one constructs a Melnikov function $Q_{\rm b}(\alpha; r)$, whose roots for $\varepsilon > 0$ correspond to the parameter values α for

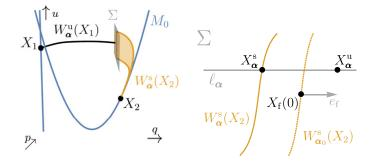


Figure 10. The left panel shows the equilibria X_1 and X_2 on the critical manifold M_0 in the dynamical system (2.2). A top view of the section Σ , which is perpendicular to the heteroclinic front $X_f(\xi; r)$ at $\xi = 0$, is depicted in the right panel. The one-dimensional unstable manifold $W^u_{\alpha}(X_1)$ intersects Σ transversally in a unique point X^u_{α} satisfying $X^u_{\alpha_0} = X_f(0)$. Moreover, the two-dimensional stable manifold $W^s_{\alpha}(X_2)$ intersects Σ in a curve (orange). The vector e_f is transversal to the curve $W^s_{\alpha_0}(X_2) \cap \Sigma$ (dashed) at the point X^u_{α} , where $X^s_{\alpha_0} = X_f(0)$. The Melnikov function $Q_f(\alpha)$ measures the distance between the points X^s_{α} and X^u_{α} .

which an intersection of the unstable manifold $W^{u}_{\alpha}(X_2)$ with the stable manifold $W^{s}_{\alpha}(K_{1,\alpha}) = W^{s}_{\alpha}(X_1)$ exists, yielding a heteroclinic back in (2.2) connecting X_2 to X_1 .

Hence, to establish a heteroclinic loop one must solve $Q_f(\alpha; r) = 0 = Q_b(\alpha; r)$ with $\alpha = (D, \mu, \varepsilon)$ and $\varepsilon > 0$. Our approach in section 3.6 will be to apply the implicit function theorem and show that these two equations can be solved for the parameters D and μ for α close to $\alpha_0 = \alpha_0(r)$ yielding functions $D(\varepsilon; r)$ and $\mu(\varepsilon; r)$ with $D(0; r) = D_0(r)$ and $\mu(0; r) = \mu_0(r)$. To verify the conditions for the implicit function theorem, one needs to compute the derivatives $\partial_D Q_{f/b}(\alpha_0(r); r)$ and $\partial_\mu Q_{f/b}(\alpha_0(r); r)$. Moreover, we later need the signs of $\partial_D Q_{f/b}(\alpha_0(r); r)$ and $\partial_\mu Q_{f/b}(\alpha_0(r); r)$ to determine whether the heteroclinic loop is single or double twisted, as elaborated in the proofs of theorems 2.5 and 2.8 in section 4.

We write the dynamical system (2.2) in the abstract form

$$\partial_{\xi} X = F(X; \boldsymbol{\alpha}, r),$$

with $F : \mathbb{R}^3 \times \mathcal{U} \times (\frac{2}{3}, \infty) \to \mathbb{R}^3$. One finds that the derivatives of $Q_j(\alpha; r)$ are explicitly given by

$$\partial_i Q_j(\boldsymbol{\alpha}_0(r); r) = -\int_{\mathbb{R}} \Psi_j(\xi; r) \cdot \partial_i F(X_j(\xi; r); \boldsymbol{\alpha}_0(r), r) \mathrm{d}\xi, \quad i = D, \mu, \ j = \mathrm{f}, \mathrm{b},$$
(3.20)

where $\Psi_i(\xi; r)$ is the solution to the adjoint variational equation

$$\partial_{\xi}\Psi = -\left(\partial_{X}F(X_{j}(\xi; r); \boldsymbol{\alpha}_{0}(r), r)\right)^{\top}\Psi$$

about the heteroclinic $X_j(\xi)$ with initial condition $\Psi_j(0; r) = e_j$. Expressions of the form (3.20) are called *Melnikov integrals* and can be derived from the variation of constants formula by applying Lyapunov–Schmidt reduction (hence the pairing with the solution to the adjoint variational equation). For slow-fast systems of the form (2.2) the derivation of (3.20) can be found in [79] (see in particular theorem 4.1 therein). In our case, one readily verifies that the relevant

solutions to the adjoint variational equation are explicitly given by

$$\Psi_{\rm f}(\xi;r) = e^{-\frac{\mu_0(r)+2}{D_0(r)}\xi} \Big(-p_{\rm f}'(\xi;r), p_{\rm f}(\xi;r), 0\Big),$$

$$\Psi_{\rm b}(\xi;r) = e^{-\frac{\mu_0(r)+\mu_{\rm b}(r)}{D_0(r)}\xi} \Big(-p_{\rm b}'(\xi;r), p_{\rm b}(\xi;r), 0\Big),$$
(3.21)

cf (3.11) and (3.13). We compute the Melnikov integral (3.20) in section 3.5.1 and section 3.5.2.

Remark 3.7. Following the planar case, cf [34] or [14, section 6.1], one might expect that the Melnikov integral (3.20) for i = f is evaluated along the singular heteroclinic front, which is the concatenation of X_f and the slow orbit segment connecting $(q_{f,+}(r), 0, 2)$ with X_2 . However, the correct intuition here is that, as u is slowly varying, it can be regarded as a parameter in the limit $\epsilon \to 0$ and, consequently, the Melnikov integral is only evaluated along the front-solution X_f of the fast problem (3.6) in the planar layer u = 2, cf (3.23). We refer to [79] for the mathematical background. Of course, similar arguments apply to the Melnikov integral along the heteroclinic back. Furthermore, we remark that the Melnikov method has been used in several fast–slow applications, e.g., see [10, 20, 43, 77].

To apply the theory of Deng and prove theorems 2.5 and 2.8 we need to show that the singular heteroclinic loop satisfies certain twisting conditions. That is, we need to understand the orientation of the intersection of the two-dimensional unstable manifold $W_{\alpha_0}^u(K_{1,0})$ with the two-dimensional stable manifold $W_{\alpha_0}^s(K_{2,0})$ along the heteroclinic front $X_f(\xi; r)$ in the fast subsystem (3.6), and similarly for the intersection of $W_{\alpha_0}^u(K_{2,0})$ with $W_{\alpha_0}^s(K_{1,0})$ along the heteroclinic back $X_b(\xi; r)$. Since *u* can be regarded as a parameter in the fast subsystem (3.6), the problem reduces to the study of the Melnikov functions $Q_f(u, D, \mu)$ associated with the heteroclinic connections $X_f(\xi; r)$ and $X_b(\xi; r)$ in the two-dimensional system

$$q_{\xi} = p,$$

$$p_{\xi} = D^{-1}((u+\mu)p - f(q,u;r)),$$
(3.22)

arising at $(u, D, \mu) = (u_f(r), D_0(r), \mu_0(r))$, with $u_f(r) = 2$, and at $(u, D, \mu) = (u_b(r), D_0(r), \mu_0(r))$, respectively. We proceed as before. Thus, we write the dynamical system (3.22) in the abstract form

$$\partial_{\xi} Y = \mathcal{F}(Y; u, D, \mu, r),$$

with $\mathcal{F}: \mathbb{R}^2 \times \mathbb{R} \times \mathcal{V} \times (\frac{2}{3}, \infty) \to \mathbb{R}^2$, where $\mathcal{V} \subset \mathbb{R}^2$ is a small neighborhood of $(D_0(r), \mu_0(r))$, and find that the associated derivatives are explicitly given by

$$\partial_i \mathcal{Q}_j(u_j(r), D_0(r), \mu_0(r); r) = -\int_{\mathbb{R}} \widetilde{\Psi}_j(\xi; r) \cdot \partial_i \times \mathcal{F}\big(Y_j(\xi); u_j(r), D_0(r), \mu_0(r), r\big) \mathrm{d}\xi, \qquad (3.23)$$

for $i = u, D, \mu$ and j = f, b with

$$\widetilde{\Psi}_{f}(\xi;r) = e^{-\frac{\mu_{0}(r)+2}{D_{0}(r)}\xi} \left(-p_{f}'(\xi), p_{f}(\xi;r)\right),$$

$$\widetilde{\Psi}_{b}(\xi;r) = e^{-\frac{\mu_{0}(r)+\mu_{b}(r)}{D_{0}(r)}\xi} \left(-p_{b}'(\xi), p_{b}(\xi;r)\right).$$
(3.24)

Clearly, it holds

$$\partial_i \mathcal{Q}_i(u_i(r), D_0(r), \mu_0(r); r) = \partial_i \mathcal{Q}_i(\alpha_0(r); r),$$

for i = D, μ and j = f, b, cf (3.20). Thus, it remains to determine $\partial_u Q_j(u_j(r), D_0(r), \mu_0(r); r)$, whose computation can also be found in the upcoming sections section 3.5.1 and section 3.5.2.

3.5.1. Computation of Melnikov integrals along the heteroclinic front

Using (3.20) and (3.21) we compute

$$\partial_{\mu}Q_{\rm f}(oldsymbol{lpha}_0(r);r) = -\int_{\mathbb{R}} rac{{
m e}^{-rac{\mu_0(r)+2}{D_0(r)}\xi}p_{
m f}(\xi;r)^2}{D_0(r)}{
m d}\xi = rac{q_{
m f,+}(r)^2(r+0.1)}{D_0(r)^2}\widehat{M}_{
m f}(r),$$

with

$$\widehat{M}_{f}(r) = -\frac{q_{f,+}(r)D_{0}(r)\sqrt{2}\left(q_{f,+}(r) - 2q_{f,-}(r)\right)}{2(\mu_{0}(r) + 2)} \int_{\mathbb{R}} e^{-\sqrt{2}\left(\frac{1}{2} - \frac{q_{f,-}(r)}{q_{f,+}(r)}\right)\chi} \phi'(\chi)^{2} d\chi < 0.$$
(3.25)

Moreover, using (3.10), (3.11), (3.20) and (3.21) we obtain

$$\begin{aligned} \partial_D Q_{\rm f}(\boldsymbol{\alpha}_0(r);r) &= \int_{\mathbb{R}} \frac{p_{\rm f}(\xi;r) \big((\mu_0(r)+2) p_{\rm f}(\xi;r) - q_{\rm f}(\xi;r) \big(r - (r+0.1)(q_{\rm f}(\xi;r)-1)^2\big) \big)}{{\rm e}^{\frac{\mu_0(r)+2}{D_0(r)}\xi} D_0(r)^2} {\rm d}\xi \\ &= \frac{q_{\rm f,+}(r)^2 (r+0.1)}{D_0(r)^2} M_{\rm f}(r), \end{aligned}$$

with

$$M_{\rm f}(r) = \frac{q_{\rm f,+}(r)}{2} \sqrt{2} (q_{\rm f,+}(r) - 2q_{\rm f,-}(r)) \int_{\mathbb{R}} e^{-\sqrt{2} \left(\frac{1}{2} - \frac{q_{\rm f,-}(r)}{q_{\rm f,+}(r)}\right) \chi} \phi'(\chi)^2 d\chi + \frac{0.1}{r+0.1} \int_{\mathbb{R}} e^{-\sqrt{2} \left(\frac{1}{2} - \frac{q_{\rm f,-}(r)}{q_{\rm f,+}(r)}\right) \chi} \phi'(\chi) \phi(\chi) d\chi - 2q_{\rm f,+}(r) \int_{\mathbb{R}} e^{-\sqrt{2} \left(\frac{1}{2} - \frac{q_{\rm f,-}(r)}{q_{\rm f,+}(r)}\right) \chi} \phi'(\chi) \phi(\chi)^2 d\chi + q_{\rm f,+}(r)^2 \int_{\mathbb{R}} e^{-\sqrt{2} \left(\frac{1}{2} - \frac{q_{\rm f,-}(r)}{q_{\rm f,+}(r)}\right) \chi} \phi'(\chi) \phi(\chi)^3 d\chi.$$
(3.26)

Although the integrals in $M_f(r)$ can be computed explicitly, we refrain from doing so as the obtained expressions are highly involved. Instead, we determine $M_f(r)$ in the limit $r \to \infty$. Using (3.3) and (3.18) we find

$$\lim_{r\to\infty}M_{\rm f}(r)=\frac{1}{3}.$$

Hence, for $r > \frac{2}{3}$ sufficiently large, $\partial_D Q_f(\alpha_0(r); r)$ is positive. The plot in figure 11(a) suggests that $\partial_D Q_f(\alpha_0(r); r)$ is in fact positive for all $r > \frac{2}{3}$.

As outlined in section 3.5, the third Melnikov integral to compute along the heteroclinic front is $\partial_u Q_f(u_f(r), D_0(r), \mu_0(r); r)$. Thus, using (3.10), (3.11), (3.23) and (3.24) we obtain

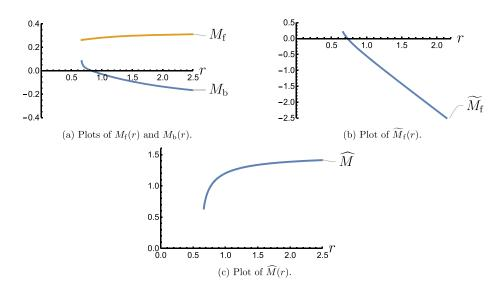


Figure 11. Plots of Melnikov integrals as a function of *r*.

$$\begin{aligned} \partial_u \mathcal{Q}_{\mathbf{f}}(u_{\mathbf{f}}(r), D_0(r), \mu_0(r); r) &= -\int_{\mathbb{R}} \frac{e^{-\frac{\mu_0(r)+2}{D_0(r)}\xi} p_{\mathbf{f}}(\xi; r)(p_{\mathbf{f}}(\xi; r) - q_{\mathbf{f}}(\xi; r))}{D_0(r)} d\xi \\ &= \frac{q_{\mathbf{f},+}(r)^2}{D_0(r)} \widetilde{M}_{\mathbf{f}}(r), \end{aligned}$$

with

$$\widetilde{M}_{f}(r) = -q_{f,+}(r)\sqrt{\frac{r+0.1}{D_{0}(r)}} \int_{\mathbb{R}} e^{-\sqrt{2}\left(\frac{1}{2} - \frac{q_{f,-}(r)}{q_{f,+}(r)}\right)\chi} \phi'(\chi)^{2} d\chi + \int_{\mathbb{R}} e^{-\sqrt{2}\left(\frac{1}{2} - \frac{q_{f,-}(r)}{q_{f,+}(r)}\right)\chi} \phi'(\chi)\phi(\chi)d\chi.$$
(3.27)

Again, we refrain from computing $\widetilde{M}_{\rm f}(r)$ explicitly, and determine its value in the limit $r \to \infty$. Using (2.4), (3.3) and (3.18) we find

$$\lim_{r\to\infty}\widetilde{M}_{\rm f}(r)=-\infty.$$

Hence, for $r > \frac{2}{3}$ sufficiently large, $\partial_u Q_f(u_f(r), D_0(r), \mu_0(r); r)$ is negative. Numerical computations, see also the plot in figure 11(b), suggest that $\partial_u Q_f(u_f(r), D_0(r), \mu_0(r); r)$ is negative for all r > 0.72946, whereas it is positive for $r \in (\frac{2}{3}, 0.72946)$, see also hypothesis 2.7.

3.5.2. Computation of Melnikov integrals along the heteroclinic back

Using (3.20) and (3.21) we compute

$$\partial_{\mu}Q_{\mathsf{b}}(\alpha_{0}(r);r) = -\int_{\mathbb{R}} \frac{e^{-\frac{\mu_{0}(r)+\mu_{\mathsf{b}}(r)}{D_{0}(r)}\xi}p_{\mathsf{b}}(\xi;r)^{2}}{D_{0}(r)}d\xi \frac{q_{\mathsf{b},+}(r)^{2}(r+0.1)}{D_{0}(r)^{2}}\widehat{M}_{\mathsf{b}}(r),$$

with

$$\widehat{M}_{b}(r) = -\frac{q_{b,+}(r)\sqrt{2}\left(q_{b,+}(r) - 2q_{b,-}(r)\right)}{2(\mu_{0}(r) + u_{b}(r))} \int_{\mathbb{R}} e^{-\sqrt{2}\left(\frac{1}{2} - \frac{q_{b,-}(r)}{q_{b,+}(r)}\right)\chi} \phi'(\chi)^{2} d\chi < 0.$$
(3.28)

Moreover, using (3.12), (3.13), (3.20) and (3.21) we arrive at

$$\begin{split} \partial_D Q_{\mathbf{b}}(\boldsymbol{\alpha}_0(r);r) &= \int_{\mathbb{R}} \frac{p_{\mathbf{b}}(\xi;r) \big((\mu_0(r) + u_{\mathbf{b}}(r)) p_{\mathbf{b}}(\xi;r) - q_{\mathbf{b}}(\xi;r) \big(r - (r+0.1)(q_{\mathbf{b}}(\xi;r) - 1)^2 \big) \big)}{\mathrm{e}^{\frac{\mu_0(r) + \mu_{\mathbf{b}}(r)}{D_0(r)}\xi} D_0(r)^2} \mathrm{d}\xi \\ &= \frac{q_{\mathbf{b},+}(r)^2 (r+0.1)}{D_0(r)^2} M_{\mathbf{b}}(r), \end{split}$$

with

$$M_{b}(r) = -\frac{q_{b,+}(r)}{2} \sqrt{2} \left(q_{b,+}(r) - 2q_{b,-}(r) \right) \int_{\mathbb{R}} e^{-\sqrt{2} \left(\frac{1}{2} - \frac{q_{b,-}(r)}{q_{b,+}(r)} \right) \chi} \phi'(\chi)^{2} d\chi + \frac{u_{b}(r) - 2.1}{r + 0.1} \int_{\mathbb{R}} e^{-\sqrt{2} \left(\frac{1}{2} - \frac{q_{b,-}(r)}{q_{b,+}(r)} \right) \chi} \phi'(\chi) \phi(\chi) d\chi + 2q_{b,+}(r) \int_{\mathbb{R}} e^{-\sqrt{2} \left(\frac{1}{2} - \frac{q_{b,-}(r)}{q_{b,+}(r)} \right) \chi} \phi'(\chi) \phi(\chi)^{2} d\chi - q_{b,+}(r)^{2} \int_{\mathbb{R}} e^{-\sqrt{2} \left(\frac{1}{2} - \frac{q_{b,-}(r)}{q_{b,+}(r)} \right) \chi} \phi'(\chi) \phi(\chi)^{3} d\chi.$$
(3.29)

Again, we proceed by computing $M_b(r)$ in the limit $r \to \infty$. Using (3.3) and (3.18) we find

$$\lim_{r\to\infty}M_{\rm b}(r)=-\frac{1}{3}.$$

Hence, for $r > \frac{2}{3}$ sufficiently large, $\partial_D Q_b(\alpha_0(r); r)$ is negative.

For establishing a nondegenerate heteroclinic loop via the implicit function theorem in the upcoming section 3.6, one requires that the Jacobi matrix $(\partial_{D,\mu}Q_i(\alpha_0(r); r))_{i=f,b}$, associated with the algebraic system of equations $Q_f(\alpha; r) = 0 = Q_b(\alpha; r)$, is invertible, which is the case precisely if the quantity

$$\widehat{M}(r) \coloneqq \frac{\partial_D \mathcal{Q}_{\mathsf{b}}(\alpha_0(r); r)}{\partial_\mu \mathcal{Q}_{\mathsf{b}}(\alpha_0(r); r)} - \frac{\partial_D \mathcal{Q}_{\mathsf{f}}(\alpha_0(r); r)}{\partial_\mu \mathcal{Q}_{\mathsf{f}}(\alpha_0(r); r)} = \frac{M_{\mathsf{b}}(r)}{\widehat{M}_{\mathsf{b}}(r)} - \frac{M_{\mathsf{f}}(r)}{\widehat{M}_{\mathsf{f}}(r)},$$
(3.30)

is non-zero. For sufficiently large $r > \frac{2}{3}$, it follows rigorously by the previous observations that $\widehat{M}(r)$ is positive, and hence non-zero. On the other hand, the plot in figure 11(c) suggests that $\widehat{M}(r)$ is in fact non-zero for all $r > \frac{2}{3}$, which indicates that the nondegeneracy hypothesis $\widehat{M}(r) \neq 0$ is always satisfied.

The last Melnikov integral to compute along the heteroclinic back is $\partial_u Q_b(u_b(r), D_0(r); r)$. Thus, using (3.23) and (3.24) we obtain

$$\partial_u \mathcal{Q}_{\mathsf{b}}(u_{\mathsf{b}}(r), D_0(r), \mu_0(r); r) = -\int_{\mathbb{R}} \frac{e^{-\frac{\mu_0(r) + u_{\mathsf{b}}(r)}{D_0(r)}\xi} p_{\mathsf{b}}(\xi; r)(p_{\mathsf{b}}(\xi; r) - q_{\mathsf{b}}(\xi; r))}{D_0(r)} d\xi$$

It directly follows from (3.13) that $q_b(\xi; r)$ is a monotonically decreasing back connecting $q = q_{b,+}(r) > 0$ with q = 0. Hence, the Melnikov integral $\partial_u Q_b(u_b(r), D_0(r), \mu_0(r); r)$ is negative for all $r > \frac{2}{3}$.

3.6. Establishing the heteroclinic loop

We can now use the Melnikov computations of the previous subsection to establish the existence of heteroclinic loops for $\varepsilon > 0$ sufficiently small and particular parameter combinations $(\widehat{D}(\varepsilon, r), \widehat{\mu}(\varepsilon, r))$. The heteroclinic loop is a critical dynamical object about which the dynamics are organized; in particular, its existence formalizes the occurrence of turbulent puffs, as transitions from the laminar to the turbulent state and back. The nondegeneracy of the heteroclinic loop guarantees the continuation of such heteroclinic connections along different parameter curves, yielding a large variety of traveling waves exhibiting turbulent patches, see theorems 2.5 and 2.8 and their proofs in the upcoming section 4.

Lemma 3.8 (Existence of heteroclinic loop). Let $r > \frac{2}{3}$ be such that $\widehat{M}(r) \neq 0$. Then, there exists $\varepsilon_0(r) > 0$ such that for each $\varepsilon \in (0, \varepsilon_0(r))$ there is a parameter combination $\alpha(\varepsilon; r) = (\widehat{D}(\varepsilon, r), \widehat{\mu}(\varepsilon, r), \varepsilon)$ such that the ODE (2.2) has a heteroclinic loop, i.e. it possesses both a heteroclinic orbit X_f^{ε} from X_1 to X_2 and a heteroclinic orbit X_b^{ε} from X_2 to X_1 . The stable manifold $W_{\alpha(\varepsilon;r)}^{\varepsilon}(K_{2,\alpha(\varepsilon;r)})$ and the unstable manifold $W_{\alpha(\varepsilon;r)}^{u}(K_{1,\alpha(\varepsilon;r)})$ intersect transversally along X_f^{ε} , and similarly $W_{\alpha(\varepsilon;r)}^{s}(K_{1,\alpha(\varepsilon;r)})$ and $W_{\alpha(\varepsilon;r)}^{u}(K_{2,\alpha(\varepsilon;r)})$ intersect transversally along X_b^{ε} . Finally, the functions $\widehat{D}(\varepsilon, r)$ and $\widehat{\mu}(\varepsilon, r)$ are smoothly dependent on their parameters and satisfy (2.5).

Proof. Note that the persistence of the stable and unstable manifolds about the singular limit $\varepsilon = 0$ is discussed in section 3.4. In addition, we have already established there that, for $\alpha_0 = \alpha_0(r) = (D_0(r), \mu_0(r), 0)$, the one-dimensional unstable manifold $W^u_{\alpha_0}(X_1)$ intersects the two-dimensional stable manifold $W^s_{\alpha_0}(K_{2,0})$ along the heteroclinic front solution $X_f(\xi; r) = (q_f(\xi; r), p_f(\xi; r), 0)$ which implies that, due to the fibering (3.19), the two-dimensional unstable manifold $W^u_{\alpha_0}(K_{1,0})$ intersects $W^s_{\alpha_0}(K_{2,0})$ along the heteroclinic front. Similarly, at $\alpha = \alpha_0$ the one-dimensional unstable manifold $W^u_{\alpha_0}(K_{2,0})$, intersects the two-dimensional stable manifold $W^u_{\alpha_0}(K_{2,0})$ along the heteroclinic front. Similarly, at $\alpha = \alpha_0$ the one-dimensional unstable manifold $W^u_{\alpha_0}(K_{2,0})$, intersects the two-dimensional stable manifold $W^s_{\alpha_0}(K_{1,0})$ in system (3.6) along the heteroclinic back solution $X_b(\xi; r) = (q_b(\xi; r), p_b(\xi; r), u_b(r))$.

We can construct the continuation of the intersections of these manifolds for $\varepsilon > 0$ sufficiently small via Melnikov's method, using the computations in section 3.5: since $\partial_{\mu}Q_{f}(\alpha_{0}(r); r) \neq 0$, we conclude with the implicit function theorem that the solutions of $Q_{f}(\alpha; r) = 0$ can be expressed as a function $\mu = \mu_{f,0}(D; \varepsilon)$, near $\alpha_{0} = (D_{0}(r), \mu_{0}(r), 0)$, such that $\mu_{f,0}(D_{0}(r); 0) = \mu_{0}(r)$. In particular, the continuation of the front heteroclinic, as an intersection of $W_{\alpha}^{u}(X_{1})$ and $W_{\alpha}^{s}(K_{2,0}) = W_{\alpha}^{s}(X_{2})$, is established for the parameter values $\alpha = (D, \mu_{f,0}(D; \varepsilon), \varepsilon)$ with $\varepsilon > 0$. The connection between $W_{\alpha}^{u}(X_{2})$ and $W_{\alpha}^{s}(K_{1,0}) = W_{\alpha}^{s}(X_{1})$ can be established analogously by recalling from section 3.5 that $\partial_{\mu}Q_{b}(\alpha_{0}(r); r) \neq 0$, yielding a function $\mu = \mu_{b,0}(D; \varepsilon)$ satisfying $\mu_{b,0}(D_{0}(r); 0) = \mu_{0}(r)$.

Additionally, by the fact that $\widehat{M}(r) \neq 0$, we know, by the implicit function theorem, that

$$\frac{\partial \mu_{f,0}}{\partial D}(D_0(r);0) = \frac{\partial_D Q_{\rm f}(\alpha_0(r);r)}{\partial_\mu Q_{\rm f}(\alpha_0(r);r)} \neq \frac{\partial_D Q_{\rm b}(\alpha_0(r);r)}{\partial_\mu Q_{\rm b}(\alpha_0(r);r)} = \frac{\partial \mu_{\rm b,0}}{\partial D}(D_0(r);0).$$

Hence, provided $\varepsilon > 0$ is sufficiently small, the curves $\mu_{f,0}(\cdot; \varepsilon)$ and $\mu_{b,0}(\cdot; \varepsilon)$ in the (μ, D) parameter plane intersect transversely near $(D_0(r), \mu_0(r))$ at some point $(\widehat{D}(\varepsilon, r), \widehat{\mu}(\varepsilon, r))$, where
we have a heteroclinic loop of trajectories X_f^{ε} from X_1 to X_2 and X_b^{ε} from X_2 to X_1 . By the implicit
function theorem the functions $\widehat{D}(\varepsilon, r)$ and $\widehat{\mu}(\varepsilon, r)$ depend smoothly on their variables.

Let $\alpha(\varepsilon; r) = (\widehat{D}(\varepsilon, r), \widehat{\mu}(\varepsilon, r), \varepsilon)$. Note that $\widehat{M}(r) \neq 0$ implies that the Jacobi matrix

$$\begin{pmatrix} \partial_{\mu}Q_{\rm f}(\boldsymbol{\alpha}(\varepsilon;r);r) & \partial_{D}Q_{\rm f}(\boldsymbol{\alpha}(\varepsilon;r);r) \\ \partial_{\mu}Q_{\rm b}(\boldsymbol{\alpha}(\varepsilon;r) & \partial_{D}Q_{\rm b}(\boldsymbol{\alpha}(\varepsilon;r) \end{pmatrix}, \end{cases}$$

is invertible for $\varepsilon > 0$ sufficiently small. Hence, the transverse crossing of the stable and unstable manifolds $W^{u}_{\alpha(\varepsilon;r)}(K_{1,\alpha(\varepsilon;r)})$ and $W^{s}_{\alpha(\varepsilon;r)}(K_{2,\alpha(\varepsilon;r)})$ along the heteroclinic front X^{ε}_{f} follows. Similarly, $W^{u}_{\alpha(\varepsilon;r)}(K_{2,\alpha(\varepsilon;r)})$ and $W^{s}_{\alpha(\varepsilon;r)}(K_{1,\alpha(\varepsilon;r)})$ intersect transversely along the heteroclinic back X^{ε}_{b} .

We note that the proof of theorem 2.2 follows directly from corollary 3.4 and the above lemma 3.8.

4. Proofs of theorems 2.5 and 2.8

We wish to apply Deng's general results [18] on the bifurcations of a single twisted and double twisted heteroclinic loop in order to prove theorems 2.5 and 2.8, respectively. To do so, we must verify five conditions for the heteroclinic loop obtained in lemma 3.8, see also [19, theorem 2.1]. In this section, we will establish those conditions one by one.

The first condition concerns the relative expansion of the equilibria X_1 and X_2 of the heteroclinic loop and is already given by our statement in lemma 3.6. The second condition is the transverse crossing of the stable and unstable manifolds $W^{s/u}_{\alpha(\varepsilon;r)}(K_{i,\alpha(\varepsilon;r)})$, i = 1, 2 along the heteroclinic connections X_f^{ε} and X_b^{ε} , which was established in lemma 3.8. The third condition concerns the nondegeneracy of the heteroclinic loop, which is the content of the following lemma.

Lemma 4.1 (Nondegeneracy of heteroclinic loop). Assume hypothesis 2.7 is satisfied. There exists $r_0 > \frac{2}{3}$ such that for $r \in (\frac{2}{3}, \frac{2}{3} + \gamma) \cup (r_0, \infty)$ the heteroclinic loop established in lemma 3.8 is nondegenerate in the sense that:

- (a) The heteroclinic front $X_{\rm f}^{\varepsilon}(\xi)$ is asymptotically tangent to the principal stable eigenvector $e_2(X_2)$ of X_2 as $\xi \to \infty$, and the principal unstable eigenvector $e_3(X_1)$ of X_1 as $\xi \to -\infty$, respectively, and the same holds true for the heteroclinic back $X_{\rm b}^{\varepsilon}(\xi)$ with X_2 and X_1 interchanged;
- (b) The strong inclination conditions

$$\lim_{\xi \to -\infty} T_{X_{\mathbf{f}}^{\varepsilon}(\xi)} W^{\mathbf{s}}_{\alpha(\varepsilon;r)}(X_2) = T_{X_1} W^{\mathbf{u}}_{\alpha(\varepsilon;r)}(X_1) + T_{X_1} W^{\mathbf{ss}}_{\alpha(\varepsilon;r)}(X_1),$$

are met, where T_pW denotes the tangent space of a manifold W at the base point $p \in W$ and

$$W^{s}_{\alpha(\varepsilon;r)}(X_{i}), W^{u}_{\alpha(\varepsilon;r)}(X_{i}), and W^{ss}_{\alpha(\varepsilon;r)}(X_{i})$$

are the (two-dimensional) stable, (one-dimensional) unstable and (one-dimensional) strong stable manifolds, respectively. Similarly, we have

$$\lim_{\xi \to -\infty} T_{X_b^{\varepsilon}(\xi)} W_{\alpha(\varepsilon;r)}^{\mathrm{s}}(X_1) = T_{X_2} W_{\alpha(\varepsilon;r)}^{\mathrm{u}}(X_2) + T_{X_2} W_{\alpha(\varepsilon;r)}^{\mathrm{ss}}(X_2).$$

Proof. (i) Convergence along the principal stable eigenvector $e(X_2)$ for the heteroclinic front can be derived by observing that X_f^{ε} is, by continuity, not contained in the strong stable manifold $W_{\alpha(\varepsilon;r)}^{ss}(X_2)$, because $W_{\alpha_0(r)}^{ss}(X_2)$ lies in the layer $u = u_b(r)$ in the fast subsystem (3.6), whereas the orbit of X_f^{ε} approaches the singular heteroclinic front as $\varepsilon \downarrow 0$, which consists of the heteroclinic X_f in the fast subsystem (3.6) in the layer u = 2 and the slow orbit segment in the slow subsystem (3.2) connecting $(q_{f,+}(r), 0, 2)$ with X_2 , cf figure 8. Convergence along the principal unstable eigenvector of X_1 follows directly from the fact that the linearization about the equilibrium X_1 has only one unstable eigenvalue, cf lemma 3.6. The statement for the heteroclinic back is obtained analogously.

(ii) For showing the strong inclination property, we can use

$$\partial_u \mathcal{Q}_i(u_i(r), D_0(r), \mu_0(r); r) \neq 0,$$

for j = f, b, which follows from the analysis in section 3.5 in combination with hypothesis 2.7 for $r \in (\frac{2}{3}, \frac{2}{3} + \gamma) \cup (r_0, \infty)$ for some $r_0 > 0$ sufficiently large. Specifically, this implies that $W^s_{\alpha_0}(K_{j,0})$ and $W^u_{\alpha_0}(K_{i,0})$ intersect transversely and the strong inclination property is then satisfied by the strong λ -lemma [17] for the manifolds at $\varepsilon = 0$. Due to robustness of the strong inclination property, we can deduce the statement for sufficiently small $\varepsilon > 0$.

The fourth condition, as stated in the lemma below, concerns the continuation of the corresponding heteroclinics associated with fronts and backs, respectively.

Lemma 4.2 (Continuation of X_i^{ε}). Consider the heteroclinic loop established in lemma 3.8. There are two curves zero-het^{ε}₁₂ and zero-het^{ε}₂₁ in the (D, μ) -parameter plane (see also figure 4), which intersect transversely at $(\widehat{D}(\varepsilon, r), \widehat{\mu}(\varepsilon, r))$ such that for $\alpha = (D, \mu, \varepsilon)$, with $\varepsilon > 0$ sufficiently small and $(D, \mu) \in 0$ -het^{ε}₁₂, there is a simple heteroclinic orbit $X_{f,\alpha}$ from X_1 to X_2 being the continuation of X_f in the sense that $X_{f,\alpha(\varepsilon;r)} = X_f^{\varepsilon}$ and $X_{f,\alpha}(\xi)$ is continuous in ξ and $\alpha = (D, \mu, \varepsilon)$ for (D, μ) along the curve zero-het^{ε}₂₁ corresponding to heteroclinic orbits $X_{b,\alpha}(\xi)$ being the continuation of the heteroclinic orbits $X_{b,\alpha}(\xi)$ being the continuation of the heteroclinic back X_b^{ε} .

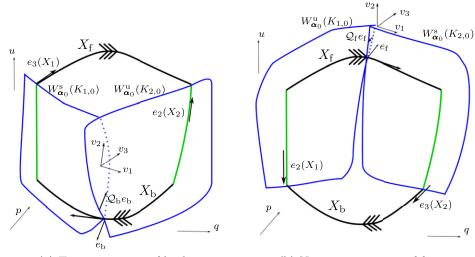
Proof. The follows directly from the existence of the curves $\mu = \mu_{f,0}(D; \varepsilon)$ and $\mu = \mu_{b,0}(D; \varepsilon)$, corresponding to simple heteroclinic front and back connections between X_1 and X_2 , as established in the proof of lemma 3.8.

The final condition concerns the twist properties of the heteroclinic loop and yields the distinction between the statements in theorem 2.5 (single twisted) and theorem 2.8 (double twisted). We will establish this condition in the upcoming two subsections.

4.1. Single twisted regime

The twist properties of the established nondegenerate heteroclinic loop are crucial for obtaining the adequate bifurcation diagram, see [35, hypothesis 5.16]. In fact, for large *r*, the geometry of our model yields a single twist. To describe such a twist along the back we use that the principal stable and unstable eigenvectors $e_2(X_2)$ and $e_3(X_1)$ are transverse to the principal eigenvectors $e_3(X_2)$ and $e_2(X_1)$, which are by lemma 4.1 tangent to the back as $\xi \to \infty$ and $\xi \to -\infty$, respectively, see figure 12(a). Similarly, we use the principal eigenvectors $e_2(X_1)$ and $e_3(X_1)$ to describe twist properties along the front, see figure 12(b).

Lemma 4.3 (Single twist of the heteroclinic loop). Consider the heteroclinic loop established in lemma 3.8. For sufficiently large $r > \frac{2}{3}$, the principal eigenvectors $e_2(X_2)$ and $e_3(X_1)$ point to opposite sides of the tangent space $T_{X_b^c(\xi)}W_{\alpha(\varepsilon;r)}^s(X_1)$ as $\xi \to -\infty$ and $\xi \to +\infty$,



(a) Twist geometry of back (b) No twist geometry of front

Figure 12. Sketches of the intersections of the stable and unstable manifolds and the directions of the principal stable and unstable eigenvectors in the singular limit $\varepsilon \downarrow 0$. In the left panel, we depict the separation of the manifolds $W_{\alpha_0}^s(K_{1,0})$ and $W_{\alpha_0}^u(K_{2,0})$, as measured by $Q_b(\alpha_0(r); r)e_b$. We have $\partial_u Q_b(\alpha_0(r); r) < 0$ so that $W_{\alpha_0}^s(K_{1,0})$ points towards the viewer and $e_2(X_2)$ and $e_3(X_1)$ point to opposite sides of $W_{\alpha_0}^s(K_{1,0})$, yielding the twist property. In the right panel, we depict the separation of the manifolds $W_{\alpha_0}^s(K_{2,0})$ and $W_{\alpha_0}^u(K_{1,0})$, as measured by $Q_f(\alpha_0(r); r)e_f$. We depict the situation for $\partial_u Q_f(\alpha_0(r); r) < 0$ so that $W_{\alpha_0}^s(K_{1,0})$, yielding no twist property as in lemma 4.3. Note that for $\partial_u Q_f(\alpha_0(r); r) > 0$, as in lemma 4.4, there is a twist about the front as well.

respectively, which means that the heteroclinic back X_b^{ε} is twisted. Furthermore, $e_2(X_1)$ and $e_3(X_2)$ point to the same sides of $T_{X_f^{\varepsilon}(\xi)}W_{\alpha(\varepsilon;r)}^s(X_2)$ as $\xi \to -\infty$ and $\xi \to +\infty$, respectively, which means that the heteroclinic front X_f^{ε} is not twisted.

Proof. We argue at the hand of figure 12. Recall from section 3.4 that the stable manifold $W^{s}_{\alpha}(K_{1,\alpha})$ depends smoothly on α for α close to α_{0} . Moreover, for $\varepsilon > 0$ we have $W^{s}_{\alpha}(K_{1,\alpha}) = W^{s}_{\alpha}(X_{1})$. So, by continuous dependency on ε , it suffices to show that $e_{3}(X_{1})$ and $e_{2}(X_{2})$ point to opposite sides of $W^{s}_{\alpha_{0}}(K_{1,0})$. We can deduce this fact from $\partial_{u}\mathcal{Q}_{b}(\alpha_{0}(r); r) < 0$, see section 3.5, which determines the relative positions of $W^{s}_{\alpha_{0}}(K_{1,0})$ and $W^{u}_{\alpha_{0}}(K_{2,0})$, see figure 12(a). Hence, we establish the twist of the heteroclinic X^{ε}_{b} .

On the other hand, one can observe analogously that $\partial_u \mathcal{Q}_f(\alpha_0(r); r) < 0$ implies that $e_3(X_2)$ and $e_2(X_1)$ point to the same side of $W^s_{\alpha_0}(K_{2,0})$, see figure 12(b). Hence, we obtain that X_f^{ε} is not twisted.

Having shown the above lemmas 3.6, 3.8, 4.1, 4.2 and 4.3, theorem 2.5 now follows from [35, theorem 5.27], taking $s = -\mu - \zeta$, see also [19].

4.2. Double twisted regime

We now turn to the intermediate Reynolds number regime, where we establish that the heteroclinic loop is double twisted. **Lemma 4.4 (Double twist of the heteroclinic loop).** Consider the heteroclinic loop established in lemma 3.8. Assume hypothesis 2.7 is satisfied. For $r \in (\frac{2}{3}, \frac{2}{3} + \gamma)$, the principal eigenvectors $e_2(X_2)$ and $e_3(X_1)$ point to opposite sides of the tangent space $T_{X_b^{\varepsilon}(\xi)}W_{\alpha(\varepsilon;r)}^s(X_1)$ as $\xi \to -\infty$ and $\xi \to +\infty$, respectively, which means that the heteroclinic back X_b^{ε} is twisted. Furthermore, $e_2(X_1)$ and $e_3(X_2)$ also point to opposite sides of $T_{X_f^{\varepsilon}(\xi)}W_{\alpha(\varepsilon;r)}^s(X_2)$ as $\xi \to -\infty$ and $\xi \to +\infty$, respectively, which means that the heteroclinic front X_f^{ε} is also twisted.

Proof. Consider again figure 12. Observe that the twist of X_b^{ε} is established as in the proof of lemma 4.3, since we have again $\partial_u Q_b(\alpha_0(r); r)u < 0$, cf section 3.5.

On the other hand, due to $\partial_u Q_f(\alpha_0(r); r) > 0$, cf hypothesis 2.7, the vectors $e_2(X_1)$ and $e_3(X_2)$ point to opposite sides of $W^s_{\alpha_0}(K_{2,0})$. Hence, we obtain that, for sufficiently small $\varepsilon > 0$, the heteroclinic front X_f^{ε} is also twisted. In particular, we are in the situation of [35, hypothesis 5.16(iii)].

Having shown the above lemmas 3.6, 3.8, 4.1, 4.2 and 4.4, theorem 2.8 now follows from [35, theorem 5.27], see also [19].

5. Discussion and outlook

Our main result identifies the precise mechanism leading to the rise of turbulent spatio-temporal structures in the intermediate Reynolds number regime for the model (1.1) and (1.2). The model was previously validated experimentally and numerically via simulations of the full Navier–Stokes equations, precisely in this intermediate Reynolds number regime [4]. The main organizing center of the chaotic structures turns out to be a heteroclinic loop in the associated singularly perturbed traveling-wave equation. We anticipate that, although we have identified a large variety of spatio-temporal structures mediating the transition to turbulence, there could be many further interesting bifurcations of (1.1) and (1.2). To investigate these, it seems natural to exploit relations of (1.1) and (1.2) with the FitzHugh–Nagumo (FHN) PDE, which is also bistable but has no advective term. For FHN, there are several works, which study bifurcation structures varying multiple parameters over broad ranges [12, 19, 28, 29]. In the context of FHN, the question of stability of complex spatio-temporal waves has also raised quite a bit of attention [11, 55, 69]. However, it seems doubtful whether long-term asymptotic stability of waves is the correct concept to unravel the transition to turbulence, where transient chaotic structures might play a much more prominent role [26, 47]. Therefore, we believe that it is of primary importance to understand even more about the organization of invariant solutions in phase and parameter space.

Furthermore, we have also studied (1.1) and (1.2) in the large Reynolds number regime. The question regarding the practical applicability of our results in this regime has already been discussed in remark 2.6. In fact, our results indicate that some complex spatio–temporal patterns mediating the transition to turbulence in (1.1) and (1.2) disappear as the Reynolds number is increased further into the fully turbulent regime. Whether one observes in experiments only dynamics about the one turbulent state, i.e. the equilibrium X_2 , and corresponding simple heteroclinic and homoclinic connections towards it, still has to be studied for large r. Answering this question will decide if the model (1.1) and (1.2) can give physically meaningful answers to turbulence also for large Reynolds number.

Acknowledgments

CK would like to thank the VolkswagenStiftung for support via a Lichtenberg Professorship. ME would like to thank the DFG for support within Germany's Excellence Strategy—The Berlin Mathematics Research Center MATH+ (EXC-2046/1, Project ID: 390685689).

ORCID iDs

Maximilian Engel b https://orcid.org/0000-0002-1406-8052 Christian Kuehn b https://orcid.org/0000-0002-7063-6173 Björn de Rijk b https://orcid.org/0000-0003-0390-274X

References

- Avila K, Moxey D, de Lozar A, Avila M, Barkley D and Hof B 2011 The onset of turbulence in pipe flow Science 333 192-6
- [2] Avila M, Willis A P and Hof B 2010 On the transient nature of localized pipe flow turbulence J. Fluid Mech. 646 127–36
- [3] Bardos C W and Titi E S 2013 Mathematics and turbulence: where do we stand? J. Turbul. 14 42–76
- [4] Barkley D, Song B, Mukund V, Lemoult G, Avila M and Hof B 2015 The rise of fully turbulent flow *Nature* 526 550–3
- [5] Bec J and Khanin K 2007 Burgers turbulence Phys. Rep. 447 1-66
- [6] Bertozzi A L 1988 Heteroclinic orbits and chaotic dynamics in planar fluid flows SIAM J. Math. Anal. 19 1271–94
- Buckmaster T and Vicol V 2019 Nonuniqueness of weak solutions to the Navier–Stokes equation Ann. Math. 189 101–44
- [8] Budanur N B and Hof B 2017 Heteroclinic path to spatially localized chaos in pipe flow J. Fluid Mech. 827 R1
- [9] Budanur N B and Hof B 2018 Complexity of the laminar-turbulent boundary in pipe flow *Phys. Rev. Fluids* 3 054401
- [10] Camassa R, Kovačič G and Tin S-K 1998 A Melnikov method for homoclinic orbits with many pulses Arch. Ration. Mech. Anal. 143 105–93
- [11] Carter P, de Rijk B and Sandstede B 2016 Stability of traveling pulses with oscillatory tails in the FitzHugh–Nagumo system J. Nonlinear Sci. 26 1369–444
- [12] Champneys A R, Kirk V, Knobloch E, Oldeman B E and Sneyd J 2007 When Shil'nikov meets Hopf in excitable systems SIAM J. Appl. Dyn. Syst. 6 663–93
- [13] Chaté H and Manneville P 1988 Spatio-temporal intermittency in coupled map lattices *Physica* D 32 409–22
- [14] Chicone C 1999 Ordinary differential Equations with Applications (Berlin: Springer)
- [15] Darbyshire A G and Mullin T 1995 Transition to turbulence in constant-mass-flux pipe flow J. Fluid Mech. 289 83–114
- [16] Doering C R and Gibbon J D 1995 Applied Analysis of the Navier–Stokes Equations (Cambridge: Cambridge University Press)
- [17] Deng B 1990 Homoclinic bifurcations with nonhyperbolic equilibria SIAM J. Math. Anal. 21 693–720
- [18] Deng B 1991 The bifurcations of countable connections from a twisted heteroclinic loop SIAM J. Math. Anal. 22 653–79
- [19] Deng B 1991 The existence of infinitely many traveling front and back waves in the FitzHugh–Nagumo equations SIAM J. Math. Anal. 22 1631–50
- [20] Doelman A, Hek G and Holmes P 1998 Homoclinic saddle-node bifurcations and subshifts in a three-dimensional flow Arch. Ration. Mech. Anal. 145 291–329
- [21] Duguet Y, Willis A P and Kerswell R R 2008 Transition in pipe flow: the saddle structure on the boundary of turbulence J. Fluid Mech. 613 255–74
- [22] Eckhardt B 2007 Turbulence transition in pipe flow: some open questions *Nonlinearity* **21** T1

- [23] Eckhardt B, Schneider T M, Hof B and Westerweel J 2007 Turbulence transition in pipe flow Annu. Rev. Fluid Mech. 39 447–68
- [24] Faisst H and Eckhardt B 2003 Traveling waves in pipe flow *Phys. Rev. Lett.* **91** 224502
- [25] Fenichel N 1979 Geometric singular perturbation theory for ordinary differential equations J. Differ. Equ. 31 53–98
- [26] Grebogi C, Ott E and Yorke J A 1983 Crises, sudden changes in chaotic attractors, and transient chaos *Physica* D 7 181–200
- [27] Guckenheimer J and Holmes P 1983 Nonlinear Oscillations, Dynamical Systems, and Bifurcations of Vector Fields (Berlin: Springer)
- [28] Guckenheimer J, Kuehn C and Kuehn C 2009 Homoclinic orbits of the FitzHugh–Nagumo equation: the singular-limit *Discrete Contin. Dyn. Syst.* S 2 851–72
- [29] Hastings S P 1982 Single and multiple pulse waves for the FitzHugh–Nagumo SIAM J. Appl. Math.
 42 247–60
- [30] Hinrichsen H 2000 Non-equilibrium critical phenomena and phase transitions into absorbing states Adv. Phys. 49 815–958
- [31] Hof B, de Lozar A, Kuik D J and Westerweel J 2008 Repeller or attractor? Selecting the dynamical model for the onset of turbulence in pipe flow *Phys. Rev. Lett.* **101** 214501
- [32] Hof B, Juel A and Mullin T 2003 Scaling of the turbulence transition threshold in a pipe *Phys. Rev.* Lett. 91 244502
- [33] Hof B, Westerweel J, Schneider T M and Eckhardt B 2006 Finite lifetime of turbulence in shear flows *Nature* 443 59–62
- [34] Holmes P J 1980 Averaging and chaotic motions in forced oscillations SIAM J. Appl. Math. 38 65–80
- [35] Homburg A J and Sandstede B 2010 Homoclinic and heteroclinic bifurcations in vector fields Handbook of Dynamical Systems ed H W Broer, B Hasselblatt and F Takens (Amsterdam: Elsevier) pp 379–524 ch 8
- [36] Iooss G and Mielke A 1991 Bifurcating time-periodic solutions of Navier–Stokes equations in infinite cylinders J. Nonlinear Sci. 1 107–46
- [37] Jones C K R T 1995 Geometric singular perturbation theory Dynamical Systems (Montecatini Terme, 1994) (Lect. Notes Math. vol 1609) (Berlin: Springer) pp 44–118
- [38] Kaneko K 1985 Spatiotemporal intermittency in coupled map lattices *Prog. Theor. Phys.* 74 1033-44
- [39] Kaper T J 1999 An introduction to geometric methods and dynamical systems theory for singular perturbation problems Analyzing Multiscale Phenomena Using Singular Perturbation Methods ed J Cronin and R E O'Malley (Berlin: Springer) pp 85–131
- [40] Kawashima S, Shizuta Y and van Veen L 2012 The significance of simple invariant solutions in turbulent flows Ann. Rev. Fluid Mech. 44 203–25
- [41] Kerswell R R 2005 Recent progress in understanding the transition to turbulence in a pipe Nonlinearity 18 R17
- [42] Kida S 1979 Asymptotic properties of Burgers turbulence J. Fluid Mech. 93 337-77
- [43] Krupa M, Sandstede B and Szmolyan P 1997 Fast and slow waves in the FitzHugh–Nagumo equation J. Differ. Equ. 133 49–97
- [44] Kuehn C 2015 *Multiple Time Scale Dynamics* (Berlin: Springer)
- [45] Kuehn C 2019 PDE Dynamics: An Introduction (Philadelphia, PA: SIAM)
- [46] Kuik D J, Poelma C and Westerweel J 2010 Quantitative measurement of the lifetime of localized turbulence in pipe flow J. Fluid Mech. 645 529–39
- [47] Lai Y-C and Tél T (ed) 2011 Transient Chaos: Complex Dynamics on Finite Time Scales (Berlin: Springer)
- [48] Lemoult G, Shi L, Avila K, Jalikop S V, Avila M and Hof B 2016 Directed percolation phase transition to sustained turbulence in Couette flow Nat. Phys. 12 254–8
- [49] Mellibovsky F, Meseguer A, Schneider T M and Eckhardt B 2009 Transition in localized pipe flow turbulence *Phys. Rev. Lett.* **103** 054502
- [50] Melnikov V K 1963 On the stability of a center for time-periodic perturbations (Russian) Trudy Moskov. Mat. Ob. 12 3–52
- [51] Meseguer A and Trefethen L N 2003 Linearized pipe flow to Reynolds number 107 J. Comput. Phys. 186 178–97
- [52] Mishchenko E F and Rozov N K 1980 Differential Equations with Small Parameters and Relaxation Oscillations (New York: Plenum) (Translated from Russian)

- [53] Moxey D and Barkley D 2010 Distinct large-scale turbulent-laminar states in transitional pipe flow Proc. Natl Acad. Sci. USA 107 8091–6
- [54] Mukund V and Hof B 2018 The critical point of the transition to turbulence in pipe flow J. Fluid Mech. 839 76–94
- [55] Nii S 1997 Stability of travelling multiple-front (multiple-back) wave solutions of the FitzHugh–Nagumo equations SIAM J. Math. Anal. 28 1094–112
- [56] Ottino J M and Khakhar D V 1990 Mixing, chaotic advection, and turbulence Annu. Rev. Fluid Mech. 22 207–54
- [57] Palmer K J 1984 Exponential dichotomies and transversal homoclinic points J. Differ. Equ. 55 225–56
- [58] Peixinho J and Mullin T 2006 Decay of turbulence in pipe flow Phys. Rev. Lett. 96 094501
- [59] Pomeau Y 1986 Front motion, metastability and subcritical bifurcations in hydrodynamics *Physica* D 23 3–11
- [60] Pomeau Y 2016 The long and winding road Nat. Phys. 12 198–9
- [61] Prandtl L 1905 Über Flüssigkeiten bei sehr kleiner Reibung (Verh III—International Math. Kongress) (Leipzig: Teubner) pp 484–91
- [62] Pringle C C and Kerswell R R 2007 Asymmetric, helical, and mirror-symmetric traveling waves in pipe flow Phys. Rev. Lett. 99 074502
- [63] Reynolds O 1883 An experimental investigation of the circumstances which determine whether the motion of water shall be direct or sinuous, and of the law of resistance in parallel channels *Phil. Proc. R. Soc. London* 174 935–82
- [64] Reynolds O 1895 On the dynamical theory of incompressible viscous fluids and the determination of the criterion *Phil. Proc. R. Soc. London* 186 123–64
- [65] Ritter P, Mellibovsky F and Avila M 2016 Emergence of spatio-temporal dynamics from exact coherent solutions in pipe flow New J. Phys. 18 083031
- [66] Salwen H, Cotton F W and Grosch C E 1980 Linear stability of Poiseuille flow in a circular pipe J. Fluid Mech. 98 273–84
- [67] Samanta D, De Lozar A and Hof B 2011 Experimental investigation of laminar turbulent intermittency in pipe flow J. Fluid Mech. 681 193–204
- [68] Sandstede B 2001 Stability of travelling waves Handbook of Dynamical Systems vol 2 ed B Fiedler (Amsterdam: Elsevier) pp 983–1055
- [69] Sandstede B 1998 Stability of N-fronts bifurcating from a twisted heteroclinic loop and an application to the Fitzhugh–Nagumo equation SIAM J. Math. Anal. 29 183–207
- [70] Sano M and Tamai K 2016 A universal transition to turbulence in channel flow Nat. Phys. 12 249-53
- [71] Schneider G 1999 Global existence results for pattern forming processes in infinite cylindrical domains—applications to 3D Navier–Stokes problems J. Math. Pure Appl. 78 265–312
- [72] Schneider T M, Eckhardt B and Yorke J A 2007 Turbulence transition and the edge of chaos in pipe flow Phys. Rev. Lett. 99 034502
- [73] Shan H, Ma B, Zhang Z and Nieuwstadt F T M 1999 Direct numerical simulation of a puff and a slug in transitional cylindrical pipe flow J. Fluid Mech. 387 39–60
- [74] Shih H Y, Hsieh T L and Goldenfeld N 2016 Ecological collapse and the emergence of travelling waves at the onset of shear turbulence *Nat. Phys.* 12 245–8
- [75] Shimizu M and Manneville P 2019 Bifurcations to turbulence in transitional channel flow *Phys. Rev. Fluids* 4 113903
- [76] Sipos M and Goldenfeld N 2011 Directed percolation describes lifetime and growth of turbulent puffs and slugs *Phys. Rev. E* 84 035304
- [77] Soto-Trevino C and Kaper T J 1996 Higher-order Melnikov theory for adiabatic systems J. Math. Phys. 37 6220–50
- [78] Sreenivasan K R and Ramshankar R 1986 Transition intermittency in open flows, and intermittency routes to chaos *Physica* D 23 246–58
- [79] Szmolyan P 1991 Transversal heteroclinic and homoclinic orbits in singular perturbation problems J. Differ. Equ. 92 252–81
- [80] Toh S and Itano T 2003 A periodic-like solution in channel flow J. Fluid Mech. 481 67-76
- [81] Wiggins S 1998 Global Bifurcations and Chaos (Berlin: Springer)
- [82] Wygnanski I and Champagne F 1973 On transition in a pipe: I. The origin of puffs and slugs and the flow in a turbulent slug J. Fluid Mech. 59 281–335
- [83] Wygnanski I, Sokolov M and Friedman D 1975 On transition in a pipe: II. The equilibrium puff J. Fluid Mech. 69 283–304