ORIGINAL ARTICLE

Allergy INFOCUS PRINTS OF ALLERY

Allergen-Specific Immunotherapy and Biologics

COVID-19 pandemic and allergen immunotherapy—an EAACI survey

Oliver Pfaar ¹ Ioana Agache ^{2,3} Matteo Bonini ^{4,5} Helen Annaruth Brough ^{6,7}
Tomás Chivato ⁸ Stefano R. Del Giacco ⁹ Radoslaw Gawlik ¹⁰ Aslı Gelincik ¹¹
Karin Hoffmann-Sommergruber Marek Jutel Ludger Klimek Edward F.
Knol ¹⁶ Antti Lauerma ¹⁷ Markus Ollert ^{18,19} Liam O'Mahony ²⁰ Charlotte G.
Mortz ¹⁸ Oscar Palomares ²¹ Carmen Riggioni ^{22,23} Jürgen Schwarze ²⁴
Isabel Skypala ^{5,25} María José Torres ²⁶ Eva Untersmayr ¹² Jolanta Walusiak-
Skorupa ²⁷ Adam Chaker ²⁸ Mattia Giovannini ²⁹ Enrico Heffler ^{30,31}
Erika Jensen-Jarolim ^{12,32} Cristina Quecchia ³³ Mónica Sandoval-Ruballos ^{23,34}
Umit Sahiner ³⁵ Vesna Tomić Spirić ^{36,37} Montserrat Alvaro-Lozano ^{23,34,38}

Abbreviations: AIT, allergen immunotherapy; ARIA, allergy and its impact on asthma; COVID-19, coronavirus disease 2019; DGAKI, German Society of Allergy and Clinical Immunology; EAACI, European Academy of Allergy and Clinical Immunology; ENT, ear-nose-throat; HAART, highly active antiretroviral therapy; HIV, human immunodeficiency virus; SARS-CoV-2, severe acute respiratory syndrome coronavirus 2; SCIT, subcutaneous immunotherapy; SLIT, sublingual immunotherapy; VIT, venom immunotherapy; WHO, World Health Organization.

This is an open access article under the terms of the Creative Commons Attribution-NonCommercial License, which permits use, distribution and reproduction in any medium, provided the original work is properly cited and is not used for commercial purposes.

© 2021 The Authors. Allergy published by European Academy of Allergy and Clinical Immunology and John Wiley & Sons Ltd.

3504 wileyonlinelibrary.com/journal/all Allergy. 2021;76:3504–3516.

¹Department of Otorhinolaryngology, Head and Neck Surgery, Section of Rhinology and Allergy, University Hospital Marburg, Philipps-Universität Marburg, Marburg, Germany

²Transylvania University, Brasov, Romania

³Theramed Medical Center, Brasov, Romania

⁴Department of Cardiovascular and Thoracic Sciences, Fondazione Policlinico Universitario A. Gemelli – IRCCS, Università Cattolica del Sacro Cuore, Rome, Italy

⁵National Heart and Lung Institute (NHLI), Imperial College London, London, UK

⁶Children's Allergy Service, Evelina Children's Hospital, Guy's and St, Thomas, Hospital NHS Foundation Trust, London, UK

⁷Paediatric Allergy Group, Department of Women and Children's Health, School of Life Course Sciences, King's College London, London, UK

⁸School of Medicine, University CEU San Pablo Madrid, Spain

⁹Department of Medical Sciences and Public Health, University of Cagliari, Cagliari, Italy

¹⁰Department of Internal Medicine, Allergology, Clinical Immunology, Medical University of Silesia, Katowice, Poland

¹¹Department of Internal Medicine, Division of Immunology and Allergic Diseases, Istanbul Faculty of Medicine, Istanbul University, Istanbul, Turkey

¹² Institute of Pathophysiology and Allergy Research, Center of Pathophysiology, Infectiology and Immunology, Medical University of Vienna, Vienna, Austria

¹³Department of Clinical Immunology, Wrocław Medical University, Wroclaw, Poland

¹⁴ALL-MED Medical Research Institute, Wrocław, Poland

¹⁵Center for Rhinology and Allergology, Wiesbaden, Germany

 $^{^{16}}$ Departments of Immunology and Dermatology/Allergology, University Medical Center Utrecht, Utrecht, The Netherlands

 $^{^{17}}$ Department of Dermatology and Allergology, Helsinki University Hospital Inflammation Centre, University of Helsinki, Helsinki, Finland

¹⁸Department of Dermatology and Allergy Centre, Odense Research Centre for Anaphylaxis (ORCA), Odense University Hospital, University of Southern Denmark, Odense, Denmark

¹⁹Department of Infection and Immunity, Luxembourg Institute of Health, Esch-sur-Alzette, Luxembourg

²⁰Departments of Medicine and Microbiology, APC Microbiome Ireland, University College Cork, Cork, Ireland

 $^{^{21}}$ Department of Biochemistry and Molecular Biology, Chemistry School, Complutense University of Madrid, Madrid, Spain

²²Allergy and Clinical Immunology, Department of Paediatrics, Yong Loo Lin School of Medicine, National University of Singapore, Singapore

- ²³Institut de Recerca Sant Joan de Déu, Barcelona, Spain
- ²⁴Centre for Inflammation Research and Child Life and Heath, the University of Edinburgh, Edinburgh, UK
- ²⁵Royal Brompton and Harefield NHS Foundation Trust, London, UK
- ²⁶Allergy Unit, Malaga Regional University Hospital-UMA-ARADyAL, Málaga, Spain
- ²⁷Department of Occupational Diseases and Environmental Health, Nofer Institute of Occupational Medicine, Lodz, Poland
- ²⁸Department of Otolaryngology and Center of Allergy and Environment, TUM School of Medicine, Technical University of Munich, Munich, Germany
- ²⁹Allergy Unit, Department of Pediatrics, Meyer Children's University Hospital, Florence, Italy
- ³⁰Personalized Medicine, Asthma and Allergy Humanitas Clinical and Research Hospital IRCCS, Rozzano, MI, Italy
- ³¹Department of Biomedical Sciences, Humanitas University, Pieve Emanuele, MI, Italy
- ³²The Interuniversity Messerli Research Institute, University of Veterinary Medicine, Vienna, Medical University Vienna, Vienna, Austria
- ³³"Io e l'Asma" Center, Children's Hospital, ASST Spedali Civili, Brescia, Italy
- ³⁴Pediatric Allergy and Clinical Immunology Department, Hospital Sant Joan de Déu, Barcelona, Spain
- ³⁵Department of Pediatric Allergy, Hacettepe University School of Medicine, Ankara, Turkey
- ³⁶Faculty of Medicine, University of Belgrade, Belgrade, Serbia
- ³⁷Clinic of Allergology and Immunology, Clinical Centre of Serbia, Belgrade, Serbia
- ³⁸Universitat de Barcelona, Barcelona, Spain

Correspondence

Oliver Pfaar, Department of
Otorhinolaryngology, Head and Neck
Surgery, Section of Rhinology and Allergy,
University Hospital Marburg, PhilippsUniversität Marburg, Marburg, Germany,
Baldingerstr, D-35043 Marburg, Germany.
Email: oliver@pfaar.org

Funding information

This survey has been funded by the European Academy of Allergy and Clinical Immunology (EAACI)

Abstract

Background: As in many fields of medical care, the coronavirus disease 2019 (COVID-19) resulted in an increased uncertainty regarding the safety of allergen immunotherapy (AIT). Therefore, the European Academy of Allergy and Clinical Immunology (EAACI) aimed to analyze the situation in different countries and to systematically collect all information available regarding tolerability and possible amendments in daily practice of sublingual AIT (SLIT), subcutaneous AIT (SCIT) for inhalant allergies and venom AIT.

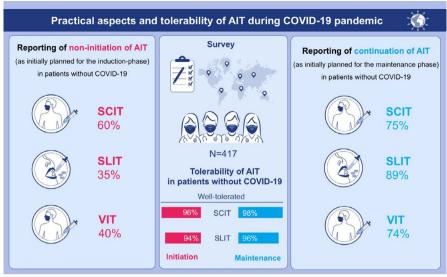
Methods: Under the framework of the EAACI, a panel of experts in the field of AIT coordinated by the Immunotherapy Interest Group set-up a web-based retrospective survey (SurveyMonkey[®]) including 27 standardized questions on practical and safety aspects on AIT in worldwide clinical routine.

Results: 417 respondents providing AIT to their patients in daily routine answered the survey. For patients (without any current symptoms to suspect COVID-19), 60% of the respondents informed of not having initiated SCIT (40% venom AIT, 35% SLIT) whereas for the maintenance phase of AIT, SCIT was performed by 75% of the respondents (74% venom AIT, 89% SLIT). No tolerability concern arises from this preliminary analysis. 16 physicians reported having performed AIT despite (early) symptoms of COVID-19 and/or a positive test result for severe acute respiratory syndrome coronavirus 2 (SARS-CoV-2).

Conclusions: This first international retrospective survey in atopic diseases investigated practical aspects and tolerability of AIT during the COVID-19 pandemic and gave no concerns regarding reduced tolerability under real-life circumstances. However, the data indicate an undertreatment of AIT, which may be temporary, but could have a long-lasting negative impact on the clinical care of allergic patients.

KEYWORDS

allergen immunotherapy (AIT), COVID-19, pandemic, SARS-CoV-2, survey



Undertreatment of AIT, but no concerns regarding reduced tolerability under real-life circumstances

GRAPHICAL ABSTRACT

This is the first report of an international retrospective survey in atopic diseases investigating practical aspects and tolerability of AIT during the COVID-19 pandemic. For patients (without any current symptoms to suspect COVID-19), 60% of the respondents informed of not having initiated SCIT, 35% SLIT, and 40% venom AIT in the induction phase of AIT though planned. For the maintenance phase of AIT, SCIT was performed by 75%, SLIT by 89%, and venom AIT by 74% of the respondents as regularly planned. Data indicate a (temporary) undertreatment of AIT, but gave no concerns regarding reduced tolerability under real-life circumstances.

Abbreviations: AIT, allergen immunotherapy; COVID-19, Coronavirus disease 2019; SCIT, subcutaneous Immunotherapy; SLIT, sublingual Immunotherapy: VIT, venom immunotherapy.

1 | INTRODUCTION

A new strain of coronavirus (SARS-CoV-2, severe acute respiratory syndrome coronavirus 2) was first reported in China in December 2019 and has led to coronavirus disease 2019 (COVID-19) of global relevance.¹ The disease has been diagnosed all over the globe and the World Health Organization (WHO) declared a pandemic in March, 2020.² To date, there are still limitations in diagnostic methods, epidemiological data, and accuracy in treatments.^{3,4} The wide range of clinical presentations from asymptomatic patients to multi-organic disease adds uncertainty in the prognosis and evolution.^{5,6} Although the advances in the recognition of the disease and the prevention of a fatal evolution have been huge, there are still many open questions to be answered and further investigated.⁷ This research facilitates the best approach to this new disease and the optimal management of patients in allergy clinics and practices.⁸⁻¹⁰

Social and economic life disruptions have been and still are very relevant. Social distancing, the use of face masks and the increase of hygiene in general and specially in hands are the cornerstone of prevention. Moreover, our medical practices have adapted to the difficult situation, leading to a new concept in the patients' treatment. Practical recommendations have been developed for improvement of care of allergic patients in daily routine 9,9,14,15 and telemedicine has aroused as a very valuable tool.

During the current pandemic, the European Academy of Allergy and Clinical Immunology (EAACI) has proposed several Position Papers and clinical recommendation for daily clinical care of allergic patients. ²¹⁻²⁵

One of the most important therapies in allergic patients is allergen immunotherapy (AIT) as the only disease-modifying treatment option in IgE-mediated allergic diseases. ^{26,27} AIT has been shown to decrease symptoms, reduces the risk of developing asthma in patients with allergic rhinitis and improve quality of life and also to have long-term efficacy after cessation of the three-year course of treatment.²⁸⁻³¹ Current administration can be by subcutaneous (SCIT) injections or sublingual (SLIT) drops or tablets. 32,33 The underlying mechanisms of tolerance induction have been investigated and better understood throughout recent years. 34 However, the ongoing COVID-19 pandemic has raised uncertainties regarding the safety of AIT treatment under the current circumstances. One early statement of the EAACI and the "Allergy and Its Impact on Asthma" (ARIA-) initiative outlined practical recommendations on AIT.²³ If COVID-19 is suspected or confirmed, all kinds of AIT should be temporally interrupted as a general rule in infectious diseases. 33,35,36

If the patient is free of symptoms without evidence of the disease, SLIT can be administered at home supported by telemedicine. This option can help in maintaining adherence to treatment as well as in follow-up of allergic disease evolution and confirmation of absence of COVID-19. In an earlier clinical trial on SLIT in grass

pollen-allergic highly active antiretroviral therapy (HAART)-treated human immunodeficiency virus (HIV)-positive patients were reported to be safe without any signal for any significant alteration of CD4-positive T-cell counts and HIV load.³⁷ Concerning SCIT, it should also be continued regularly in COVID-19 symptom-free patients without evidence of the disease, especially if AIT is indicated for the treatment of life-threatening conditions such as venom allergy.²³ As visits to clinics can be postponed, the administration of SCIT in respiratory allergy can also be delayed a few weeks under some circumstances, to minimize in-person visits at the allergy clinic. If AIT is paused due to active COVID-19 infection or due to visit restrictions (eg, during lockdown scenarios), it should be re-initiated as soon as possible adjusting the doses properly depending on the summary of product characteristics of the individual AIT product.³³

However, these recommendations have been proposed as experts' consensus to support the practitioner with sound standard in performing AIT during the current circumstances. Due to the nature of the pandemic, these recommendations could not be based on clinical data from a prospective clinical trial. Therefore, the EAACI provided a survey to evaluate the impact of the current restrictions as well as the performance of AIT in the clinical routine. The intention of this retrospective survey was to analyze the situation in different countries worldwide and to systematically report all information gained regarding practical aspects and general tolerability of SLIT, SCIT, and venom AIT during the pandemic. Based on the data obtained from this survey, real world evidence will be accumulated of practices during this pandemic that will provide valuable insights and be the basis for future recommendation on how to manage AIT in future pandemics.

2 | METHODS

The corresponding author, together with the EAACI Immunotherapy Interest group members, elaborated 27 key questions on practical aspects in AIT routine and specific tolerability under the COVID-19. These are divided into four general domains: a) Basic information

(Q1–Q11), b) Management of AIT in patients without any current symptoms to suspect a COVID-19 infection (Q12–Q21), c) Management of AIT in patients despite (early) symptoms of a COVID-19 infection and/or positive test result (Q22–Q26) and d) Consequences for AIT management in the 2nd half of 2020 in case that SARS-CoV-2 transmission persists (Q27). This questionnaire was then formally approved by the leadership of the EAACI and made available for physicians worldwide through the SurveyMonkey online platform³⁸ between 7 July 2020 and 28 July 2020, directly to an anonymized central database.

3 | RESULTS

3.1 | Domain a) Basic information (Q1-Q11)

In total, the survey was answered by 417 physicians and allied health professionals, 69% of the respondents were EAACI members, 22% EAACI Junior-members and 9% non-EAACI members. Most were physicians in Spain (9%), Mexico (6%), Italy (6%), Turkey (5%), and in other countries (all <5%) (Table S1, continental distribution Figure 1). They worked in university hospitals (42%), followed by private practices (24%), public hospitals (18%), private hospitals (9%), and others. Most of the respondents were clinicians completely or partially committed to both pediatric and adult allergic patients (48%), followed by clinicians completely or partially committed to adult patients only (27%) or to pediatric patients only (20%), allied health professionals (2%), and others (2%). 68% of the respondents were allergists, followed by pediatricians (12%), Ear-Nose-Throat (ENT) specialists (5%), pulmonologists (5%), internal medicine specialists (3%), dermatologists (2%), and others. Most respondents (64%) had experience in AIT for more than 10 years (Table S2).

In total, 44% reported having national guidelines or Position Papers/ Consensus Statements in place, whereas 46% reported not to have these documents available on the national level. In addition, 42% of the respondents reported following national or international guidelines or Position



FIGURE 1 Continental distribution of respondents of survey

Papers/Consensus Statements for the management of AIT during the COVID-19 pandemic in daily practice and 38% reported following a similar strategy as recommended in these guidances before being aware of these documents. 42% of the respondents reported that face-to-face visits were replaced by phone calls for follow-up consultations, but to maintain consultations in newly referred patients. In contrast, almost one out of three respondent (30%) informed having replaced all face-to-face consultations by phone calls as a general rule (Table 1).

3.2 | Domain b) Management of AIT in patients without any current symptoms to suspect a COVID-19 infection (Q12–Q21)

In this category, almost 60% of the respondents reported not to initiate SCIT for inhalant allergies for the induction phase of AIT, but to postpone the start of SCIT to a timepoint after the lockdown. 16% answered to "switch" the route of allergen-application from SCIT to SLIT and only 10% having initiated SCIT as planned (under ordinary, non-pandemic circumstances). In patients with SCIT for venom allergies, still 40% of the respondents decided to postpone the treatment to a time-window after the pandemic and only 25% reported to initiate SCIT as planned under ordinary circumstances. For SLIT, 48% of the respondents informed having initiated this therapy as planned under regular circumstances (Table 2).

For patients during the maintenance phase of AIT treatment (Figure 2, Table S3), 41% of the respondents reported to continue SCIT for inhalant allergies, but to extend the intervals between injections whereas 33% reported continuing SCIT as planned under regular circumstances. Moreover, 12% decided to pause the treatment during the pandemic. Interestingly, 6% of the respondents informed about having switched the application route from SCIT to SLIT. For patients with venom allergies, it was reported that SCIT was continued as planned under regular circumstances by 39% of the respondents whereas the treatment schedule was amended by 35%. Finally, a complete interruption of SCIT with venom was reported by 8% of the respondents. For SLIT in patients with inhalant allergies, 83% of the respondents informed to have continued treatment as planned under regular circumstances and a dose reduction was reported by only 6%.

In patients without any current symptoms to suspect a COVID-19 infection, the onset of adverse reactions during AIT for inhalant allergies was reported by 4% of the respondents for SCIT and 6% for SLIT in the initiation phase of treatment whereas it was 2% for SCIT and 4% for SLIT in the maintenance phase (Table 3).

3.3 | Domain c) Management of AIT in patients despite (early) symptoms of a COVID-19 infection and/or positive test result for a SARS-CoV-2 infection (Q22–Q26)

16 out of 305 respondents answering this part of the questionnaire reported having treated patients despite (early) symptoms of COVID-19 and/or positive test result for a SARS-CoV-2 infection (Table 4). During the initiation phase of SCIT, significant adverse events were reported by one physician, whereas the remaining informed that SCIT was well tolerated without increased rates of adverse events. For SLIT, all respondents informed that no adverse events developed in this particular subgroup of patients treated. During the maintenance phase of AIT treatment, significant adverse events have been reported by one respondent for SCIT again whereas this has not been noted for SLIT-treated patients (Table 5).

3.4 | Domain d) Consequences for AIT management in the 2nd half of 2020 in case that SARS-CoV-2 transmission persists (Q27)

The survey ended by indicating the respondents' opinions about next strategies regarding the future management of AIT for the second half of 2020 (Figure 3).

4 | DISCUSSION

To the authors' knowledge, this is the first report of practical aspects and safety of AIT in a real-world setting under the current COVID-19 pandemic. Other surveys have been launched in order to understand the perception and the impact of the pandemic on patient care and decision-making in other medical disciplines such as, for example, urology, neurology, and pneumology. ³⁹⁻⁴² This is the first report of an international survey in the field of atopic diseases with a special focus on AIT.

More than 400 physicians and allied health professionals from all over the world have responded to the call of the EAACI. They provided (anonymized) data about their experiences with AIT during this pandemic. A first interesting finding is that almost every second respondent indicated that there has been a lack of recommendations from learned societies on AIT during the pandemic on the national level. However, available Position Papers with concrete clinical guidance^{8,9,23} were considered to be helpful for daily routine in AIT by the majority. The EAACI-/ARIA-Position Paper on "Handling of allergen immunotherapy in the COVID-19 pandemic"23 has been adapted to the national situation in German-speaking countries Austria, Switzerland, and Germany in a long version⁴³ and a pocket-guide.⁴⁴ Besides a country-specific survey has been launched by the German Society of Allergy and Clinical Immunology (DGAKI) to investigate the particular situation in these countries regarding the impact of these guidelines on the clinical routine.⁴⁵ Our analysis may help to further investigate national specification of AIT routine care and compliance with national recommendation. Interestingly, almost 40% of the respondents reported that a similar strategy taking care of allergic patients during the pandemic had been followed before becoming aware of the international guidances (Table 1). This fact can be explained by the broad expertise of the participating physicians on AIT and their compliance in following evidence-based recommendations in AIT guidelines in general. 28,31

TABLE 1 Management of AIT practice during the COVID-19 pandemic (Q9–Q11)

	Responses (n = 346)	%
Q9. Are there any national guidelines or Position Papers/Cons during the COVID-19 pandemic available in your country?	ensus for the manaยู	gement of AIT
Yes	153	44.22
No	160	46.24
I do not know	33	9.54
Q10. Do you follow any national or international (eg, EAACI, WHO, and AAAAI) Position Paper/ Consensus for the management of AIT during the COVID-19 pandemic?		
Yes, they were helpful to decide the best strategy to follow	145	41.91
Yes, but we were already following a similar strategy	132	38.15
No, we followed a different strategy	33	9.54
I do not know	29	8.38
Other	7	2.02
Q11. Health care provided to your allergic patients during the COVID-19 lockdown (at the hardest moment)?		
Stop both first and follow-up consultations	33	9.54
Replace face-to-face visits by phone calls for all patients	103	29.77
Replace face-to-face visits by phone calls for follow-up, but to maintain face-to-face visits for new patients	146	42.20
Maintain face-to-face visits for all patients	36	10.40
Other	28	8.09

Abbreviations: AAAAI, American Academy of Allergy, Asthma and Immunology; AIT, Allergen Immunotherapy; COVID-19, Coronavirus disease 2019; EAACI, European Academy of Allergy and Clinical Immunology; WHO, World Health Organization.

Telemedicine such as phone calls or videoconferences has been demonstrated as a convenient and sufficient opportunity to interact with patients remotely in certain situations, for example, to improve patient adherence to treatment in general, 46 but also to optimize care of allergic patients¹⁷ especially in the current pandemic.¹⁶ As such, this form of consultation is an ideal tool to differentiate between allergic symptoms and COVID-19 symptoms, to triage potentially infected patients accordingly as well as to optimize and prioritize treatment in the current pandemic. Adherence to sublingual treatment in AIT, as well as accuracy in self-application of biologics, has met an excellent tool in telemedicine for its follow-up and support. 9,22 The high number of more than 40% of respondents deciding to replace face-to-face visits by remote follow-up consultations (Table 1) indicates that this medium is indeed becoming a useful tool in routine patient care. However, linked to this information has been the willingness to maintain in-person consultations for newly referred patients and for prescribing AIT. Of note, 10% stopped both first and follow-up visits and the same number of respondents maintained inperson consultations for all patients. This results may indicate that the potential of telemedicine has not been fully reached. Besides it is not clear if country-specific (economical) differences may be the reason for these heterogeneities. In an Italian real-life experience, telemedicine resulted being a valuable tool in pediatric allergy and immunology practice during the COVID-19 pandemic. 10 Conversely, relevant historical information obtained (as well as diagnostic procedures) may be limited by replacing in-person consultations with

telemedicine measures. As outlined above, the triage and prioritization of services and procedures provided to allergic patients may be ensured by telemedicine measures, but a better-defined algorithm for key questions adapted for this remote consultations is needed.

The second domain of the questionnaires investigated AIT treatment in patients without any current symptoms to suspect a COVID-19 infection. In an Italian real-life experience regarding pediatric patients, only those with the first clinical evaluation of severe allergic reactions, uncontrolled allergic respiratory diseases and the ones receiving venom immunotherapy (VIT), vaccines in general or biologic treatments (if not possible by a local center or at home) followed the regular schedule of face-to-face care.¹⁰

Remarkably almost 60% of the respondents indicated to postpone the initiation of SCIT to a time point after the pandemic (Table 2). On the other side, this fact was reported in only 35% in SLIT. The consensus report of North American experts recommends not to initiate AIT in allergic rhinitis unless there exist "unusual circumstances, such as a patient with unavoidable exposure to a trigger that has resulted in anaphylaxis or asthma". The EAACI/ARIA guidance recommends that "AIT can also be started or continued as usual in patients without clinical symptoms and signs of COVID-19 or other infections and without a history of exposure to SARS-CoV-2 or contact to COVID-19 confirmed individuals within the past 14 day". However, our analysis has revealed that only one tenth of the prescribing physicians initiated SCIT as it would be planned under regular circumstances, whereas in SLIT this was decided by almost every second

Responses	
(n = 329)	%

Q12. SCIT for inhalant allergies, please select the applied option for the initiation during the COVID-19 lockdown in general. In case of evolving conditions, select the one followed at the hardest moment of the lockdown

Not to initiate, but to postpone the initiation to a time point after the pandemic	194	58.97
To initiate, but amend the up dosing schedule	23	6.99
To initiate as planned under regular circumstances	33	10.03
To initiate SLIT as alternative application route and self-administration	53	16.11
Other	26	7.90

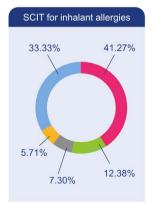
Q13. SCIT for venom allergies (bee/wasp venom), please select the applied option for the initiation during the COVID-19 lockdown in general. In case of evolving conditions, select the one followed at the hardest moment of the lockdown

the one followed at the hardest moment of the lockdown		
Not to initiate, but to postpone the initiation to a time point after the pandemic	129	39.21
To initiate, but amend the up dosing schedule	56	17.02
To initiate as planned under regular circumstances	82	24.92
Other	62	18.84

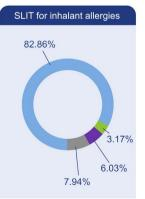
Q14. SLIT for inhalant allergies, please select the applied option for the initiation during the COVID-19 lockdown in general. In case of evolving conditions, select the one followed at the hardest moment of the lockdown

Not to initiate, but to postpone the initiation to a time point after the pandemic	114	34.65
To initiate, but amend the up dosing schedule, for example, by less dosage	24	7.29
To initiate as planned under regular circumstances	158	48.02
Other	33	10.03

Abbreviations: AIT, allergen immunotherapy; COVID-19, Coronavirus disease 2019; SCIT, subcutaneous immunotherapy; SLIT, sublingual immunotherapy.







- Interruption of immunotherapy, but to postpone the treatment to a time point after the pandemic
- To continue immunotherapy, but amend the treatment schedule
- To continue immunotherapy, but with dose-reduction
- To continue immunotherapy as planned under regular circumstances
- To initiate sublingual immunotherapy as alternative route and self administration
- Other

TABLE 2 Initiation of AIT in patients without symptoms to suspect COVID-19 (Q12-Q14)

FIGURE 2 Continuation of AIT in patients without symptoms to suspect COVID-19. Abbreviations: SCIT, subcutaneous immunotherapy; SLIT, sublingual immunotherapy

TABLE 3 Adverse events of AIT in patients without symptoms to suspect COVID-19 (initiation and maintenance) (Q18-21)

	Responses (n = 305)	%
Q18. SCIT in the initiation period:		
SCIT was well tolerated	294	96.39
SCIT lead to significant adverse event	11	3.61
Q19. SLIT in the initiation period:		
SLIT was well tolerated	288	94.43
SLIT lead to significant adverse event	17	5.57
Q20. SCIT in the maintenance period:		
SCIT was well tolerated	299	98.03
SCIT lead to significant adverse event	6	1.97
	Responses (n = 299)	%
Q21. SLIT in the maintenance period:		
SLIT was well tolerated	288	96.32
SLIT lead to significant adverse event	11	3.68

Abbreviations: AIT, Allergen Immunotherapy; COVID-19, Coronavirus disease 2019; SCIT, Subcutaneous Immunotherapy; SLIT, Sublingual Immunotherapy.

TABLE 4 Patients with AIT and COVID-19 symptoms and/or positive test result for SARS-CoV-2 (Q22)

Responses (n = 305)	%

Q22. Did your patients receive AIT despite (early) symptoms of COVID-19 and/or positive test result for a SARS-CoV-2 infection?

Yes	16	5.25
No	289	94.75

Abbreviations: AIT, Allergen Immunotherapy; COVID-19, Coronavirus disease 2019; SARS-CoV-2, severe acute respiratory syndrome coronavirus 2.

prescriber. One possible reason for the latter could be that physicians may trust more in the general safety of SLIT than SCIT especially in the initiation phase of treatment. This fact is also mirrored in 16% of physicians switching the application route from SCIT to SLIT (Table 2). However, a reduction of the initiation for both application forms alerts the general risk of relevant undertreatment of allergic patients not receiving AIT as the only available treatment option with disease-modifying potential. ^{26,28,47} As a high number of patients will not receive this treatment, though clearly indicated, they may lose the interest in the initiation of AIT after the end of the current pandemic. Besides, vaccines will be out of shelf life hereafter.

This alerting problem holds especially true for the treatment of venom allergic patients. For this group of patients with a potentially life-threatening allergy, AIT with venom—as planned under regular circumstances—is only offered by almost 25% of the respondents (Table 2). Moreover, almost 40% of the respondents decided to pause this treatment and postpone the begin to a time point after

TABLE 5 Adverse events of AIT (initiation and maintenance) in patients with symptoms of COVID-19 infection and/or positive test for SARS-CoV-2 (Q23–Q26)

	Responses (n = 14)	%
Q23. SCIT during the initiation perio	od:	
SCIT was well tolerated	13	92.86
SCIT lead to significant adverse event	1	7.14
Q24. SLIT during the initiation period	d:	
SLIT was well tolerated	14	100
SLIT lead to significant adverse event	0	0
Q25. SCIT during the maintenance p	eriod:	
SCIT was well tolerated	13	92.86
SCIT lead to significant adverse event	1	7.14
Q26. SLIT during the maintenance p	eriod:	
SLIT was well tolerated	14	100
SLIT lead to significant adverse event	0	0

Abbreviations: AIT, allergen immunotherapy; COVID-19, coronavirus disease 2019; SARS-CoV-2, severe acute respiratory syndrome coronavirus 2; SCIT, subcutaneous immunotherapy; SLIT, sublingual immunotherapy.

the current pandemic. The underlying background can only be speculated: one reason may be the need for in-person consultations in the practice/clinic to receive the injections. AIT for venom allergy is the most effective treatment for patients with venom allergies with much evidence supporting this treatment³⁰ and the consensus statement of North American experts strictly recommends the initiation of SCIT in venom allergic patients as an "essential service".⁸

However, the undertreatment revealed by this analysis undoubtedly may have increased the risk of patients during the recent summer to develop life-threatening reactions after an insect sting. Future evaluation of anaphylaxis cases, for example, in national and international anaphylaxis registries may reveal this deficit of optimal, guideline-conform care of patients with this life-threatening disease. 48 Krishna et al 49 reported a significant reduction in VIT initiation in a study involving 99 Adult and Pediatric Allergy and Immunology centers in the UK National Health Service. Another survey among allergy departments in Germany, Austria, and Switzerland revealed a 48.5% decrease in the newly prescribed VIT from March-June 2019 to March-June 2020 period. 50 A real-life experience in a Portuguese reference center revealed a marked reduction in inhalants SCIT administration (initiation suspended in 100%) with only a 2.8% continued at primary care units.⁵¹ Nevertheless, 90% of patients continued with VIT administration with none being initiated. In a Turkish survey, 31% discontinued SCIT during the pandemic with 72% being administered with longer intervals.⁵²

The potential risk to patients due to undertreatment of non-COVID-19 diseases has also been recently demonstrated in other

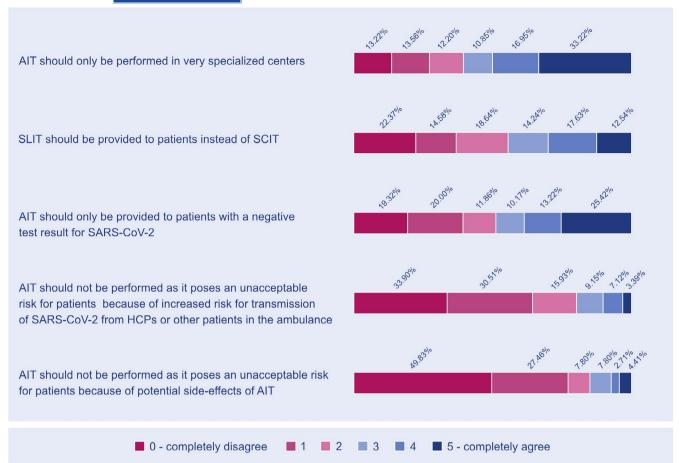


FIGURE 3 Consequences for AIT practical considerations in second half of 2020 (if the risk for SARS-CoV-2 transmission persists). Abbreviations: AIT, allergen immunotherapy; HCPs, healthcare providers, SARS-CoV-2, severe acute respiratory syndrome coronavirus 2; SCIT, subcutaneous immunotherapy; SLIT, sublingual immunotherapy

indications such as heart failure.⁵³ This analysis of the Danish nation-wide administrative database revealed that the number of patients hospitalized with heart failures decreased after the lockdown in 2020 and the authors concluded that this current temporary undertreatment might indeed impact the morbidity in the future. Another web-based survey found a negative impact of the current pandemic on rheumatology practice which may lead to suboptimal control of the disease in the near future.⁵⁴

A promising result of the analysis refers to the fact that during the maintenance phase of AIT, most physicians decided to continue SCIT as planned or with slight amendments to the treatment schedules as suggested in international position papers (Figure 2).^{8,23} Also for venom allergic patients, SCIT should not be suspended especially in potentially life-threatening conditions such as insect venom allergy in international recommendations.^{8,14,43} Furthermore, German guidance clearly emphasized that postponing initiation during the summer season is not advised and should be avoided to reduce the risk of severe reaction to an accidental sting.⁵⁰ In addition, almost 90% of the respondents in our survey decided to continue SLIT treatment as planned with a minority of those deciding a dose reduction (Figure 2). In this regard, the prescribing physicians have followed the European recommendations not to interrupt AIT in the

maintenance period of AIT in healthy patients without clinical signs of a COVID-19.²³

During the induction phase, a low number of significant adverse events were reported for SCIT (4%) and SLIT (6%) in healthy patients and even less in the maintenance phase of AIT (Table 3). Taken together, these analyses support data from clinical trials and real-world evidence regarding the safety of AIT in principle when treatment strategies are compliant with international guidelines in AIT. ^{28,35} A systematic meta-analysis of the EAACI demonstrated a comparable safety profile for both application forms of AIT, but could not differentiate between the initial induction and maintenance phase. ⁵⁵ Also, to the non-interventional nature of the retrospective analysis reported here, this survey was not able to classify adverse events in international, standardized gradings. However, it can be concluded that the data set did not indicate a signal for diminished safety of AIT during the current pandemic, in patients without clinical signs of COVID-19 or positive test results of SARS-COV-2.

The third domain of the questionnaires investigated the safety of AIT in patients despite (early) symptoms of COVID-19. In the EAACI Position Paper,²³ as well as in the German adaption,⁴³ AIT temporary discontinuation of both SCIT and SLIT is recommended in these patients. Also, in this scenario a consensus statement of the Italian

Society of Pediatric Allergy and Immunology indicated immediate interruption of AIT. 14 The same is recommended in an Asian article by Lee et al, 56 stating that AIT should not be re-administered until complete resolution of infection or test results are negative. The majority of respondents in our survey followed these recommendations as common rules (Table 4). Interestingly, those respondents informing that AIT was not interrupted have indeed not flagged-up a significant increase of adverse events in this subset of patients with a potential for an increased risk (Table 5). For SLIT-treated patients, none of the 14 respondents reported the onset of adverse reactions at all. For SCIT-treated patients, only 1 responded having experienced a notable adverse event. Clinical reports of the safety of AIT under a current viral infection are scarce in general. In a comprehensive article, the limited literature of AIT in HIV patients with allergic diseases has been reviewed and found a lack of sufficient evidence for or against the application of AIT in HIV patients and further investigations collaborated by allergists together with HIV experts has been requested. 57 In one trial, clinical effects and safety of SLIT with grass tablets have been investigated in 13 HIV-positive and grass pollenallergic patients with current antiretroviral therapy (HAART).³⁷ The clinical outcomes for allergic symptoms and quality of life improved significantly compared with nine control patients, whereas no alteration of HIV viral load or CD4-positive T cells was found. Besides SLIT in these patients demonstrated to be safe and well tolerated. In another prospective study, the effect of an influenza virus infection on standard immunological parameters during one year course of SCIT in asthmatic patients was investigated. 58 The authors found that the presence of influenza-like symptoms during SCIT had not affected standard biochemical and hematological parameters (eg, eosinophil and neutrophil counts, total IgE).

Our survey closed with an outlook for the second half of 2020 with the perception of a second wave of the pandemic leading to subsequent lockdown scenario (Figure 3). 77% of the respondents completely or strongly disagreed that AIT should not be performed which underlines their positive experience on the feasibility of AIT during the first wave in the first half of the year. However, almost 50% of the respondents have expressed a strong or complete agreement that AIT should only be performed in very specialized centers. This opinion may be due to uncertainity about the safety of AIT in the current pandemic in general and gives a rationale for further investigations as the one presented in this EAACI survey report.

5 | CONCLUSION

The current COVID-19 pandemic significantly affects global health systems and different medical disciplines. Allergic diseases are highly prevalent and there is a critical need for optimizing care of allergic patients during the pandemic by understanding the barriers and facilitators of allergists in the clinical routine. This is especially important in AIT as the only available disease-modifying treatment option in allergic patients by actively modulating the immune system.

The current report presents the results of the first international retrospective survey in allergic diseases responded by over 400 prescribers of AIT from 7 July to 28 July 2020. The EAACI initiative aimed to investigate practical aspects and tolerability of AIT in daily routine during the COVID-19 pandemic in different regions of the world.

As for other diseases, this survey's data indicate a high grade of undertreatment for SCIT, venom AIT, and SLIT which may result in a long-lasting negative impact on allergic patients' clinical care. Besides no tolerability concern arises from this preliminary analysis indicating AIT to be safe when compliant with international evidence-based guidelines and well-established treatment algorithms. The results should help improving future guidance regarding AIT management in a pandemic scenario.

ACKNOWLEDGMENTS

The authors thank the EAACI for funding. Moreover, they express their gratitude to Ana Antunes and Charlie Bonnet des Tuves, to all staff members of the EAACI headquarters and to all physicians and allied health professionals who kindly supported the survey and shared their valuable experience during the pandemic.

CONFLICT OF INTEREST

Dr. Pfaar reports grants and personal fees from ALK-Abelló, grants and personal fees from Allergopharma, grants and personal fees from Stallergenes Greer, grants and personal fees from HAL Allergy Holding B.V./HAL Allergie GmbH, grants and personal fees from Bencard Allergie GmbH/Allergy Therapeutics, grants and personal fees from Lofarma, grants from Biomay, grants from Circassia, grants and personal fees from ASIT Biotech Tools S.A., grants and personal fees from Laboratorios LETI/LETI Pharma, personal fees from MEDA Pharma/MYLAN, grants and personal fees from Anergis S.A., personal fees from Mobile Chamber Experts (a GA2LEN Partner), personal fees from Indoor Biotechnologies, grants and personal fees from GlaxoSmithKline, personal fees from Astellas Pharma Global, personal fees from EUFOREA, personal fees from ROXALL Medizin, personal fees from Novartis, personal fees from Sanofi-Aventis and Sanofi-Genzyme, personal fees from Med Update Europe GmbH, personal fees from streamedup! GmbH, grants from Pohl-Boskamp, grants from Inmunotek S.L., personal fees from John Wiley and Sons AS, personal fees from Paul-Martini-Stiftung (PMS), all outside the submitted work. Dr. Brough discloses personal speaker fees from DBV Technologies and Sanofi outside of the submitted work. Dr. Ollert reports personal fees from Hycor Biomedical, other from Tolerogenics SarL, outside the submitted work; In addition, Dr. Ollert has a patent WO2019/076478AI pending, and a patent WO2019/076477AI pending. Dr. Palomares reports research grants from Inmunotek S.L., Novartis and MINECO. Dr. Palomares has received fees for giving scientific lectures or participation in Advisory Boards from Allergy Therapeutics, Amgen, AstraZeneca, Diater, GlaxoSmithKline, S.A, Inmunotek S.L, Novartis, Sanofi-Genzyme and Stallergenes. Dr. Schwarze reports personal fees from MYLAN, outside the submitted work; and as EAACI Secretary General involved in acquisition

of industrial sponsorship as listed on EAACI website. Dr. Chaker reports grants for clinical studies and research and other from Allergopharma, ALK Abello, AstraZeneca, Bencard / Allergen Therapeutics, ASIT Biotech, Immunotek, Lofarma, GSK, Novartis, LETI, Roche, Sanofi Genzyme, Zeller and from the European Institute of Technology (EIT); has received travel support from the European Academy of Allergy and Clinical Immunology (EAACI) and DGAKI, all outside the submitted work. In addition, Dr. Chaker has a patent A ratio of immune cells as prognostic indicator of therapeutic success in allergen-specific immunotherapy: 17 177 681.8 not licensed at present. Dr. Heffler reports personal fees from Sanofi, personal fees from AstraZeneca, personal fees from GSK, personal fees from Novartis, personal fees from Circassia, personal fees from Stallergenes Greer, personal fees from Nestlè Purina, outside the submitted work. Dr. Quecchia reports personal fees from Stallergenes Greer, outside the submitted work. Dr. Agache reports Associate Editor Allergy and PAI. Dr. Radoslaw reports and personal fees from Allergopharma, HAL Allergy, ALK-Abello. Dr. Jensen-Jarolim reports other from Biomedical Int. R + D, Vienna, grants, personal fees and other from Bencard Allergie, Germany, other from AllergyTherapeutics, UK, personal fees and other from Vifor Pharma, personal fees from Meda Pharma, personal fees from Sanofi, personal fees from Dr. Schär, outside the submitted work. Dr. Jutel reports personal fees from ALK-Abello, personal fees from Allergopharma, personal fees from Stallergenes, personal fees from Anergis, personal fees from Allergy Therapeutics, personal fees from Circassia, personal fees from Leti, personal fees from Biomay, personal fees from HAL, during the conduct of the study; personal fees from Astra-Zeneka, personal fees from GSK, personal fees from Novartis, personal fees from Teva, personal fees from Vectura, personal fees from UCB, personal fees from Takeda, personal fees from Roche, personal fees from Janssen, personal fees from Medimmune, personal fees from Chiesi, outside the submitted work. Dr. Klimek reports grants and personal fees from Allergopharma, grants and personal fees from MEDA/Mylan, personal fees from HAL Allergie, personal fees from ALK Abelló, grants and personal fees from LETI Pharma, grants and personal fees from Stallergenes, grants from Quintiles, grants and personal fees from Sanofi, grants from ASIT biotech, grants from Lofarma, personal fees from Allergy Therapeut., grants from AstraZeneca, grants and personal fees from GSK, grants from Inmunotek, personal fees from Cassella med, personal fees from Novartis, outside the submitted work; and Membership: AeDA, DGHNO, Deutsche Akademie für Allergologie und klinische Immunologie, HNO-BV, GPA, EAACI. Dr. Torres reports personal fees from Diater, Aimmune Therapeutics and Leti laboratories, grants from European Commission, MINECO and ISCIII of Spanish Government and SEAIC, outside the submitted work. Dr. Bonini, Dr. Chivato, Dr. Del Giacco, Dr. Gawlik, Dr. Gelincik, Dr. Hoffmann-Sommergruber, Dr. Knol, Dr. Lauerma, Dr. O'Mahony, Dr. Mortz, Dr. Riggioni, Dr. Skypala, Dr. Untersmayr, Dr. Walusiak-Skorupa, Dr. Giovannini, Dr. Sandoval-Ruballos, Dr. Sahiner, Dr. Tomić Spirić, Dr. Alvaro-Lozano have nothing to disclose.

AUTHOR CONTRIBUTIONS

The corresponding author (OP), together with Montserrat Alvaro-Lozano (MAL) and the EAACI Immunotherapy Interest group members, elaborated the questionnaire which was then formally approved by the leadership of the EAACI. OP and MAL analyzed the data and provided a first draft of this report. Hereafter, all coauthors reviewed and amended the report where applicable and gave final approval for submission.

ORCID

Oliver Pfaar https://orcid.org/0000-0003-4374-9639 *Ioana Agache* https://orcid.org/0000-0001-7994-364X Matteo Bonini https://orcid.org/0000-0002-3042-0765 Helen Annaruth Brough https://orcid.org/0000-0001-7203-0813 Stefano R. Del Giacco https://orcid.org/0000-0002-4517-1749 Aslı Gelincik https://orcid.org/0000-0002-3524-9952 Karin Hoffmann-Sommergruber https://orcid. org/0000-0002-8830-058X Ludger Klimek https://orcid.org/0000-0002-2455-0192 Markus Ollert https://orcid.org/0000-0002-8055-0103 Liam O'Mahony https://orcid.org/0000-0003-4705-3583 Charlotte G. Mortz https://orcid.org/0000-0001-8710-0829 Oscar Palomares https://orcid.org/0000-0003-4516-0369 Carmen Riggioni https://orcid.org/0000-0002-8745-0228 Isabel Skypala https://orcid.org/0000-0003-3629-4293 María José Torres https://orcid.org/0000-0001-5228-471X Eva Untersmayr https://orcid.org/0000-0002-1963-499X Mattia Giovannini https://orcid.org/0000-0001-9568-6882 Enrico Heffler https://orcid.org/0000-0002-0492-5663 Erika Jensen-Jarolim https://orcid.org/0000-0003-4019-5765 Mónica Sandoval-Ruballos https://orcid.org/0000-0002-8747-4799 Umit Sahiner https://orcid.org/0000-0003-0088-913X Montserrat Alvaro-Lozano https://orcid.org/0000-0002-5528-8043

REFERENCES

- Li Q, Guan X, Wu P, et al. Early transmission dynamics in Wuhan, China, of novel coronavirus-infected pneumonia. N Engl J Med 2020;382(13):1199-1207.
- Coronavirus disease (COVID-2019) situation reports. https://www. who.int/emergencies/diseases/novel-coronavirus-2019/situationreports. Accessed 13 January 2021.
- Dong X, Cao Y-Y, Lu X-X, et al. Eleven faces of coronavirus disease 2019. Allergy 2020;75(7):1699-1709.
- 4. Sokolowska M, Lukasik ZM, Agache I, et al. Immunology of COVID-19: mechanisms, clinical outcome, diagnostics, and perspectives-a report of the European Academy of Allergy and Clinical Immunology (EAACI). *Allergy* 2020;75(10):2445-2476.
- Bai Y, Yao L, Wei T, et al. Presumed asymptomatic carrier transmission of COVID-19. JAMA 2020;323(14):1406-1407.
- Wu Z, McGoogan JM. Characteristics of and important lessons from the coronavirus disease 2019 (COVID-19) outbreak in China: summary of a report of 72314 cases from the Chinese Center for Disease Control and Prevention. JAMA 2020;323(13):1239-1242.
- Riggioni C, Comberiati P, Giovannini M, et al. A compendium answering 150 questions on COVID-19 and SARS-CoV-2. Allergy 2020;75(10):2503-2541.

- 8. Shaker MS, Oppenheimer J, Grayson M, et al. COVID-19: pandemic contingency planning for the allergy and immunology clinic. J Allergy Clin Immunol Pract 2020;8(5):1477-1488 e1475.
- Pfaar O, Klimek L, Jutel M, et al. COVID-19 pandemic: practical considerations on the organization of an allergy clinic – an EAACI/ ARIA Position Paper. Allergy 2021;76(3):648-676.
- Giovannini M, Lodi L, Sarti L, et al. Pediatric allergy and immunology practice during the COVID-19 pandemic in Italy: perspectives, challenges, and opportunities. Front Pediatr 2020;8:565039.
- Chu DK, Akl EA, Duda S, et al. Physical distancing, face masks, and eye protection to prevent person-to-person transmission of SARS-CoV-2 and COVID-19: a systematic review and meta-analysis. *Lancet* 2020;395(10242):1973-1987.
- European Centre for Disease Prevention and Control. Guidance for wearing and removing personal protective equipment in healthcare settings for the care of patients with suspected or confirmed COVID-19. https://www.ecdc.europa.eu/en/publications-data/ guidance-wearing-and-removing-personal-protective-equipmenthealthcare-settings (2020). Accessed 18 December 2020.
- Malipiero G, Paoletti G, Puggioni F, et al. An academic allergy unit during COVID-19 pandemic in Italy. J Allergy Clin Immunol 2020:146(1):227.
- Cardinale F, Ciprandi G, Barberi S, et al. Consensus statement of the Italian society of pediatric allergy and immunology for the pragmatic management of children and adolescents with allergic or immunological diseases during the COVID-19 pandemic. *Ital J Pediatr* 2020;46(1):84.
- Kahwash BM, Deshpande DR, Guo C, Panganiban CM, Wangberg H, Craig TJ. Allergy/immunology trainee experiences during the COVID-19 Pandemic: AAAAI Work Group Report of the Fellowsin-Training Committee. J Allergy Clin Immunol Pract 2021;9(1):1-6 e1.
- Portnoy J, Waller M, Elliott T. Telemedicine in the Era of COVID-19.
 J Allergy Clin Immunol Pract 2020;8(5):1489-1491.
- Matricardi PM, Dramburg S, Alvarez-Perea A, et al. The role of mobile health technologies in allergy care: an EAACI position paper. Allergy 2020;75(2):259-272.
- Elliott T, Shih J, Dinakar C, Portnoy J, Fineman S. American college of allergy, asthma & immunology position paper on the use of telemedicine for allergists. Ann Allergy Asthma Immunol 2017;119(6):512-517.
- Keswani A, Brooks JP, Khoury P. The future of telehealth in allergy and immunology training. J Allergy Clin Immunol Pract 2020;8(7):2135-2141.
- Lanier K, Kuruvilla M, Shih J. Patient satisfaction and utilization of telemedicine services in allergy: an institutional survey. J Allergy Clin Immunol Pract 2021;9(1):484-486.
- Bousquet J, Jutel M, Akdis CA, et al. ARIA-EAACI statement on asthma and COVID-19 (June 2, 2020). Allergy 2021;76(3):689-697.
- Vultaggio A, Agache I, Akdis CA, et al. Considerations on biologicals for patients with allergic disease in times of the COVID-19 pandemic: an EAACI statement. *Allergy* 2020;75(11):2764-2774.
- Klimek L, Jutel M, Akdis C, et al. Handling of allergen immunotherapy in the COVID-19 pandemic: an ARIA-EAACI statement. Allergy 2020;75(7):1546-1554.
- EAACI. COVID-19 reports in allergy. 2020. https://onlinelibrary. wiley.com/doi/toc/10.1111/(ISSN)1398-9995.COVID-19. Accessed 9 December 2020.
- Pfaar O, Torres MJ, Akdis CA. COVID-19: a series of important recent clinical and laboratory reports in immunology and pathogenesis of SARS-CoV-2 infection and care of allergy patients. *Allergy* 2021:76(3):622-625.
- 26. Jutel M, Agache I, Bonini S, et al. International consensus on allergy immunotherapy. *J Allergy Clin Immunol* 2015;136(3):556-568.
- 27. Pfaar O, Agache I, Blay F, et al. Perspectives in allergen immunotherapy: 2019 and beyond. *Allergy* 2019;74(Suppl 108):3-25.

- Roberts G, Pfaar O, Akdis CA, et al. EAACI guidelines on allergen immunotherapy: allergic rhinoconjunctivitis. Allergy 2018;73(4):765-798.
- Halken S, Larenas-Linnemann D, Roberts G, et al. EAACI guidelines on allergen immunotherapy: prevention of allergy. *Pediatr Allergy Immunol* 2017;28(8):728-745.
- Sturm GJ, Varga E-M, Roberts G, et al. EAACI guidelines on allergen immunotherapy: hymenoptera venom allergy. Allergy 2018;73(4):744-764.
- 31. Muraro A, Roberts G, Halken S, et al. EAACI guidelines on allergen immunotherapy: executive statement. *Allergy* 2018;73(4):739-743.
- Alvaro-Lozano M, Akdis CA, Akdis M, et al. Allergen immunotherapy in children user's guide. *Pediatr Allergy Immunol* 2020;31(Suppl 25):1-101.
- 33. Pfaar O, Angier E, Muraro A, Halken S, Roberts G. Algorithms in allergen immunotherapy in allergic rhinoconjunctivitis. *Allergy* 2020;75(9):2411-2414.
- Shamji MH, Kappen JH, Akdis M, et al. Biomarkers for monitoring clinical efficacy of allergen immunotherapy for allergic rhinoconjunctivitis and allergic asthma: an EAACI Position Paper. Allergy 2017;72(8):1156-1173.
- Pitsios C, Demoly P, Bilò MB, et al. Clinical contraindications to allergen immunotherapy: an EAACI position paper. *Allergy* 2015;70(8):897-909.
- Balekian DS, Banerji A, Blumenthal KG, Camargo CA Jr, Long AA.
 Allergen immunotherapy: no evidence of infectious risk. J Allergy Clin Immunol 2016;137(6):1887-1888.
- Iemoli E, Borgonovo L, Fusi A, et al. Sublingual allergen immunotherapy in HIV-positive patients. Allergy 2016;71(3):412-415.
- 38. SurveyMonkey Website. http://www.surveymonkey.com. Accessed 9 December 2020.
- Mateen FJ, Rezaei S, Alakel N, Gazdag B, Kumar AR, Vogel A. Impact of COVID-19 on U.S. and Canadian neurologists' therapeutic approach to multiple sclerosis: a survey of knowledge, attitudes, and practices. J Neurol 2020;267(12):3467-3475.
- 40. Paffenholz P, Peine A, Fischer N, et al. Impact of the COVID-19 pandemic on urologists in Germany. Eur Urol Focus 2020;6(5):1111-1119.
- 41. Peine A, Paffenholz P, Hellmich M, et al. [Perception of the COVID-19 pandemic among pneumology professionals in Germany]. *Pneumologie* 2020. https://doi.org/10.1055/a-1240-5998
- Paffenholz P, Peine A, Hellmich M, et al. Perception of the 2020 SARS-CoV-2 pandemic among medical professionals in Germany: results from a nationwide online survey. *Emerg Microbes Infect* 2020;9(1):1590-1599.
- 43. Klimek L, Pfaar O, Worm M, et al. Allergen immunotherapy in the current COVID-19 pandemic: A position paper of AeDA, ARIA, EAACI, DGAKI and GPA: Position paper of the German ARIA Group(A) in cooperation with the Austrian ARIA Group(B), the Swiss ARIA Group(C), German Society for Applied Allergology (AEDA)(D), German Society for Allergology and Clinical Immunology (DGAKI) (E), Society for Pediatric Allergology (GPA)(F) in cooperation with AG Clinical Immunology, Allergology and Environmental Medicine of the DGHNO-KHC(G) and the European Academy of Allergy and Clinical Immunology (EAACI)(H). Allergol Select 2020;4:44-52.
- Pfaar O, Klimek L, Worm M, et al. Handling of allergen immunotherapy in the COVID-19 pandemic: an ARIA-EAACI-AeDA-GPA-DGAKI Position Paper (Pocket-Guide). Laryngorhinootologie 2020;99(10):676-679.
- German Society for Allergy and Clinical Immunology (DGAI).
 Survey COVID-19 and AIT. https://dgaki.de/hier-zur-umfrage-zu-covid-19-und-ait/. Accessed 9 December, 2020.
- Waibel KH, Bickel RA, Brown T. Outcomes from a regional synchronous tele-allergy service. J Allergy Clin Immunol Pract 2019;7(3):1017-1021.
- Pfaar O, Bachert C, Bufe A, et al. Guideline on allergen-specific immunotherapy in IgE-mediated allergic diseases: S2k Guideline



of the German Society for Allergology and Clinical Immunology (DGAKI), the Society for Pediatric Allergy and Environmental Medicine (GPA), the Medical Association of German Allergologists (AeDA), the Austrian Society for Allergy and Immunology (OGAI), the Swiss Society for Allergy and Immunology (SGAI), the German Society of Dermatology (DDG), the German Society of Oto-Rhino-Laryngology, Head and Neck Surgery (DGHNO-KHC), the German Society of Pediatrics and Adolescent Medicine (DGKJ), the Society for Pediatric Pneumology (GPP), the German Respiratory Society (DGP), the German Association of ENT Surgeons (BV-HNO), the Professional Federation of Paediatricians and Youth Doctors (BVKJ), the Federal Association of Pulmonologists (BDP) and the German Dermatologists Association (BVDD). Allergo J Int 2014;23(8):282-319.

- Worm M, Francuzik W, Renaudin J-M, et al. Factors increasing the risk for a severe reaction in anaphylaxis: an analysis of data from The European Anaphylaxis Registry. Allergy 2018;73(6):1322-1330.
- 49. Krishna MT, Beck S, Gribbin N, et al. The impact of COVID-19 pandemic on adult and pediatric allergy & immunology services in the UK national health service. J Allergy Clin Immunol Pract 2021;9(2):709-722.
- 50. Worm M, Ballmer-Weber B, Brehler R, et al. Healthcare provision for insect venom allergy patients during the COVID-19 pandemic. *Allergo J Int* 2020;29(8):257-261.
- Carneiro-Leao L, Amaral L, Coimbra A, Placido JL. Real-life experience of an allergy and clinical immunology department in a Portuguese reference COVID-19 hospital. J Allergy Clin Immunol Pract 2020;8(10):3671-3672.
- Ozturk AB, Baccioglu A, Soyer O, Civelek E, Sekerel BE, Bavbek S. Change in allergy practice during the COVID-19 pandemic. Int Arch Allergy Immunol 2021;182(1):49-52.
- Andersson C, Gerds T, Fosbøl E, et al. Incidence of new-onset and worsening heart failure before and after the COVID-19 epidemic

- lockdown in Denmark: a nationwide cohort study. *Circ Heart Fail* 2020;13(6):e007274.
- Ziadé N, Hmamouchi I, el Kibbi L, et al. The impact of COVID-19 pandemic on rheumatology practice: a cross-sectional multinational study. Clin Rheumatol 2020;39(11):3205-3213.
- Dhami S, Nurmatov U, Arasi S, et al. Allergen immunotherapy for allergic rhinoconjunctivitis: a systematic review and meta-analysis. Allergy 2017;72(11):1597-1631.
- Lee J-H, Lee Y, Lee S-Y, et al. Management of allergic patients during the COVID-19 pandemic in Asia. Allergy Asthma Immunol Res 2020:12(5):783-791.
- 57. Alam S, Calderon M. Safety and efficacy of allergen immunotherapy in patients with HIV and allergic rhinitis: facts and fiction. *Curr Treat Options Allergy* 2015;2:32-38.
- Ahmetaj L, Mehic B, Gojak R, Neziri A. The effect of viral infections and allergic inflammation in asthmatic patients on immunotherapy. *Turkish J Immunol* 2018;6(3):123-130.

SUPPORTING INFORMATION

Additional supporting information may be found online in the Supporting Information section.

How to cite this article: Pfaar O, Agache I, Bonini M, et al. COVID-19 pandemic and allergen immunotherapy—an EAACI survey. *Allergy*. 2021;76:3504–3516.

https://doi.org/10.1111/all.14793