



REVIEW

Check for updates

Efficacy and tolerability of pharmacological and non-pharmacological interventions in older patients with major depressive disorder: A systematic review, pairwise and network meta-analysis

www.elsevier.com/locate/euroneuro

Marc Krause^{a,b,*}, Katharina Gutsmiedl^a, Irene Bighelli^a, Johannes Schneider-Thoma^a, Anna Chaimani^{c,d,e}, Stefan Leucht^a

 ^a Department of Psychiatry and Psychotherapy, Technical University of Munich, Klinikum rechts der Isar, Ismaningerstraße 22, 81675 Munich, Germany
 ^b Faculty of Medicine, Institute for Evidence in Medicine (for Cochrane Germany Foundation) Medical Center, University of Freiburg, Germany
 ^c Paris Descartes University, Paris, France
 ^d INSERM, UMR1153 Epidemiology and Statistics, Sorbonne Paris Cité Research Center (CRESS), METHODS Team, Paris, France
 ^e Cochrane France, Paris, France

Received 21 February 2019; received in revised form 25 June 2019; accepted 9 July 2019

KEYWORDS Major depressive disorder; Older patients; Antidepressants; Psychotherapy; Antipsychotics

Abstract

As there is currently no comprehensive evaluation about the efficacy and safety of interventions in elderly patients with major depressive disorder, we did a systematic review and network meta-analysis about all interventions in this population. We searched the specialised register of the Cochrane common mental disorders group, MED-LINE, EMBASE, PsycINFO, CochraneLibrary, ClinicalTrials.gov and the WHO registry until Dec 12, 2017 to identify all randomized controlled trials about the treatment of major depressive disor-

der in patients over an age of 65. The primary outcome was response defined as reduction of at

https://doi.org/10.1016/j.euroneuro.2019.07.130

^{*} Corresponding author at: Department of Psychiatry and Psychotherapy, Technical University of Munich, Klinikum rechts der Isar, Ismaningerstraße 22, 81675 Munich, Germany.

E-mail address: marc.krause@tum.de (M. Krause).

⁰⁹²⁴⁻⁹⁷⁷X/© 2019 The Author(s). Published by Elsevier B.V. This is an open access article under the CC BY-NC-ND license. (http://creativecommons.org/licenses/by-nc-nd/4.0/)

least 50% on the Hamilton Depression Scale or any other validated depression scale. Secondary outcomes were remission, depressive symptoms, dropouts total, dropouts owing to inefficacy and dropouts due to adverse events, quality of life and social functioning. Additionally, we analysed 116 adverse events.

We identified 129 references from 53 RCTs with 9274 participants published from 1990 to 2017. The mean participant age was 73.7 years. In terms of the primary outcome response to treatment the network-meta-analysis showed significant superiority compared to placebo for quetiapine and duloxetine; in addition, agomelatine, imipramine and vortioxetine outperformed placebo in pairwise meta-analyses, and there were also significant superiorities of several antidepressants compared to placebo in secondary efficacy outcomes. Very limited evidence suggests that competitive memory training, geriatric home treatment group and detached mindfulness condition reduce depressive symptoms.

Several antidepressants and quetiapine have been shown to be efficacious in elderly patients with major depressive disorder, but due to the comparably few available data, the results are not robust. Differences in the multiple side-effects analysed should also be considered in drug choice. Although there were significant effects for some non-pharmacological treatments, the overall evidence for non-pharmacological treatments in major depressive disorder is insufficient, because it is based on a few trials with usually small sample sizes.

© 2019 The Author(s). Published by Elsevier B.V. This is an open access article under the CC BY-NC-ND license. (http://creativecommons.org/licenses/by-nc-nd/4.0/)

1. Introduction

Depression is the leading cause of the global burden of disease, and this burden has substantially increased since 1990, largely driven by population growth and ageing (Murray et al., 2015). The prevalence in older patients is estimated between 10 and 20% (Chew-Graham et al., 2004), and it has negative consequences for the afflicted individuals such as poor quality of life, a higher risk for other illnesses, and in extreme cases death by suicide. The highest rates of suicide are seen in those over the age of 75 (Lapierre et al., 2011) and, with the increasing number of seniors, by 2020 suicide is expected to be the tenth most common cause of death in the older population (Lapierre et al., 2011).

Antidepressants are the most frequently used treatment and showed efficacy in the general population compared to placebo (Cipriani et al., 2018). However, there are many compounds which differ in efficacy and side-effects, and which is the "best" antidepressant for older people is still unclear. Due to small effect sizes in meta-analysis in adults (age range 18-65 years) there is also a debate about the efficacy of antidepressants and some authors have claimed that they do more harm than good (Gøtzsche et al., 2015). Beside antidepressants there are other pharmacological options for the treatment of major depressive disorder (MDD), for example certain antipsychotics (Maneeton et al., 2012) or benzodiazepines which have potential (Petty et al., 1995) antidepressant effects. Most of the previous reviews were clearly out of date (> 10 years) (Cuijpers et al., 2006; McCusker et al., 1998; Mittmann et al., 1997; Stek et al., 2003; Williams, 2000; Wilson et al., 2001). Other ones were restricted to a single drug (citalopram (Seitz et al., 2010)), a single psychotherapy (cognitive behavior therapy or reminiscence techniques (Peng et al., 2009)), physical activity only (Bridle et al., 2012). restricted to a single comparison (antidepressants compared to placebo (Wilson et al., 2001) (out of date), a single outcome (severity of depression

(Cuijpers et al., 2006) out of date) specific patients such as ambulatory patients (McCusker et al., 1998), out of date) or treatment-resistant patients (Cooper et al., 2011) (10 out of 13 studies are non-randomized trials). Other reviews were restricted to maintenance treatment (Wilkinson and Izmeth, 2012), or were simply narrative systematic reviews, i.e. they did not apply meta-analytic methods (Apostolo et al., 2015; Kiosses et al., 2011; Mura and Carta, 2013). Importantly, with one exception (Thorlund et al., 2015) no systematic review applied network meta-analytic techniques. This single review was restricted to 15 RCts on selective-serotonin-reuptake inhibitors (SRRIs) and selective-norepinephrine-reuptake inhibitors (SNRIs), it only analysed response and a few safety outcomes. Moreover, a more relaxed age inclusion criterion (\geq 60 years) was applied compared to the current review (\geq 65 years (Thorlund et al., 2015).

Older patients with MDD differ substantially from the adult age group, and such differences should lead into an individual treatment of this sensitive subgroup. Physiological differences include age-related changes which affect pharmacokinetics (Klotz, 2009), high multimorbidity, elevated probability of drug interactions due to polypharmacy (Lotrich and Pollock, 2005), impaired postural control associated with a higher risk of falls (Lotrich and Pollock, 2005), and a higher sensitivity to adverse events (DeVane and Pollock, 1999). Moreover, older patients are confronted with important changes in life such as retirement which can contribute to depression. The other mainstay of treatment are various forms of psychotherapy and psychosocial interventions, but also other non-pharmacological interventions, some of which may be better treatment options for this population. However, their effectiveness for older adults (> 65 years) has not been analysed systematically yet. The current systematic review attempts to fill this gap, by conducting a random effects pairwise- and network-meta-analysis. The aim was to meta-analytically assess all pharmacological and non-pharmacological

interventions studied in terms of efficacy and safety including all available evidence from randomized controlled trials.

2. Experimental procedures

2.1. Participants and interventions

An a priori written study protocol was registered at PROSPERO: CRD42018107814 (Krause et al., 2018) (eAppendix 1). Our analysis aimed to include all RCTs about older patients with an operationalised diagnosis of acute MDD. We included all pharmacological and non-pharmacological interventions with a minimum study duration of 4 weeks. Drugs had to be used as monotherapy. We will provide the dataset on Mendely after publication.

2.2. Search strategy and selection criteria

We did a comprehensive, systematic literature search in the specialised register of the Cochrane common mental disorders group, MEDLINE, EMBASE, PsycINFO, CochraneLibrary, ClinicalTrials.gov and the WHO registry until Dec 12, 2017 (eAppendix 2). Moreover, we inspected the reference lists of the included studies and previous reviews (Cipriani et al., 2018).

To ensure comparability, we excluded studies where all patients had a specific comorbidity per inclusion criteria. Due to the reasons explained in detail in the discussion we defined older patients with a minimum age of 65 years. We excluded studies before 1990 to take into account the placebo response had increased until approximately this time, while it remained stable thereafter (Furukawa et al., 2016; Rutherford and Roose, 2013).

For crossover studies, we only used the first phase to avoid carryover effects (Elbourne et al., 2002). We excluded clusterrandomized trials (Divine et al., 1992). Furthermore, studies that demonstrated a high risk of bias for sequence generation or allocation concealment were excluded (Higgins JPT, 2011). If a trial was described as double-blind but randomization was not explicitly mentioned, we assumed that study participants were randomized. Study quality was independently assessed by at least 2 reviewers (MK, KG) using the Cochrane Collaboration's risk-of-bias tool (Higgins JPT, 2011). We excluded studies from mainland China to avoid a systematic bias because many of these studies do not use appropriate randomization procedures, do not report their methods, and have been reported to be not reliable (Bian et al., 2006; Wu et al., 2009). We sent emails to the first and corresponding authors of all included studies to ask for missing data.

2.3. Outcome measures and data extraction

The primary outcome was the number of patients who responded to treatment, showing a reduction of at least 50% on the Hamilton Depression Scale (HAM-D (HAMILTON, 1960)), Montgomery-Asberg-Depression Scale (MADRS (Montgomery and Asberg, 1979)), Beck Depression Inventory or any other validated depression scale; or "much or very much improved" (score 1 or 2) on CGI-Improvement (Guy, 1976).

Secondary outcomes were number of participants in remission, depressive symptoms at endpoint/mean reduction of depressive symptoms from baseline to endpoint, dropouts owing to any reason (all-cause discontinuation), dropouts owing to inefficacy of treatment and dropouts due to adverse events. Further efficacy outcomes we analysed were quality of life and social functioning. As we expected a broad range of different adverse events in older patients, we analysed all reported side-effects. To classify side-effects we adapted the standardized MedDRA query (Mozzicato, 2007).

Study selection and data extraction were performed independently by at least 2 reviewers (MK, KG). Disagreement was resolved by discussion. If disagreement could not be resolved, we discussed with the team leader (SL) and contacted the authors per e-mail seeking further information. Missing standard deviations were estimated from P values or substituted by the mean SD of the other included studies using the same rating scale.

2.4. Statistical analysis

We performed both random effects pairwise and network metaanalysis in a frequentist framework using Stata 14 (Chaimani and Salanti, 2015; White, 2015; White et al., 2012). For continuous outcomes, we calculated standardized mean differences (SMDs) (Higgins et al., 2012). For binary outcomes, the effect sizes were estimated as risk ratios (RRs). Both types of effect sizes were presented along with their 95% confidence intervals (CIs). We assumed a common heterogeneity value across all comparisons. When sufficient data to estimate the between-study variance were not available, we used the fixed effect model.

We also estimated the relative ranking of the various antidepressants and other interventions based on the surface under the cumulative ranking curves (SUCRA) (Salanti et al., 2011). SUCRA percentages range from 0 to 1, with 1 indicating that a treatment is certain to be the best and 0 that a treatment is certain to be the worst.

Prior to running network meta-analysis, we attempted to assess the transitivity assumption (Cipriani et al., 2013; Jansen and Naci, 2013; Salanti, 2012). This assumption implies that studies comparing different sets of interventions are sufficiently similar to provide valid indirect inferences, which we tried to ensure by applying narrow inclusion criteria and making populations similar within and across treatment comparisons. In the presence of sufficient data, we also considered whether the potential effect modifiers were distributed similarly across the available comparators (eAppendix 8). Important intransitivity might be manifested in the data as statistical inconsistency (disagreements between direct and indirect evidence).

Statistical inconsistency was tested with three different approaches: the loop-specific approach that tests inconsistency in every closed loop of evidence (Bucher et al., 1997); the side-splitting method that tests for each comparison's discrepancies between direct and indirect evidence obtained by the entire network (Dias et al., 2010); and the design-by-treatment interaction model that tests inconsistency from all possible sources in the network jointly (Higgins et al., 2012). The magnitude of inconsistency factors and their respective P values were used to identify the presence of inconsistency. We judged inconsistency in the entire network or loops to be inconsistent with a significant disagreement between direct and indirect evidence (P < 0.10).

A priori we planned subgroup and meta-regression analyses for baseline severity, pharmaceutical company sponsorship and allegiance bias (Brunoni et al., 2009), study duration, drug dose or frequency and duration of intervention, degree of placebo response (Furukawa et al., 2016; Walsh et al., 2002) and publication year. Meta-regressions were done in a Bayesian framework and assuming a common regression coefficient across comparisons to increase the power of the analysis.

We assessed potential small-trial effects and publication bias, using simple funnel-plots for pairwise meta-analyses and comparison-adjusted funnel plots for network-meta-analysis, if at least 10 and 3 trials per comparison were available respectively (Chaimani et al., 2013). Additionally, we assessed the confidence in estimates of the primary outcome with Confidence in Network Meta-Analysis (CINeMA) (CINeMA, 2017; Salanti et al., 2014), an adaptation of the Grading of Recommendations Assessment, Development and Evaluation framework (GRADE) specifically developed for network meta-analysis (Salanti et al., 2014).

3. Results

3.1. Description of included studies

We identified 129 references from 53 (46 included usable outcome data) RCTs with 9274 participants published from 1990 to 2017. The PRISMA flowchart is shown in Fig. 1 and details of all included studies in Table 1. Of 8514 patients with gender indicated, 5820 were woman (68%). The mean age of participants was 73.7 years with a range of 68.9 -83.2; the mean duration of illness was 9.08 years. The mean trial duration was 9 weeks. The assessment for risk of bias is presented in eAppendix4 in the Supplement. Antidepressants were the most studied intervention (44 of 53 included trials), followed by eight studies about non-pharmacological interventions and one placebo-controlled quetiapine study (Katila et al., 2013) (Table 1). The mean dose of the 17 antidepressants included in the analysis was 30.20 mg/d in fluoxetine equivalents. Fig. 2 shows the network of eligible comparisons for the primary outcome. It should be noted that non-pharmacological RCTs were not connected to the drug network and were therefore analysed separately. Network plots for secondary outcomes are presented in eAppendix5. Due to the limited word count we will generally present only the results of the network-meta-analysis, except for outcomes where a network-meta-analysis was not possible or where inconsistency was high (response to treatment and depressive symptoms, see below). Other pairwise meta-analyses are shown in eAppendix 7.

3.2. Response

The results of NMA for the primary outcome, response defined as a reduction of at least 50% in depressive symptoms are summarized in Fig. 3. Quetiapine and duloxetine showed significantly higher response rates compared to placebo (mean RR 2.09 and RR 1.83). They were also associated with significantly higher response rates compared to escitalopram, venlafaxine, citalopram, clomipramine, mianserin, trazodone, fluoxetine, tianeptine, nortriptyline and maprotiline (range of mean RRs for quetiapine: 2.00-3.84; range of mean RRs for duloxetine: 1.76-3.37). The four last mentioned drugs were associated with significantly lower response rates compared to several other drugs (Fig. 3). Drugs are reported in order of their individual SUCRAranking, which should be interpreted carefully because the precision of effects is low for most of the comparisons and because there was significant inconsistency (see paragraph Consistency of the network below). The results of pairwise meta-analysis are shown in the supplement eAppendix 7. Agomelatine, duloxetine, imipramine, quetiapine and vortioxetine were associated with higher response rates compared to placebo (RRs 1.53, 1.81, 1.71, 2.09, 1.49).

95% confidence intervals for the results of this and all other outcomes are presented in the respective tables due to space limitations.

3.3. Remission

Quetiapine, mirtazapine and duloxetine were associated with significantly more patients in remission compared to placebo (mean RRs 2.38, 1.90, 1.52). In terms of comparisons between drugs quetiapine was associated with significantly more frequent remission compared to duloxetine, vortioxetine, sertraline, citalopram, amitriptyline, bupropion, escitalopram, nortriptyline, venlafaxine, fluoxetine and tianeptine (RRs 1.57, 1.76, 2.00, 2.01, 2.03, 2.09, 2.50, 2.84, 2.91, 3.27, 5.68). Venlafaxine, fluoxetine and tianeptine were associated with significantly lower remission rates compared to many other drugs (Fig. 3).

3.4. Depressive symptoms

In NMA, only escitalopram showed significant higher reduction of depressive symptoms compared to placebo (mean SMD -0.81) (eTab1). Inconsistency was significant (see consistency of the network below). In pairwise meta-analyses agomelatine, duloxetine, escitalopram, imipramine, quetiapine, tianeptine and vortioxetine were associated with higher reduction of depressive symptoms in comparison to placebo (SMD's -0.36, -0.38, -1.08, -0.52, -0.88, -0.54 and -0.36) (eAppendix7).

3.5. Total dropouts

Fluoxetine and amitriptyline were associated with significantly more dropouts compared to placebo (mean RRs 1.49 and 1.81). Agomelatine showed significantly fewer dropouts compared to citalopram, paroxetine, fluoxetine, mianserin, sertraline, venlafaxine, fluvoxamine, amitriptyline, nortriptyline, maprotiline, lofepramine. Furthermore there were significantly more dropouts in duloxetine treated patients compared to amitriptyline (RR 1.94) (eTab2).

3.6. Dropouts due to inefficacy

Quetiapine and duloxetine were associated with significantly fewer dropouts due to inefficacy compared to placebo (mean RRs 0.09, 0.25) and bupropion (RRs 0.08, 0.23) (eTab3).

3.7. Dropouts due to adverse events

Duloxetine, escitalopram, sertraline, fluoxetine, paroxetine, quetiapine, amitriptyline, mianserin, venlafaxine and nortriptyline were associated with significantly more dropouts due to adverse events compared to placebo (mean RRs 1.68, 2.07, 2.22, 2.53, 2.62, 2.76, 2.81, 3.05, 3.27, 3.68) and bupropion (RRs 2.22, 2.73, 2.93, 3.34, 3.46, 3.64, 3.71, 4.03, 4.05, 4.86). (eTab4).

3.8. Quality of life and social functioning

Quetiapine was associated with significant increase in quality of life compared to placebo (mean SMD 0.47). Quetiapine

Pharmacological treatr							
Study	Study	Mean doses	Trial	Minimum	Mean	Diagnosis	Study design
	groups/number of participants	(Range) (mg/days)	duration (weeks)	age	age		
Allard et al. (2004)	Venlafaxine:	V: 116	8/22	64	73,1	DSM-IV major	DB-RCT
	n = 76	(75-150)				depression	
	Citalopram:	C: 26					
	n = 75	(20-30)					
Anon (2003)	Nortriptyline:	N: 62,5	26	65	70,83	DSM-IV unipolar	SB-RCT
	n = 34	(50-100)				major	
	Venlafaxine:	V: 251,47				depression	
	n = 34	(225-300)					
Bocksberger et al.	Fluvoxamine:	F: 172	4	65	74,45	DSM-III major	DB-RCT
(1993)	n = 20	(100-200)				depressive	
	Moclobemide:	M: 433				episode	
\mathbf{D} where $\mathbf{r} = \mathbf{r} + \mathbf{r} + \mathbf{r}$	n = 20	(300-450) T: 21 25	27	70	70 50		
Brion et al. (1996)	Tianeptine: n = 209	T: 31,25 (25-37,5)	26	70	78,53	DSM-III-R depression	DB-RCT
	Mianserin:	(23-37,3) M: 30				majeure	
	n = 106	M. 50				majcure	
Cassano et al. (2002)	Fluoxetine:	F: 20-66	6/20	65	75,24	ICD-10 depression	DB-RCT
,	n = 119	P: 20-40			,	(paragraphs	
	Paroxetine:					F32, F32.1 and	
	n = 123					F322	
Chen et al. (2011)	Escitalopram:	E: 10	8	65	68,9	DSM-IV major	DB-RCT
	n = 29					depression	
	Placebo $n = 26$						
Cohn et al. (1990)	Sertraline:	S: 116	8	63	70,33	DSM-III major	DB-RCT
	n = 161	(50-200)				depression or	
	Amitriptyline:	A: 88				bipolar disorder	
Dorman (1002)	n = 80	(50-150)	6	65			DB-RCT
Dorman (1992)	Mianserin: n=28	M: 60 P: 30	0	60	-	DSM-III unipolar depression	DD-RC1
	Paroxetine:	1.50				depression	
	n = 29						
EUCTR-001,829-33-FR	Placebo:	D: 60	12/25	65	72,89	DSM-IV-TR Major	DB-RCT
2008	n = 121				,	Depressive	
	Duloxetine:					Disorder	
	n = 249						
EUCTR-003,821-25-DK	Placebo: <i>n</i> = -	E: 10	12	65	70,3	ICD-10 depressive	DB-RCT
2005	Escitalopram:					single episode,	
	n = 99					depressive	
						recurrent	
						episode or	
						organic	
						depressive episode	
EUCTR-005,612-26-SK	Escitalopram:	E: 10	8	65	70,44	DSM-IV-T Major	DB-RCT
2013	n = 99	T: 25-50	Ŭ	00	, , , , , ,	Depressive	22 101
	Placebo:					Episode	
	n = 107						
	Tianeptine:						
	n = 105						
Finkel et al. (1999b)	Fluoxetine:	F: 28,5	12	70	74,44	DSM-III-R major	DB-RCT
	n = 33	(20-40)				depression	
	Sertraline:	S: 72,6					
	n = 42	(50-100)					
						(continue	ed on next page)

Table 1Study characteristics of included studies.

Pharmacological treat	licitos							
Study	Study groups/number of participants	Mean doses (Range) (mg/days)	Trial duration (weeks)	Minimum age	Mean age	Diagnosis	Study desigr	
Finkel et al. (1999a)	Sertraline: n = 39 Nortriptyline: n = 37	S: 102 (50-150) N: - (25-100)	12	70	74,49	DSM-III-R major depression	DB-RCT	
Geretsegger et al. (1995)	Paroxetine: n = 44 Amitriptyline: n = 47	P: 20-30 A: 100-150	6	65	71,15	DSM-III major depression	DB-RCT	
GlaxoSmithKline (1991a)	Dothiepin: n = 67 Paroxetine: n = 67	D: 75 P: 20	6	65	75,85 DSM-III-R m depressiv episode		DB-RcT	
GlaxoSmithKline (1991b)	Paroxetine: n = 6 Clomipramine: n = 5	P: 20-40 C: 25-100	14	65	5 83,2 DSM-III n depres episod		DB-RCT	
GlaxoSmithKline (1993)	Paroxetine: n = 57 Lofepramine: n = 49	P: 20-30 L: 70-320	8	65	75,27	DSM-III-R major depressive episode	DB-RCT	
Guelfi et al. (1999)	n = 49 Tianeptine: n = 115 Fluoxetine: n = 122	T: 25-37,5 F: 20	12	65	77,56	DSM-III-R major depressive episode	DB-RCT	
Heun et al. (2013)	Placebo: $n = 71$ Agomelatine: n = 151	A: 25 50	8	65	71,84	DSM-IV-TR moderate to severe episode of	DB-RCT	
Hewett et al. (2010)	Placebo: n = 208 Bupropion: n = 212	B: 179 (150-300)	10	65	71,10	recurrent MDD DSM-IV MDD	DB-RCT	
Hutchinson et al. (1992)	Amitriptyline: n = 32 Paroxetine: n = 58	A: 100 P: 30	6	65	71,82	DSM-III major depressive disorder	DB-RCT	
Jansen et al. (2003)	Nortriptyline/ paroxetine	N: 25-72 P: 10-20	4	71	82	DSM-IV with major depressive or dysthymic disorders	DB-RCT	
Karlsson et al. (2000)	Citalopram: n = 163 Mianserin: n = 173	C: 28 (20-40) M: 40 (30-60)	12	64	75,17	DSM-III-R major depression	DB-RCT	
Kasper et al. (2005)	Fluoxetine: n = 164 Placebo: n = 180 Escitalopram: n = 174	F: 20 E: 10	8	65	75	DSM-IV MDD	DB-RCT	
						(continue	d on next page	

Table 1 (continued)

Table 1 (continued)

Study						
groups/number of participants	Mean doses (Range) (mg/days)	Trial duration (weeks)	Minimum age	Mean age	Diagnosis	Study desigr
Placebo: n = 172 Quetiapine:	Q: 158,7 (50-300)	9	66	71,25	DSM-IV single or recurrent MDD	DB-RCT
lmipramine: n = 109 Reboxetine:	l: 50-100 R: 4-6	8	65	74,15	DSM-III-R MDD	DB-RCT
Duloxetine: n = 151 Vortioxetine: n = 156 Placebo:	D: 60 V: 5	8	65	70,57	DSM-IV MDD	DB-RCT
Citalopram: n = 179 Amitriptyline:	C: 24 (20-40) A: 57 (50-100)	8	65	73,76	DSM-III-R major depression	DB-RCT
Dothiepin: n = 48 Venlafaxine:	D: 50-150 V: 50-150	6	64	74	DSM-III-R major depression	DB-RCT
Doxepin: $n = 19$ Trimipramine: n = 18	D: 138 (100-200) T: 144 (100-200)	5	-	69,38	DSM-III Major Depressive Episode	DB-RCT
Fluoxetine: n = 33 Sertraline:	F: 20-40 S: 50-100	12	70	74,4	DSM-III-R major depressive disorder	DB-RCT
Mianserin: n=25 Fluvoxamine:	M: 60 (40-80) F: 170 (100-200)	6	66	76,5	DSM-III major depressive episode	DB-RCT
Fluvoxamine: n=26 Dothiepin:	F: 157 (100-200) D: 159	6	61	74	DSM-III major depressive episode	DB-RCT
Placebo: n = 104 Duloxetine:	D: 60	8	65	72,86	DSM-IV recurrent major depressive dicorder	DB-RCT
Duloxetine: n=249 Placebo:	D: 60	12	65	73,04	DSM-IV-TR Major Depressive Disorder	DB-RCT
Citalopram: n = 84 Placebo: $n = 91$	C: 10-40	8	75	79,59	DSM-IV unipolar depression, single or recurrent, nonpsychotic	DB-RCT ed on next page
	of participants Placebo: n = 172 Quetiapine: n = 166 Imipramine: n = 109 Reboxetine: n = 109 Duloxetine: n = 151 Vortioxetine: n = 156 Placebo: n = 145 Citalopram: n = 179 Amitriptyline: n = 186 Dothiepin: n = 48 Venlafaxine: n = 44 Doxepin: $n = 19$ Trimipramine: n = 18 Escitalopram/ Placebo Fluoxetine: n = 33 Sertraline: n = 42 Mianserin: n = 25 Fluvoxamine: n = 25 Fluvoxamine: n = 26 Dothiepin: n = 26 Placebo: n = 104 Duloxetine: n = 249 Placebo: n = 121 Citalopram: n = 84	of participants (mg/days) Placebo: Q: 158,7 $n = 172$ (50-300) Quetiapine: $n = 166$ Imipramine: I: 50-100 $n = 109$ R: 4-6 Reboxetine: $n = 109$ Duloxetine: D: 60 $n = 151$ V: 5 Vortioxetine: $n = 156$ Placebo: $n = 145$ Citalopram: C: 24 $n = 179$ (20-40) Amitriptyline: A: 57 $n = 186$ (50-100) Dothiepin: D: 50-150 $n = 48$ V: 50-150 Venlafaxine: $n = 44$ Doxepin: $n = 19$ D: 138 Trimipramine: (100-200) $n = 33$ S: 50-100 Sertraline: $n = 42$ Mianserin: M: 60 $n = 25$ (40-80) Fluvoxamine: F: 157 $n = 25$ (100-200) Sertraline: $n = 25$ $n = 26$ (100-200) <td>of participants(mg/days)(weeks)Placebo:Q: 158,79$n = 172$(50-300)Quetiapine:$n = 166$Imipramine:I: 50-1008$n = 109$R: 4-6Reboxetine:$n = 109$Duloxetine:D: 608$n = 109$V: 5Vortioxetine:$n = 151$$n = 156$Placebo:$n = 145$Citalopram:Citalopram:C: 248$n = 179$(20-40)Amitriptyline:A: 57$n = 186$(50-100)Dothiepin:D: 50-150$n = 44$Doxepin: $n = 19$Doxepin: $n = 19$D: 138Trimipramine:(100-200)$n = 18$T: 144(100-200)Escitalopram/PlaceboFluoxetine:$r = 42$Mianserin:Mianserin:M: 60$n = 25$(100-200)Fluvoxamine:F: 170$n = 25$(100-200)Fluvoxamine:F: 157$n = 26$(100-200)Placebo:D: 60$n = 104$Duloxetine:$n = 207$D: 60Placebo:n = 121Citalopram:C: 10-40$n = 84$N</td> <td>of participants(mg/days)(weeks)Placebo:Q: 158,7966$n = 172$(50-300)Quetiapine:$n = 166$Imipramine:I: 50-100865Imipramine:I: 50-100865$n = 109$R: 4-6Reboxetine:$n = 109$Duloxetine:D: 60865$n = 151$V: 5Vortioxetine:$n = 156$Placebo:$n = 145$Citalopram:C: 24865$n = 145$Citalopram:C: 248Citalopram:C: 24865$n = 145$Citalopram:C: 248Citalopram:C: 24865$n = 145$Citalopram:C: 248Vortioxetine:$n = 145$Citalopram:$n = 145$Dothiepin:D: 50-150664$n = 44$Doxepin: $n = 19$D: 1385Doxepin: $n = 19$D: 1385-Trimipramine:(100-200)Escitalopram/PlaceboFluoxatine:$r = 25$(40-80)Fluoxatine:F: 170$n = 25$(100-200)Fluoxatine:F: 157661$n = 26$(100-200)Fluoxatine:$n = 26$$n = 207$Duloxetine:D: 60865$n = 104$Duloxetine:$n = 24$Placebo:D: 601265$n = 249$Placebo:$n = 121$Citalopram:C: 10-40875<td>of participants(mg/days)(weeks)Placebo:Q: 158,796671,25$n = 172$(50-300)Quetiapine:11$n = 166$Inipramine:I: 50-10086574,15$n = 109$R: 4-686570,571$n = 109$R: 4-686570,57$p = 109$Duloxetine:Di 6086570,57$n = 151$V: 5Vortioxetine:$n = 135$1Placebo:$n = 145$Citalopram:C: 2486573,76$n = 179$(20-40)Amitriptyline:A: 57$n = 179$20-400)Amitriptyline:A: 57$n = 186$50-100)56Dothiepin:D: 50-15066474$n = 48$Doxepin: $n = 19$D: 1385-69,38Trimipramine:(100-200)$n = 18$T: 144$(100-200)$Escitalopram/PlaceboFi 20-40127074,4$n = 33$S: 50-100Sertraline:$n = 25$$(40-80)$Fluoxamine:F: 170$n = 25$$(100-200)$Furvoxamine:F: 170$n = 25$(100-200)Fluoxamine:F: 170$n = 26$$n = 26$(100-200)Placebo:D: 6086572,86$n = 24$Duloxetine:$n = 26$$(100-200)$Placebo:$n = 24$Placebo:D: 60126573,04$n = 249$Placebo:<td>of participants (mg/days) (weeks) Placebo: Q: 158,7 9 66 71,25 DSM-IV single or recurrent MDD Quetiapine: $n = 106$ Imigramine: 1: 50 100 8 65 74,15 DSM-III-R MDD $n = 109$ R: 4-6 8 65 74,15 DSM-III-R MDD $n = 109$ Duloxetine: D: 60 8 65 70,57 DSM-IV MDD $n = 151$ V: 5 V: 5 V: 5 V: 5 V: 5 V: 5 Vortioxetine: $n = 156$ Flacebo: $n = 179$ (20.40) Amitriptyline: A: 57 $n = 178$ $n = 145$ (50.100) Dothiepin: D: 50-150 6 64 74 DSM-III-R major $n = 48$ V: 50-150 V: 6 V: 60-160 Depressive Episode Trimipramine: (100-200) E DSM-III Major Depressive Episode $n = 18$ T: 144 E E E E E E E</td></td></td>	of participants(mg/days)(weeks)Placebo:Q: 158,79 $n = 172$ (50-300)Quetiapine: $n = 166$ Imipramine:I: 50-1008 $n = 109$ R: 4-6Reboxetine: $n = 109$ Duloxetine:D: 608 $n = 109$ V: 5Vortioxetine: $n = 151$ $n = 156$ Placebo: $n = 145$ Citalopram:Citalopram:C: 248 $n = 179$ (20-40)Amitriptyline:A: 57 $n = 186$ (50-100)Dothiepin:D: 50-150 $n = 44$ Doxepin: $n = 19$ Doxepin: $n = 19$ D: 138Trimipramine:(100-200) $n = 18$ T: 144(100-200)Escitalopram/PlaceboFluoxetine: $r = 42$ Mianserin:Mianserin:M: 60 $n = 25$ (100-200)Fluvoxamine:F: 170 $n = 25$ (100-200)Fluvoxamine:F: 157 $n = 26$ (100-200)Placebo:D: 60 $n = 104$ Duloxetine: $n = 207$ D: 60Placebo:n = 121Citalopram:C: 10-40 $n = 84$ N	of participants(mg/days)(weeks)Placebo:Q: 158,7966 $n = 172$ (50-300)Quetiapine: $n = 166$ Imipramine:I: 50-100865Imipramine:I: 50-100865 $n = 109$ R: 4-6Reboxetine: $n = 109$ Duloxetine:D: 60865 $n = 151$ V: 5Vortioxetine: $n = 156$ Placebo: $n = 145$ Citalopram:C: 24865 $n = 145$ Citalopram:C: 248Citalopram:C: 24865 $n = 145$ Citalopram:C: 248Citalopram:C: 24865 $n = 145$ Citalopram:C: 248Vortioxetine: $n = 145$ Citalopram: $n = 145$ Dothiepin:D: 50-150664 $n = 44$ Doxepin: $n = 19$ D: 1385Doxepin: $n = 19$ D: 1385-Trimipramine:(100-200)Escitalopram/PlaceboFluoxatine: $r = 25$ (40-80)Fluoxatine:F: 170 $n = 25$ (100-200)Fluoxatine:F: 157661 $n = 26$ (100-200)Fluoxatine: $n = 26$ $n = 207$ Duloxetine:D: 60865 $n = 104$ Duloxetine: $n = 24$ Placebo:D: 601265 $n = 249$ Placebo: $n = 121$ Citalopram:C: 10-40875 <td>of participants(mg/days)(weeks)Placebo:Q: 158,796671,25$n = 172$(50-300)Quetiapine:11$n = 166$Inipramine:I: 50-10086574,15$n = 109$R: 4-686570,571$n = 109$R: 4-686570,57$p = 109$Duloxetine:Di 6086570,57$n = 151$V: 5Vortioxetine:$n = 135$1Placebo:$n = 145$Citalopram:C: 2486573,76$n = 179$(20-40)Amitriptyline:A: 57$n = 179$20-400)Amitriptyline:A: 57$n = 186$50-100)56Dothiepin:D: 50-15066474$n = 48$Doxepin: $n = 19$D: 1385-69,38Trimipramine:(100-200)$n = 18$T: 144$(100-200)$Escitalopram/PlaceboFi 20-40127074,4$n = 33$S: 50-100Sertraline:$n = 25$$(40-80)$Fluoxamine:F: 170$n = 25$$(100-200)$Furvoxamine:F: 170$n = 25$(100-200)Fluoxamine:F: 170$n = 26$$n = 26$(100-200)Placebo:D: 6086572,86$n = 24$Duloxetine:$n = 26$$(100-200)$Placebo:$n = 24$Placebo:D: 60126573,04$n = 249$Placebo:<td>of participants (mg/days) (weeks) Placebo: Q: 158,7 9 66 71,25 DSM-IV single or recurrent MDD Quetiapine: $n = 106$ Imigramine: 1: 50 100 8 65 74,15 DSM-III-R MDD $n = 109$ R: 4-6 8 65 74,15 DSM-III-R MDD $n = 109$ Duloxetine: D: 60 8 65 70,57 DSM-IV MDD $n = 151$ V: 5 V: 5 V: 5 V: 5 V: 5 V: 5 Vortioxetine: $n = 156$ Flacebo: $n = 179$ (20.40) Amitriptyline: A: 57 $n = 178$ $n = 145$ (50.100) Dothiepin: D: 50-150 6 64 74 DSM-III-R major $n = 48$ V: 50-150 V: 6 V: 60-160 Depressive Episode Trimipramine: (100-200) E DSM-III Major Depressive Episode $n = 18$ T: 144 E E E E E E E</td></td>	of participants(mg/days)(weeks)Placebo:Q: 158,796671,25 $n = 172$ (50-300)Quetiapine:11 $n = 166$ Inipramine:I: 50-10086574,15 $n = 109$ R: 4-686570,571 $n = 109$ R: 4-686570,57 $p = 109$ Duloxetine:Di 6086570,57 $n = 151$ V: 5Vortioxetine: $n = 135$ 1Placebo: $n = 145$ Citalopram:C: 2486573,76 $n = 179$ (20-40)Amitriptyline:A: 57 $n = 179$ 20-400)Amitriptyline:A: 57 $n = 186$ 50-100)56Dothiepin:D: 50-15066474 $n = 48$ Doxepin: $n = 19$ D: 1385-69,38Trimipramine:(100-200) $n = 18$ T: 144 $(100-200)$ Escitalopram/PlaceboFi 20-40127074,4 $n = 33$ S: 50-100Sertraline: $n = 25$ $(40-80)$ Fluoxamine:F: 170 $n = 25$ $(100-200)$ Furvoxamine:F: 170 $n = 25$ (100-200)Fluoxamine:F: 170 $n = 26$ $n = 26$ (100-200)Placebo:D: 6086572,86 $n = 24$ Duloxetine: $n = 26$ $(100-200)$ Placebo: $n = 24$ Placebo:D: 60126573,04 $n = 249$ Placebo: <td>of participants (mg/days) (weeks) Placebo: Q: 158,7 9 66 71,25 DSM-IV single or recurrent MDD Quetiapine: $n = 106$ Imigramine: 1: 50 100 8 65 74,15 DSM-III-R MDD $n = 109$ R: 4-6 8 65 74,15 DSM-III-R MDD $n = 109$ Duloxetine: D: 60 8 65 70,57 DSM-IV MDD $n = 151$ V: 5 V: 5 V: 5 V: 5 V: 5 V: 5 Vortioxetine: $n = 156$ Flacebo: $n = 179$ (20.40) Amitriptyline: A: 57 $n = 178$ $n = 145$ (50.100) Dothiepin: D: 50-150 6 64 74 DSM-III-R major $n = 48$ V: 50-150 V: 6 V: 60-160 Depressive Episode Trimipramine: (100-200) E DSM-III Major Depressive Episode $n = 18$ T: 144 E E E E E E E</td>	of participants (mg/days) (weeks) Placebo: Q: 158,7 9 66 71,25 DSM-IV single or recurrent MDD Quetiapine: $n = 106$ Imigramine: 1: 50 100 8 65 74,15 DSM-III-R MDD $n = 109$ R: 4-6 8 65 74,15 DSM-III-R MDD $n = 109$ Duloxetine: D: 60 8 65 70,57 DSM-IV MDD $n = 151$ V: 5 V: 5 V: 5 V: 5 V: 5 V: 5 Vortioxetine: $n = 156$ Flacebo: $n = 179$ (20.40) Amitriptyline: A: 57 $n = 178$ $n = 145$ (50.100) Dothiepin: D: 50-150 6 64 74 DSM-III-R major $n = 48$ V: 50-150 V: 6 V: 60-160 Depressive Episode Trimipramine: (100-200) E DSM-III Major Depressive Episode $n = 18$ T: 144 E E E E E E E

Pharmacological treatr			T • 1			2	<u></u>
Study	Study groups/number of participants	Mean doses (Range) (mg/days)	Trial duration (weeks)	Minimum age	Mean age	Diagnosis	Study design
Schatzberg et al. (2002)	Mirtazapine: n = 128 Paroxetine: n = 126	M: 34 (15-45) P: 34 (20-40)	8	65	71,85	DSM-IV single or recurrent major depressive episode	DB-RCT
Schatzberg and Roose (2006)	Venlafaxine: n = 104 Placebo: $n = 96$ Fluoxetine: n = 100	V: 225 (75-225) F: - (20-60)	8	65	71	DSM-IV unipolar depression (single or recurrent, nonpsychotic)	DB-RCT
Schifano et al. (1990)	Mianserin: n = 25 Maprotiline: n = 23	Mi: 67,6-90 Ma: 112,5-150	4	65	75,41	DSM-III a major depressive episode	DB-RCT
Schone and Ludwig (1993)	Fluoxetine: n = 52 Paroxetine: n = 54	F: 20-60 P: 20-40	6	61	74,01	DSM-III-R current episode of major depression	DB-RCT
Schweizer et al. (1998)	Imipramine: n = 60 Buspirone: n = 57	l: 89 (25-150) B: 38 (10-60)	8	65	72	DSM-III-R unipolar major depression	DB-RCT
Smeraldi et al. (1997)	Venlafaxine: n = 55 Clomipramine: n = 58 Trazodone:	V: 75-150 C: 50-100 T: 150-300	6	65	71	DSM-III-R major depression	DB-RCT
Study 032a	Reboxetine: n = 24 Placebo: $n = 26$	R: 4-6	8	63	79,96	DSM-III-R Major Depressive Disorder not accompanied by psychotic features	DB-RCT
Tignol et al. (1998)	n = 57 Placebo: $n = 60$ Placebo: $n = 60$ Venlafaxine: n = 55 Clomipramine: n = 58 Trazodone: n = 57 a Reboxetine: n = 24 Placebo: $n = 26$ al. (1998) Imipramine: n = 107 Milnacipran: n = 112 Tracological treatments Study		8	65	74,10	DSM-III-R MDE with or without melancholia and without psychotic features	DB-RCT
Non-pharmacological t	reatments						
Study	Study groups/number of participants	Trial duration (weeks)	Minimum Age	Mean Age	Diagnos	is	Study desig
Ahmadpanah et al. (2017)	Control (leisure activities): n = 17 Detached mindfulness condition: n = 19	ities): Episode 7 ched fulness ition:				· ·	SB-RCT

Table 1 (continued)

Non-pharmacological tre	eatments					
Study	Study groups/number of participants	Trial duration (weeks)	Minimum Age	Mean Age	Diagnosis	Study design
*ACTRN12616001412426 (2016)	Treatment as Usual/behavioural activation	12	65	-	DSM-V Major Depressive Episode	SB-RCT
Åzar et al. (2010)	enhanced specialty referral model/integrated care model	-	65	-	DSM-IV major depression	DB-RC1
Bosanquet et al. (2017)	Treatment as Usual: $n = 236$ Collaborative care: $n = 249$	16	64	72,16	DSM-IV Major Depressive Disorder	OL-RCT
Ekkers et al. (2011)	Competitive Memory Training: $n = 53$ Treatment as Usual: $n = 40$	7	65	72,70	DSM-IV-TR major depressive disorder	SB-RCT
Klug et al. (2010)	Treatment as Usual: $n = 30$ Geriatric home treatment group: $n = 30$	12/52	64	74,9	ICD-10 major depression	OL-RC
Serfaty et al. (2009)	Talking Control: n = 67 Treatment as Usual: $n = 67$ Cognitive Behavioral Therapy: $n = 70$	16/43	65	74,07	DSM-IV major depression	SB-RCT
*NCT01908673 (August)	Automatic Self Transcending Meditation/ HRV biofeedback					

 Table 1
 Study characteristics of included studies.

was also associated with significantly better quality of life compared to citalopram, duloxetine and bupropion (mean SMDs 0.54, 0.33, 0.31) (eTab5). Only bupropion showed significant improvement in social functioning compared to placebo (SMD 0.26) (eTab6).

3.9. Anticholinergic side-effects

Quetiapine, dothiepin, duloxetine, reboxetine, mirtazapine, amitriptyline and imipramine associated with more anticholinergic side-effects compared to placebo (mean RRs 1.96, 2.63, 3.02, 3.36, 3.56, 3.65, 3.87) Fig. 4a and compared with tianeptine, citalopram and fluoxetine. Escitalopram and vortioxetine were better compared to all interventions mentioned at the beginning of this section, with the exception of dothiepine. Duloxetine, reboxetine, mirtazapine, amitriptyline and imipramine were associated with significantly more anticholinergic side-effects compared to several other drugs (eTab7). Furthermore fluoxetine was associated with less side-effects compared to venlafaxine and quetiapine (RRs 0.52 and 0.43), sertraline with less than nortriptyline (RR 0.55) and milnacipran with less than imipramine (RR 0.48). For separate results of specific anticholinergic events, see eAppendix6-7.

3.10. Anxiety symptoms

There were no significant differences between any intervention and placebo. Venlafaxine was associated with significantly less anxiety compared to fluoxetine and paroxetine (mean RRs 0.20 and 0.11) (eTab8).

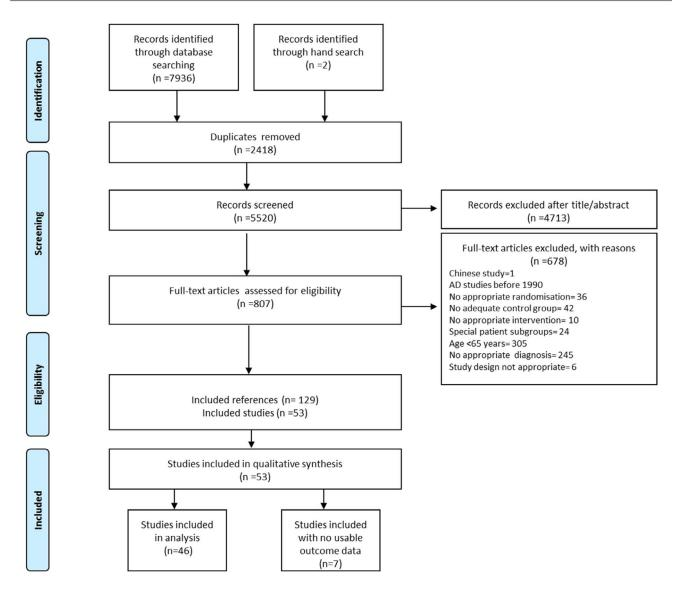


Fig. 1 Prisma flow-chart for study selection.

3.11. Diarrhoea

Milnacipran and imipramine were associated with significantly fewer patients with diarrhoea than placebo (mean RRs 0.02, 0.05) Fig. 4j, and duloxetine was associated with more patients with diarrhoea compared to placebo (RR 2.31). Milnacipran was associated with less diarrhoea compared to most of the other antidepressants and quetiapine. Lofepramine, imipramine, tianeptine, mirtazapine and paroxetine were associated with significantly fewer patients with diarrhoea compared to citalopram, duloxetine and agomelatine. Finally imipramine was associated with less diarrhoea compared to fluoxetine (RR 0.05) (eTab10).

3.12. Dizziness

Duloxetine, venlafaxine and imipramine were associated with significantly more dizziness compared to placebo (mean RRs 1.81, 2.69 and 2.86) Fig. 4f, and tianeptine was associated with fewer events compared to placebo (RR 0.27). Tianeptine was associated with significantly less dizziness compared to quetiapine and most of the other antidepressants. Imipramine and venlafaxine were associated with significantly more dizziness compared to some other antidepressants (eTab11).

3.13. Dyspeptic signs and symptoms

Imipramine was associated with significantly fewer patients with dyspeptic signs compared to placebo Fig 4i, fluoxetine and citalopram (RRs 0.39, 0.24, 0.12) (eTab13).

3.14. Hyperhidrosis

Imipramine, duloxetine, reboxetine and venlafaxine were associated with significantly more hyperhidrosis compared to placebo (mean RRs 4.00, 3.84, 5.71, 10.15)

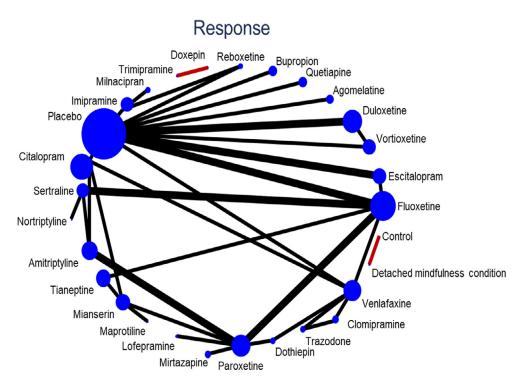


Fig. 2 Network plot for the primary outcome.

The size of the nodes corresponds to the number of trials that study the treatments. The (directly) comparable treatments are linked with a line. The thickness of the line corresponds to the inverse variance of the number of direct comparisons.

Quetiapine	Ouetiapine	1.26	1.42	1.52	<u>1.57</u>	1.70	<u>1.76</u>	1.84	2.00	<u>2.01</u>	2.11	2.03	2.09	2.20	2.33	2.38	2.50	2.84	2.91	<u>3.27</u>	<u>5.68</u>			
1.14		(0.63,2.51)	(0.61,3.31)	(0.78,2.97) 1.21	(1.07.2.32) 1.25	(0.94,3.07) 1.35	(1.11.2.80) 1.40	(0.90,3.74) 1.46	(1.21.3.30) 1.59	(1.31.3.11) 1.60	(0.44,10.05) 1.68	(1.28.3.23) 1.62	(1.40.3.12) 1.66	(0.48,10.17) 1.75	(0.47,11.59) 1.86	(1.76.3.23) 1.90	(1.69.3.69) 1.99	(1.13.7.15) 2.26	(1.85.4.56) 2.31	(2.22,4.83) 2.61	(3.35.9.62) 4.52			
(0.64,2.02)		Mirtazapine	(0.41,3.09)	(0.75,1.95)	(0.64,2.44)	(0.94,1.93)	(0.69,2.86)	(0.86,2.49)	(0.87,2.90)	(0.90,2.87)	(0.32,8.76)	(0.92,2.84)	(0.85,3.27)	(0.34,8.89)		(1.02,3.53)	(1.03,3.82)	(0.85,6.03)	(1.24,4.33) 2.05	(1.40,4.85)	(2.21,9.24)			
1.36 (0.64,2.92)	1.20 (0.59,2.43)	Mirtazapine	Agomelatine	1.07 (0.40,2.88)	1.11 (0.49,2.53)	1.20 (0.47,3.06)		1.30 (0.47,3.58)	1.41 (0.58,3.41)	1.42 (0.61,3.31)	1.49 (0.27,8.32)		(0.64,3.38)	1.55 (0.28,8.45)	1.64 (0.28,9.56)	1.68 (0.76,3.70)	1.76 (0.77,4.02)	(0.62,6.49)		2.31 (1.01,5.27)	4.00 (1.63.9.83)			
1.35	1.18	0.99	Imipramine	Dothiepin	1.04	1.12	1.16	1.21	1.32	1.33	1.39	1.34	1.38	1.45	1.54	1.57	1.64	1.87	<u>1.92</u>	2.16	<u>3.74</u>			
(0.69,2.66)	(0.64,2.20)	(0.44,2.21)	1.01		(0.54,1.98)	(0.82,1.53)	(0.58,2.32)	(0.73,2.00)	(0.74,2.34)	(0.76,2.31)	(0.27,7.19)	(0.78,2.29)	(0.72,2.65)	(0.29,7.29)	(0.28,8.28) 1.48	(0.86,2.85)	(0.88,3.09)	(0.71,4.92)	(1.05.3.50) 1.85	(1.19.3.92) 2.08	(1.87.7.49) 3.61			
(0.73,2.53)		(0.47,2.11)	(0.52,1.96)	Vortioxetine	Duloxetine	(0.61,1.89)	(0.82,1.54)	(0.59,2.32)	(0.79,2.03)	(0.86,1.90)	(0.28,6.32)	(0.85,1.98)	(0.93,1.90)	(0.31,6.40)	(0.30,7.30)	(1.19,1.93)	(1.12,2.24)	(0.73,4.46)	(1.22,2.79)	(1.48,2.94)	(2.20,5.92)			
1.37 (0.70,2.66)	1.20 (0.65,2.20)	1.00 (0.46,2.20)	1.01 (0.50,2.05)	1.00 (0.52,1.92)	Agomelatine	Paroxetine	1.04 (0.56,1.93)	1.08 (0.73,1.60)	1.18 (0.73,1.91)	1.19 (0.75,1.88)	1.24 (0.25,6.24)	1.20 (0.78,1.85)	1.23 (0.70,2.18)	1.30 (0.27,6.32)	1.37 (0.26,7.19)	1.40 (0.85,2.33)	1.47 (0.85,2.54)	1.68 (0.67,4.17)	1.71 (1.03,2.86)	<u>1.93</u> (1.16,3.20)	3.35 (1.80,6.21)			
1.35	1.18	0.99	1.00	0.99	0.99	Milnagingan		1.04	1.13	1.14	1.20	1.15	1.19	1.25	1.32	1.35	1.42	1.61	1.65	1.86	3.22			
(0.61,3.01)	(0.56,2.52)	· · · ·	(0.65,1.54)	(0.45,2.18)	(0.43,2.26)		Vortioxetine	(0.50,2.17)	(0.67,1.93)	(0.72,1.83)	(0.25,5.76)	(0.70,1.89)	(0.77,1.84)	(0.27,5.84)	(0.26,6.65)	(0.95,1.92)	(0.92,2.18) 1.36	(0.63,4.13)	(1.02.2.68) 1.58	(1.21.2.85) 1.78	(1.85.5.62) 3.09			
1.42 (0.66,3.06)	1.25 (0.61,2.55)	1.04 (0.43,2.53)	1.05 (0.69,1.61)	1.04 (0.49,2.22)	1.04 (0.47,2.30)	1.05 (0.57,1.93)	Reboxetine	Lofepramine	1.09 (0.58,2.02)	(0.60,2.00)	(0.22,6.03)	(0.62,1.99)	(0.57,2.27)	(0.23,6.12)	(0.23,6.94)	(0.68,2.46)	(0.69,2.66)	(0.57,4.17)	(0.83,3.02)		<u>3.02</u> (1.48,6.42)			
1.61	1.41	1.18	1.19	1.18	1.18	1.19	1.13	Paroxetine	Sertraline	1.01	1.06	1.02	1.05	1.10	1.17	1.19	1.25	1.42	1.46	1.64	2.84			
(0.87,3.00)	(0.81,2.46)	(0.76,1.83)	(0.61,2.34)	(0.65,2.16)	(0.61,2.27)	(0.54,2.65)	(0.52,2.45)	0.99			(0.22,5.14)	(0.82,1.27)	(0.65,1.69) 1.04	(0.23,5.21) 1.09	(0.23,5.93) 1.16	(0.80,1.78) 1.18	(0.79,1.97)	(0.66,3.08)	(0.99,2.14) 1.44	1.63	(1.64,4.92) 2.82			
(0.71,3.59)	(0.66,2.99)	(0.59,2.31)	(0.51,2.76)	(0.53, 2.60)	(0.51,2.69)	(0.46,3.06)	(0.44, 2.85)	(0.59, 1.66)	Lofepramine	Citalopram	(0.22,4.99)	(0.84,1.22)	(0.69,1.56)	(0.24,5.06)	(0.23,5.76)	(0.87,1.61)	(0.85,1.81)	(0.62,3.22)	(1.10,1.90)		(1.72,4.62)			
1.67 (0.85,3.26)	1.46 (0.79,2.69)	1.22 (0.67,2.23)	1.23 (0.60,2.52)	1.22 (0.63,2.35)	1.22 (0.61,2.46)	1.23 (0.54,2.84)	1.17 (0.52,2.62)	1.03 (0.68,1.56)	1.04 (0.54,2.02)	Dothiepin	Imipramine	0.96 (0.20,4.63)	0.99 (0.21,4.68)	1.04 (0.77,1.41)	1.10 (0.76,1.60)	1.13 (0.24,5.22)	1.18 (0.25,5.57)	1.35 (0.23,7.84)	1.38 (0.29,6.60)	1.55 (0.33,7.31)	2.69 (0.55,13.19)			
1.70 (0.92,3.16)	1.49 (0.86,2.60)	1.25 (0.59,2.63)	1.26 (0.65,2.44)	1.25 (0.68,2.28)	1.25 (0.65,2.39)	1.26 (0.57,2.77)	1.20 (0.56,2.54)	1.06 (0.58,1.93)	1.06 (0.48,2.36)	1.02 (0.53,1.97)	Bupropion	Amitriptyline	1.03 (0.67,1.59)	1.08 (0.23,5.05)	1.15 (0.23,5.75)	1.17 (0.83.1.66)	1.23 (0.82,1.85)	1.40 (0.63,3.12)	1.43 (1.03,1.98)	<u>1.61</u> (1.11.2.34)	2.79 (1.67,4.67)			
1.79	1.57	1.31	1.32	1.31	1.31	1.32	1.26	1.11	1.12	1.07	1.05	Amitriptyline		1.05	1.12	1.14	1.19	1.36	1.39	<u>1.57</u>	2.71			
(0.98,3.27)	(0.92,2.68)	(0.77,2.23)	(0.69,2.55) 1.33	(0.73,2.36) 1.32	(0.69,2.48)	(0.61,2.89) 1.33	(0.59,2.67) 1.26	(0.82,1.50)	(0.62,2.03)	(0.68,1.70) 1.08	(0.59,1.89) 1.05	1.00		× / /	(0.23,5.50) 1.06	(0.88,1.48)	(0.83,1.71)	(0.55,3.37)	(0.91,2.12)	1.49	(1.64.4.49) 2.58			
(0.97,3.31)	(0.91,2.72)		(0.69,2.57)	(0.72,2.39)	(0.69,2.51)	(0.60,2.92)	(0.59,2.68)	(0.74,1.68)	(0.58,2.17)	(0.64,1.81)	(0.58,1.91)	(0.70,1.43)	Sertraline	Reboxetine	(0.66,1.71)	(0.24,4.86)	(0.25,5.19)	(0.23,7.33)	(0.28,6.15)		(0.54,12.30)			
2.00 (1.09,3.67)	<u>1.76</u> (1.02.3.01)	1.47 (0.74,2.89)	1.48 (0.77,2.85)	1.47 (0.81,2.65)	1.47 (0.77,2.78)	1.48 (0.68,3.24)	1.41 (0.66,2.99)	1.24 (0.74,2.08)	1.25 (0.60,2.60)	1.20 (0.67,2.17)	1.18 (0.65,2.12)	1.12 (0.67,1.86)	1.12	Escitalopram	Milnacipran	1.02 (0.21.4.94)	1.07 (0.22,5.27)	1.22 (0.20,7.37)	1.25 (0.25,6.24)	1.40	2.43 (0.48.12.46)			
2.03	<u>1.78</u>	1.49	1.50	1.49	1.49	1.50	1.43	1.26	1.27	1.22	1.19	1.14	1.13	1.02	Venlafaxine		1.05	1.19	1.22	1.37	2.38			
(1.14,3.63)	(1.07,2.96)	· · ·	(0.80,2.82)	(0.85,2.62)	(0.81,2.75)	(0.70,3.22)	(0.69,2.96)	(0.84,1.89)	(0.66,2.45)	(0.81,1.84)	(0.68,2.09)	(0.77,1.68)	(0.73,1.75)	(0.62,1.67)		Placebo	(0.82,1.34)	(0.50,2.85)	(0.88,1.70)	(1.08,1.75) 1.31	(1.55,3.66)			
2.07 (1.17.3.64)	<u>1.81</u> (1.11.2.97)	1.51 (0.85,2.70)	1.53 (0.83,2.83)	1.52 (0.88,2.62)	1.51 (0.83,2.76)	1.53 (0.72,3.24)	1.45 (0.71,2.97)	1.28 (0.88,1.87)	1.29 (0.68,2.45)	1.24 (0.78,1.97)	1.21 (0.70,2.10)	1.15 (0.84,1.59)	1.15 (0.77,1.72)	1.03 (0.64,1.68)	1.02 (0.73,1.41)	Citalopram	Escitalopram	1.14 (0.46,2.79)	(0.78,1.73)		(1.45,3.58)			
(1.33.3.28)	$\frac{1.83}{(1.29,2.62)}$	1.53	1.55	1.54	1.53	1.55	1.47	1.30	1.31	1.26	1.23	1.17	1.17	1.04	1.03	1.01	Placebo	Nortriptyline	1.02 (0.43,2.43)	1.15	2.00 (0.77.5.16)			
2.20	1.93	(0.83,2.83)	(0.93,2.57) 1.63	(1.00,2.35)	(0.94,2.51)	(0.80,3.01) 1.63	(0.79,2.74)	(0.85,1.99) 1.36	(0.67,2.56)	(0.76,2.07)	(0.80,1.88)	(0.78,1.75)	(0.77,1.77)	(0.70,1.57)	(0.71,1.48) 1.08	(0.72,1.43)	1.05			1.13	1.95			
(1.06,4.54)	(0.99.3.77)	(0.77,3.37)	(0.76,3.49)	(0.79, 3.29)	(0.76,3.42)	(0.68, 3.91)	(0.66,3.61)	(0.75,2.47)	(0.63,3.02)	(0.72,2.40)		(0.68,2.21)	(0.66,2.27)	(0.57,2.13)	(0.70,1.67)	(0.62,1.83)	(0.59,1.86)	Clomipramine	Venlafaxine	(0.79,1.61)	(1.18,3.23)			
2.43 (1.30,4.54)	2.13 (1.22.3.73)	1.78 (0.94,3.37)	1.80 (0.93,3.50)	1.79 (0.97,3.28)	1.78 (0.93,3.43)	1.80 (0.82,3.97)	1.71 (0.81,3.63)	1.51 (0.95,2.39)	1.52 (0.76,3.04)	1.46 (0.85,2.51)	1.43 (0.78,2.62)	1.36 (0.88,2.09)	1.36 (0.85,2.17)	1.22 (0.70,2.10)	1.20 (0.77,1.86)	1.18 (0.83,1.66)	1.16 (0.76,1.79)	1.11 (0.60,2.06)	Mianserin	Fluoxetine	1.73 (1.21.2.47)			
2.62	2.30 (1.16.4.55)	1.92 (0.90.4.07)	1.94 (0.89.4.21)	1.92 (0.93.3.97)	1.92 (0.89.4.12)	1.94 (0.80,4.71)	1.84 (0.78.4.35)	1.62 (0.88,2.99)	1.64 (0.74,3.64)	1.57 (0.85,2.91)	1.54 (0.75.3.17)	1.46 (0.80,2.67)	1.46 (0.78.2.75)	1.31 (0.66.2.57)	1.29 (0.81.2.04)	1.27 (0.72.2.22)	1.25 (0.70.2.25)	1.19 (0.75,1.90)	1.08 (0.57.2.03)	Trazodone	Tianeptine			
2.48	2.17	1.82	1.83	1.82	1.81	1.83	1.74	1.54	1.55	1.49	1.46	1.38	1.38	1.24	1.22	1.20	1.18	1.13	1.02	0.95	Fluoxetine			
(1.44,4.25) 2.63	(1.37,3.46) 2.30	(1.03,3.21) 1.93	(1.02,3.31) 1.94	(1.08,3.06) 1.93	(1.02,3.23) 1.92	(0.88,3.80)	(0.87,3.48)	(1.07,2.21) 1.63	(0.82,2.92)	(0.93,2.37)	(0.87,2.45)	(0.98,1.96)	(1.00,1.91) 1.46	(0.82,1.88)	(0.86,1.73)	(0.86,1.66)	(0.88,1.60)	(0.64,1.97)	(0.69,1.50)	(0.53,1.69) 1.00	1.06			
(1.41.4.91)	(1.31.4.04)	(1.01.3.67)	(1.00.3.79)	(1.05.3.55)	(1.00.3.71)	(0.88,4.30)	(0.87,3.94)	2.23	(0.82,3.31)	(0.91,2.74)	(0.84,2.83)	(0.93,2.31)	(0.92,2.32) 2.00	(0.77,2.24)	(0.82,2.04)	(0.85,1.91)	(0.81,1.94)	(0.64,2.25)	(0.76,1.54)		(0.74, 1.51)	Tianeptine		
<u>3.59</u> (1.36.9.47)	<u>3.15</u> (1.24,7.98)	<u>2.63</u> (1.00,6.90)	2.66 (0.98,7.22)	2.64 (1.01.6.88)	(0.98, 7.09)	(0.90, 7.89)	(0.87, 7.32)	(0.95,5.25)	(0.83,6.11)	(0.87,5.38)	(0.81,5.50)	(0.87,4.61)	(0.95,4.24)	1.79 (0.72,4.45)	(0.74,4.21)	1.74 (0.74,4.07)	(0.73,4.05)	(0.62,4.32)	(0.61,3.58)	(0.51,3.66)	1.45 (0.64,3.28)	1.37 (0.57,3.30)	Nortriptyline	
3.84 (1.36.10.82)	3.37 (1.24.9.14)	2.81	2.84 (0.98,8,21)	2.82 (1.01.7.86)	2.81 (0.98,8.08)	2.84 (0.90,8.92)	2.70 (0.88,8,26)	2.38 (0.92,6.14)	2.40 (0.82,7.06)	2.30	2.25 (0.81.6.29)	2.14	2.14	1.92 (0.71.5.17)	1.89 (0.74,4.82)	1.86 (0.76,4.55)	1.83 (0.72,4.67)	1.75 (0.62,4.91)	1.58 (0.69,3.61)	1.47	1.55 (0.62,3,86)	1.46	1.07 (0.32,3.59)	Maprotiline
1.00,10,02	R + 44,7,14)	(0.77,1.79)	(0.00,0.21)	11.01,7.001	(0.00,0.00)	(0.00,0.02)	(02:0;00:0)	(0.74,0.(4)	(302,130)	(0100,019)	(0.01,0.27)	(0104,0140)	(0.00,0.04)	(wathat)	(317,4.02)	(000,000)	(0114)40()	10.04(7.71)	(0.02,0.01)	(water refut)	(504,5,00)	(0007,000)	(Suchaster)	

Fig. 3 Results of network meta-analysis - Response (red), Remission (blue).

The table shows the treatment effects for the primary outcome response (lower left portion) and the remission (upper right portion). Drugs are reported in order of their individual SUCRA- ranking, which should be interpreted carefully, because the precision of effects is low for most of the comparisons. Effects are expressed as risk ratios (RRs). Bold and underlined values are significant. Comparisons between treatments should be read from left to right, with the relevant estimate being in the common cell for the column-defining treatment and the row-defining treatment. For response, RRs > 1 indicate that the treatment specified in the row leads to more patients in remission than that in the column.

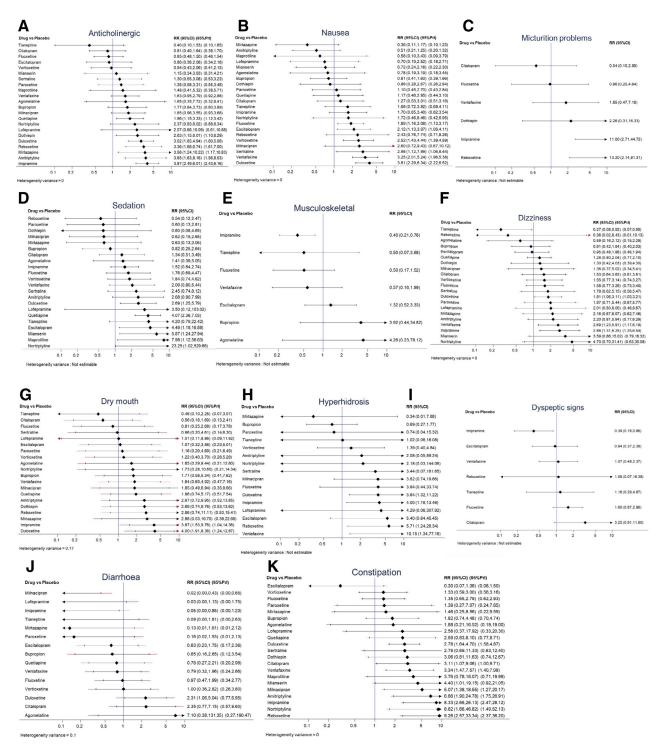


Fig. 4 Forest-plots of network meta-analyses for side-effects.

Fig. 4h and in comparison with bupropion (RR 5.82, 5.59, 8.32, 14.78). Mirtazapine was associated with less hyperhidrosis compared to fluoxetine and venlafaxine (RR 0.09 and 0.03). Paroxetine was associated with fewer hyperhidrosis compared to venlafaxine (RR 0.07), and vortioxetine with less compared to duloxetine (RR 0.36) (eTab14).

3.15. Insomnia

Maprotiline and mianserin were associated with significantly less insomnia compared to citalopram, imipramine, bupropion, escitalopram, venlafaxine and fluoxetine (mean RRs 0.32, 0.14, 0.13, 0.12, 0.12, 0.12 and 0,37, 0.16, 0.15, 0.14, 0.14, 0.13) (eTab15).

3.16. Micturition problems

Imipramine and reboxetine were associated with significantly more micturition problems compared to placebo Fig 4c (mean RRs 11.00, 13.20). Citalopram and fluoxetine caused significantly fewer problems compared to imipramine (RRs 0.05 and 0.09) and compared to reboxetine (RRs 0.04 and 0.07) (eTab 16).

3.17. Musculoskeletal and connective tissue pain and discomfort

Imipramine was associated with significantly fewer musculoskeletal side-effects compared to placebo Fig 4e, escitalopram and bupropion (mean RRs 0.40, 0.30, 0.10) (eTab17).

3.18. Nausea

Fluoxetine, escitalopram, vortioxetine, sertraline, venlafaxine and duloxetine were associated with more nausea compared to placebo (mean RRs 1.89, 2.12, 2.52, 2.98, 3.25, 3.81) Fig. 4b. Mirtazapine and amitriptyline were associated with less nausea compared to several other antidepressants. Vortioxetine, sertraline, venlafaxine and duloxetine were associated with significantly more nausea compared to some other antidepressants (eTab18).

3.19. Sedation

Duloxetine, escitalopram, quetiapine, mianserin, maprotiline and nortriptyline were associated with more sedation compared to placebo (mean RRs 2.69, 4.49, 4.07, 5.87, 7.98, 23.25) Fig. 4d. Reboxetine, paroxetine, milnacipran and mirtazapine were associated with significantly less sedation compared to some other drugs. Escitalopram, quetiapine, mianserin, maprotiline and nortriptyline were associated with significantly higher sedation compared to several drugs. Finally citalopram was associated with less sedation compared to amitriptyline (RR 0.50) (eTab19).

3.20. Tremor

There were no significant differences between any intervention and placebo. Mirtazapine was associated with significantly less tremor compared to paroxetine (mean RR 0.35) (eTab20).

3.21. Weight gain

There was no placebo-controlled trial reporting data about the mean change of weight gain. Amitriptyline showed significantly more weight gain compared to fluoxetine, nortriptyline and sertraline (mean SMDs -1.17, -0.71, -0.71) (eTab21).

3.22. Other side-effects

Overall we conducted pairwise meta-analyses for 116 adverse events. Due to limited word count we are not able to present them all in the main text. Therefore, results are presented in eAppendix13. Only few significant differences were found.

3.23. Long-term results

As there were only six generally poorly reported studies with study duration longer than 12 weeks we only conducted pairwise meta-analyses. The only statistically significant results were that duloxetine was superior to placebo concerning depressive symptoms (mean SMD -0.39) and dropouts due inefficacy, but it produced more dropouts due to adverse events and anticholinergic side-effects than placebo (EUCTR2008-001829-33-FR, 2008). Venlafaxine produced more anticholinergic side effects than nortriptyline (RR 3.29), while nortriptyline was associated with more dizziness than venlafaxine (RR 2.25) (Anon, 2003). Finally, clomipramine produced more sedation than paroxetine (RR 2.57) (GlaxoSmithKline, 1991b) (see eAppendix14, eAppendix15).

3.24. Nonpharmacological interventions

Only five (Ahmadpanah et al., 2017; Bosanquet et al., 2017; Ekkers et al., 2011; Klug et al., 2010; Serfaty et al., 2009) out of eight included studies about non-pharmacological interventions provided usable data, and for each comparison only one trial was available. Therefore, neither network nor pairwise meta-analyses were possible. For this reason, we summarize here the results of single studies (also see eAppendix7).

In the 4-week study by Ahmadpanah et al. (2017), detached mindfulness condition (DMC, n = 19) showed a significantly higher remission rate (mean RR 18.90) and a significantly higher reduction of depressive symptoms (mean SMD -1.69) compared to the control group (leisure activities, n = 17). There were no significant effects in terms of response, and dropouts total. The sample size of the single trial was very small (n = 36).

In a study of 7 weeks duration (n=93) by Ekkers et al. (2011), competitive memory training (CMTn = 53) was associated with significantly higher reduction of depressive symptoms compared to treatment as usual (TAU, n=40) (SMD -0.53). TAU was associated with significantly more dropouts compared to CMT (RR 6.63).

In the study by (Klug et al., 2010) (n = 60), geriatric home treatment group (GHTG, n = 30) was associated with significantly higher reduction of depressive symptoms compared to treatment as usual (TAU, n = 30) (SMDs -1.05) in the short term (12 weeks). Furthermore GHTG improved quality of life and social functioning significantly more than TAU (SMDs -1.13 and -0.93). In the long term (52 weeks) GHTG was again associated with significantly higher reduction of depressive symptoms compared to treatment as usual (SMD -0.75). Furthermore GHTG improved social functioning and quality of life significantly more than TAU (SMDs 0.75, 0.75). There were no statistically significant effects in terms of dropouts total.

In the study by Bosanquet et al. (2017) (n = 485) no shortterm data was reported. In the long-term Collaborative Care (CC, n = 249) was associated with a significantly higher reduction of depressive symptoms (SMD -0.35), and fewer total dropouts (RR 0.10) compared to treatment as usual (TAU, n = 236).

In the study of 43 weeks by Serfaty et al. (2009) (n = 204) there were no statistically significant differences between Cognitive Behavioral Therapy (CBT, n = 70), Talking Control (TC, n = 67) and Treatment as Usual (TAU, n = 67) in terms of depressive symptoms, dropouts total, quality of life, and social functioning.

No side-effects were reported in any of the non-pharmacological interventions.

3.25. Consistency of the network and confidence in the estimates (CINeMA)

Although the check for transitivity did not reveal clear differences between treatments in key study characteristics (eAppendix8) the results showed significant overall inconsistency for the outcomes response (chi²: 32.96, p: 0.0003) and depressive symptoms (chi²: 61.02, p: 0.0000, also see discussion). For other efficacy outcomes no significant overall inconsistency was identified. There was also no significant overall inconsistency for side-effects, except for headaches (chi²: 12.62, p: 0.0272). It should be noted, however, that only very few studies were available per drug/comparison. Therefore transitivity could not be well explored, (eAppendix8), the statistical power of heterogeneity and inconsistency tests was limited, and for some comparisons it was not possible to estimate loop specific inconsistency due to missing direct evidence. For further details see eAppendix9. The assessments of confidence in the estimates using CINeMA was mainly moderate to very low, primarily due to study limitations (high risk of bias) and imprecision (eAppendix16), and due to the above described inconsistency of the primary outcome.

3.26. Meta-regression and sensitivity analyses for the primary outcome

Subgroup and meta-regression analyses showed no significant impact on the response rates for the moderators mean age, study duration, sponsorship or publication year. Neither had the sensitivity analyses excluding studies with high risk in the various risk of bias domains. When a fixed effects model was used more drugs were significantly superior to placebo, but this model is not appropriate in the presence of inconsistency. Other planned analyses were not feasible, due to insufficient data. (eAppendix10)

3.27. Small-study effects and publication bias

Funnel-plots were not meaningful, because most comparisons included only 1 or 2 studies and maximally three studies.

4. Discussion

To our knowledge, this is the first network-metaanalysis which evaluates all pharmacological and nonpharmacological interventions in older patients with MDD, and we analysed a broad spectrum of efficacy and tolerability outcomes. In terms of the primary outcome response to treatment quetiapine and duloxetine were significantly superior to placebo in the NMA; in addition to these two, agomelatine, imipramine and vortioxetine outperformed placebo in pairwise meta-analyses. Several other drugs were more efficacious than placebo in the secondary efficacy outcomes remission and depressive symptoms. Very limited evidence suggests that competitive memory training, geriatric home treatment group and detached mindfulness condition reduce depressive symptoms in the short term, and collaborative care in the long-term.

It is difficult to compare our results with those of previous publications, because previous reviews focused on special aspects, outcomes and drugs. Nevertheless, the patchwork of previous reviews can be summarized as follows: several meta-analyses showed a significantly greater efficacy of various antidepressants compared to placebo in older adults, although the effect sizes varied (Kok et al., 2012; Mottram et al., 2006; Thorlund et al., 2015; Wilson et al., 2001). In contrast to our NMA, efficacy differences between antidepressants had not been detected in older adults (Gerson et al., 1999; Mittmann et al., 1997; Williams, 2000). Compared to our comprehensive assessment of outcomes, side-effects, quality of life, functioning and other outcomes were incompletely addressed by previous reviews, but TCA were associated with more dropouts in a Cochrane review from 2006 (Mottram et al., 2006). In previous reviews cognitive behavioral therapy was more efficacious than passive control interventions (Kiosses et al., 2011; Peng et al., 2009; Wilson et al., 2008). As none of the included studies in these reviews fulfilled our inclusion criteria, the results are again difficult to compare.

The comprehensive network meta-analysis by Cipriani et al. (2018) is the current gold standard for the comparison of our results with those in younger adults. In contrast to our report all antidepressants examined by Cipriani et al. (2018) were more efficacious than placebo. As many more studies were available (522 RCTs versus 53 RCTs in our report) there is the possibility that if more data become available, more treatments would prove effective in the elderly as well. But in the absence of such data this is a speculation.

We applied specific inclusion criteria suitable for an appropriate definition of the target population, which is particularly important when conducting a network metaanalysis. First, in contrast to other reviews (Kok et al., 2012; Thorlund et al., 2015) which also included younger patients, we decided to only include studies evaluating patients older than 65. In many countries the age of 65 is associated with marked changes in life such as retirement or a loss of close relatives. Moreover, nowadays the physical health of patients in their late 50 s or early 60 s does often not differ from general adults. In order to examine older patients who are clearly different from 'general' adults (usually defined in studies as 18-65 years) who have been extensively examined in other reviews (Cipriani et al., 2018) we therefore focused on an age group which would be classified as geriatric by recent definitions (Sieber, 2007) including mainly an age of over 70. While such patients are usually excluded from studies in the general population, the mean age in our studies was 73.7 years with a range of 68.9-83.2.

Second, as depressive symptoms can be very different between different types of depression which may lead to differences in treatment effects, we only included patients with a diagnosis of MDD using operationalized criteria.

Finally, we a priori decided in our protocol to only include studies published since 1990. The main reason was that (Furukawa et al., 2016) have shown that placebo response was lower in antidepressant before 1990, while placeboresponse remained stable in the subsequent 30 years. The older studies are the more they may also differ in other methodological and patient characteristics. For example, the change in 1993 from DSM-III to DSM-III-R roughly falls in this period (Fountoulakis, 2017). These factors would have potentially violated the transitivity assumption. It should be noted that mainly studies on older antidepressants such as TCAs were affected by this decision and that these drugs are nowadays not commonly used in clinical practice. In summary, we think that if we had included these studies the risk for violating assumptions would overweight the contribution of these studies to the findings.

Due to these strict inclusion criteria, the population of included studies could a priori be assumed to be quite homogeneous, and the results should therefore be considered relevant for patients aged \geq 65 years with MDD. Nevertheless, we found high statistical inconsistency in the primary outcome 'response to treatment', and depressive symptoms and headache. Inspection of the included trials did not reveal clear reasons for this inconsistency, the trials appeared to be similar and thus transitive. For this reason, we decided to perform a network meta-analysis despite statistical inconsistency. Nevertheless, heterogeneity and inconsistency may explain why some drugs were statistically significantly more efficacious than placebo in pairwise meta-analysis and not in network meta-analysis. For this reason, we downgraded the strength of the evidence in the CINeMA, and recommended cautious interpretation. Moreover, we presented the results of pairwise meta-analysis of these outcomes in the manuscript rather than only in the appendix to emphasize their importance in this situation. Importantly, although in network meta-analysis not all results were statistically significant, the direction of the effect was the same as that in pairwise meta-analysis, making the results complementary. The pattern observed in the secondary efficacy outcomes remission and depressive symptoms was comparable but not identical to that of the primary outcome response to treatment. Such a finding is common in meta-analysis. A frequent reason is that studies do not always report all outcomes. For example, in particular placebo-controlled trials reported "remission" less frequently than "response" (see eAppendix 7). But it is also possible that some drugs improve certain aspects of efficacy more than others.

We extracted all side-effects reported in the primary studies and built groups of similar side effects according to an adapted MedDRA (MedDRA® the Medical Dictionary for Regulatory Activities terminology is the international medical terminology developed under the auspices of the International Conference on Harmonisation of Technical Requirements for Registration of Pharmaceuticals for Human Use (ICH). MedDRA® trademark is owned by IFPMA on behalf of ICH)approach. This approach led to network meta-analyses for 22, and pairwise meta-analyses for 116 adverse events. This allowed providing a comprehensive picture of the randomised safety data of all available drugs. As safety is of special importance in geriatric patients, this information is highly relevant for clinicians and patients in the decision making process for the best treatment option for individual patients. it should be noted that for some side-effects occasionally there were significantly more events in the placebo group. One interpretation is that these adverse events could be discontinuation effects after abrupt withdrawal of pre-study antidepressant medication (Warner et al., 2006).

This work has limitations. Although we included 53 studies with 9274 participants, the available evidence was limited for some comparisons, especially for nonpharmacological treatments. A frequent reason for exclusion of studies on non-pharmacological interventions was that they did not use operationalised criteria for the diagnosis of MDD. Furthermore, we lost a few studies on older drugs due to the exclusion of studies about pharmacological interventions published before 1990. As explained above, similarity of patient characteristics is critical for the transitivity assumption of NMA which might have been violated. It was not possible to compare pharmacological and nonpharmacological treatments within a network meta-analysis due to missing connection between treatments. As a lot of the included reports were subgroup analysis of larger trials evaluating adult patients, the reporting was insufficient, especially for outcomes such as quality of life and social functioning. Details on methodology such as randomization and allocation concealment methods were also not presented in more than 50% of the included studies which is reflected in the risk of bias ratings and the CINeMA approach. We obtained some unpublished data from authors of included studies. But in the future all data should be made available to make reviews more valid. We undertook a comprehensive literature search, but we could not formally test for publication bias and it is known that publication bias exists in this area (Turner et al., 2008). As mentioned by a reviewer a general problem of meta-analytical methods is that they summarize results from primary studies, that they allow statements about probabilities and risks, and that they can generate hypotheses, but that strictly speaking they cannot empirically test a hypothesis. An empirical test is only possible in a prospective, randomized, double-blind study." Finally, it should be noted that quetiapine is only approved as a monotherapy in depression in the context of bipolar disorder, while in unipolar depression it is only approved as an augmentation strategy. To use it in monotherapy for major depressive disorder means off-label use.

Our review has several implications for clinical practice, regulatory issues, and research-related issues. In terms of clinical practice our review provides a comprehensive evaluation of efficacy and hundred-sixteen adverse events, which allows an improvement of the individualised decision making process in patients with MDD. In terms of research we showed that the evidence for non-pharmacological treatments as well as the evidence for most of the antidepressants is still scarce and more studies in this population are needed. We suggest a better reporting of important

Role of funding

This work was supported by a grant from the German Federal Ministry of Education and Research (Bundesministerium für Bildung und Forschung, BMBF, Grant number: FKZ 01GL1730).

Contributors

SL received the funding and supervised the work. MK and SL designed the study. MK, KG and SL assessed the studies. MK and KG extracted the data. JS and MK created the Access database. AC and MK analysed the data. KG, IB and MK drew the tables and figures. MK, KG, and SL interpreted data. MK, IB and SL wrote the first draft of the manuscript and all authors contributed to and have approved the final version.

Declaration of interests

SL has received honoraria for consulting from LB Pharma, Lundbeck, Otsuka, TEVA, Geodon Richter, Recordati, LTS Lohmann, and Boehringer Ingelheim; and for lectures from Janssen, Lilly, Lundbeck, Otsuka, SanofiAventis, and Servier. All other authors declare no competing interests.

Acknowledgments

We thank Sarah Dawson for help in the literature search. We thank all authors of the included studies, particularly those who sent us additional information about their trials. We thank the patient representatives and the patient organization BASTA (http://www.bastagegenstigma.de) for their help with this network meta-analysis.

Supplementary materials

Supplementary material associated with this article can be found, in the online version, at doi:10.1016/j.euroneuro. 2019.07.130.

References

- ACTRN12616001412426, 2016. The MIRROR1 pilot study: http:// www.anzctr.org.au/ACTRN12616001412426.aspx.
- Ahmadpanah, M., Akbari, T., Akhondi, A., Haghighi, M., Jahangard, L., Sadeghi Bahmani, D., Bajoghli, H., Holsboer-Trachsler, E., Brand, S., 2017. Detached mindfulness reduced both depression and anxiety in elderly women with major depressive disorders. Psychiatry Res. 257, 87-94. doi:10.1016/j. psychres.2017.07.030.

- Allard, P., Gram, L., Timdahl, K., Behnke, K., Hanson, M., Søgaard, J., 2004. Efficacy and tolerability of venlafaxine in geriatric outpatients with major depression: a double-blind, randomised 6-month comparative trial with citalopram. Int. J. Geriatr. Psychiatry 19 (12), 1123-1130. doi:10.1002/gps.1190.
- Anon, 2003. Venlafaxine and nortriptyline similar in depression. Brown University Geriatric Psychopharmacology Update 7 (3), 7.
- Apostolo, J., Queiros, P., Rodrigues, M., Castro, I., Cardoso, D., 2015. The effectiveness of nonpharmacological interventions in older adults with depressive disorders: a systematic review. JBI Database Syst. Rev. Implement Rep. 13 (6), 220-278. doi:10. 11124/jbisrir-2015-1718.
- Azar, A., Chopra, M.P., Cho, L., Coakley, E., Rudolph, J., 2010. Remission from major depression in a geriatric primary care population. Indian J. Psychiatry 52, S24.
- Bian, Z.X., Li, Y.P., Moher, D., Dagenais, S., Liu, L., Wu, T.X., Miao, J.X., Kwan, A.K., Song, L., 2006. Improving the quality of randomized controlled trials in Chinese herbal medicine, part I: clinical trial design and methodology. Zhong Xi Yi Jie He Xue Bao 4 (2), 120-129.
- Bocksberger, J.P., Gachoud, J.P., Richard, J., Dick, P., 1993. Comparison of the efficacy of moclobemide and fluvoxamine in elderly patients with a severe depressive episode. Eur. Psychiatry 8 (6), 319-324.
- Bosanquet, K., Adamson, J., Atherton, K., Bailey, D., Baxter, C., Beresford-Dent, J., Birtwistle, J., Chew-Graham, C., Clare, E., Delgadillo, J., Ekers, D., Foster, D., Gabe, R., Gascoyne, S., Haley, L., Hamilton, J., Hargate, R., Hewitt, C., Holmes, J., Keding, A., Lewis, H., McMillan, D., Meer, S., Mitchell, N., Nutbrown, S., Overend, K., Parrott, S., Pervin, J., Richards, D.A., Spilsbury, K., Torgerson, D., Traviss-Turner, G., Trepel, D., Woodhouse, R., Gilbody, S., 2017. CollAborative care for screenpositive elders with major depression (CASPER plus): a multicentred randomised controlled trial of clinical effectiveness and cost-effectiveness. Health Technol. Assess. 21 (67), 1-252. doi:10.3310/hta21670.
- Bridle, C., Spanjers, K., Patel, S., Atherton, N.M., Lamb, S.E., 2012. Effect of exercise on depression severity in older people: systematic review and meta-analysis of randomised controlled trials. Br. J. Psychiatry J. Ment. Sci. 201 (3), 180-185. doi:10.1192/bjp.bp.111.095174.
- Brion, S., Audrain, S., Bodinat, C.de, 1996. Major depressive episodes in patients over 70 years of age. Evaluation of the efficiency and acceptability of tianeptine and mianserin. Presse Medicale 25 (9), 461-468 Paris, France: 1983.
- Brunoni, A.R., Lopes, M., Kaptchuk, T.J., Fregni, F., 2009. Placebo response of non-pharmacological and pharmacological trials in major depression: a systematic review and meta-analysis. PLoS ONE 4 (3), e4824. doi:10.1371/journal.pone.0004824.
- Bucher, H.C., Guyatt, G.H., Griffith, L.E., Walter, S.D., 1997. The results of direct and indirect treatment comparisons in metaanalysis of randomized controlled trials. J. Clin. Epidemiol. 50 (6), 683-691.
- Cassano, G.B., Puca, F., Scapicchio, P.L., Trabucchi, M.Italian Study Group on Depression in Elderly, Patients, 2002. Paroxetine and fluoxetine effects on mood and cognitive functions in depressed nondemented elderly patients. J. Clin. Psychiatry 63 (5), 396-402.
- Chaimani, A., Higgins, J.P.T., Mavridis, D., Spyridonos, P., Salanti, G., 2013. Graphical tools for network meta-analysis in STATA. PLoS ONE 8 (10), e76654. doi:10.1371/journal.pone. 0076654.
- Chaimani, A., Salanti, G., 2015. Visualizing assumptions and results in network meta-analysis: the network graphs package. Stata J. 15 (4), 905-950.
- Chen, Y.M., Huang, X.M., Thompson, R., Zhao, Y.B., 2011. Clinical features and efficacy of escitalopram treatment for geriatric

depression. J. Int. Med. Res. 39 (5), 1946-1953. doi:10.1177/ 147323001103900540.

- Chew-Graham, C., Baldwin, R., Burns, A., 2004. Treating depression in later life. BMJ (Clin. Res. ed.) 329 (7459), 181-182. doi:10. 1136/bmj.329.7459.181.
- CINeMA, 2017. Confidence in Network Meta-Analysis [Software]. Institute of Social and Preventive Medicine, University of Bern Available from cinema.ispm.unibe.ch.
- Cipriani, A., Furukawa, T.A., Salanti, G., Chaimani, A., Atkinson, L.Z., Ogawa, Y., Leucht, S., Ruhe, H.G., Turner, E.H., Higgins, J.P.T., Egger, M., Takeshima, N., Hayasaka, Y., Imai, H., Shinohara, K., Tajika, A., Ioannidis, J.P.A., Geddes, J.R., 2018. Comparative efficacy and acceptability of 21 antidepressant drugs for the acute treatment of adults with major depressive disorder: a systematic review and network meta-analysis. The Lancet 391 (10128), 1357-1366. doi:10.1016/S0140-6736(17) 32802-7.
- Cipriani, A., Higgins, J.P., Geddes, JR, Salanti, G., 2013. Conceptual and technical challenges in network metaanalysis. Ann. Intern. Med. 159 (2), 130-137. doi:10.7326/ 0003-4819-159-2-201307160-00008.
- Cohn, C.K., Shrivastava, R., Mendels, J., Cohn, J.B., Fabre, L.F., Claghorn, J.L., Dessain, E.C., Itil, T.M., Lautin, A., 1990. Double-blind, multicenter comparison of sertraline and amitriptyline in elderly depressed patients. J. Clin. Psychiatry 51 (Suppl B (Suppl B)), 28-33.
- Cooper, C., Katona, C., Lyketsos, K., Blazer, D., Brodaty, H., Rabins, P., Mendonca Lima, C.A.de, Livingston, G., 2011. A systematic review of treatments for refractory depression in older people. Am. J. Psychiatry 168 (7), 681-688. doi:10.1176/appi. ajp.2011.10081165.
- Cuijpers, P., van Straten, A., Smit, F., 2006. Psychological treatment of late-life depression: a meta-analysis of randomized controlled trials. Int. J. Geriatr. Psychiatry 21 (12), 1139-1149. doi:10.1002/gps.1620.
- DeVane, C.L., Pollock, B.G., 1999. Pharmacokinetic considerations of antidepressant use in the elderly. J. Clin. Psychiatry 60 (Suppl 20), 38-44.
- Dias, S., Welton, N.J., Caldwell, D.M., Ades, A.E., 2010. Checking consistency in mixed treatment comparison meta-analysis. Stat. Med. 29 (7-8), 932-944. doi:10.1002/sim.3767.
- Divine, G.W., Brown, J.T., Frazier, L.M., 1992. The unit of analysis error in studies about physicians' patient care behavior. J. Gen. Intern. Med. 7 (6), 623-629.
- Dorman, T., 1992. Sleep and paroxetine: a comparison with mianserin in elderly depressed patients. Int. Clin. Psychopharmacol. 6 (Suppl 4 (Suppl 4)), 53-58.
- Ekkers, W., Korrelboom, K., Huijbrechts, I., Smits, N., Cuijpers, P., van der Gaag, M., 2011. Competitive memory training for treating depression and rumination in depressed older adults: a randomized controlled trial. Behav. Res. Ther. 49 (10), 588-596. doi:10.1016/j.brat.2011.05.010.
- Elbourne, D.R., Altman, D.G., Higgins, J.P.T., Curtin, F., Worthington, H.V., Vail, A., 2002. Meta-analyses involving cross-over trials: methodological issues. Int. J. Epidemiol. 31 (1), 140-149.
- EUCTR2008-001829-33-FR, 2008. Duloxetine versus placebo in the long-term treatment of patients with late-life major depression HMFA.
- Finkel, S.I., Richter, E.M., Clary, C.M., 1999a. Comparative efficacy and safety of sertraline versus nortriptyline in major depression in patients 70 and older. Int. Psychogeriatr. / IPA 11 (1), 85-99.
- Finkel, S.I., Richter, E.M., Clary, C.M., Batzar, E., 1999b. Comparative efficacy of sertraline vs. fluoxetine in patients age 70 or over with major depression. Am. J. Geriatr. Psychiatry 7 (3), 221-227.
- Fountoulakis, K.N., 2017. DSM-III-R change in definition might have affected placebo response to antidepressants. Lancet Psychiatry 4 (1), 21-22. doi:10.1016/S2215-0366(16)30372-8.

- Furukawa, T.A., Cipriani, A., Atkinson, L.Z., Leucht, S., Ogawa, Y., Takeshima, N., Hayasaka, Y., Chaimani, A., Salanti, G., 2016. Placebo response rates in antidepressant trials: a systematic review of published and unpublished double-blind randomised controlled studies. Lancet Psychiatry 3 (11), 1059-1066. doi:10. 1016/S2215-0366(16)30307-8.
- Geretsegger, C., Stuppaeck, C.H., Mair, M., Platz, T., Fartacek, R., Heim, M., 1995. Multicentre double-blind study of paroxetine and amitriptyline in elderly depressed inpatients. Psychopharmacology 119 (3), 277-281.
- Gerson, S., Belin, T.R., Kaufman, A., Mintz, J., Jarvik, L., 1999. Pharmacological and psychological treatments for depressed older patients: a meta-analysis and overview of recent findings. Harv. Rev. Psychiatry 7 (1), 1-28.
- GlaxoSmithKline, 1991b. A double blind comparative study of the effects of paroxetine and clomipramine on cognitive function in elderly patients with major depression. GSK Clinical Study Register [www.gsk-clinicalstudyregister.com].
- GlaxoSmithKline, 1991a. A double-blind, beetween patient, multicentre study in general practice comparing the efficacy and tolerability of paroxetine with those of dothiepin in the treatment of elderly depressed patients. GSK - Clinical Study Register [www.gsk-clinicalstudyregister.com].
- GlaxoSmithKline, 1993. A Double-Blind, multicentre study comparing the Efficacy, tolerability and effects on cognitive function of paroxetine with those of lofepramine in elderly depressed hospital In- or Out-Patients. GSK - Clinical Study Register [www.gsk-clinicalstudyregister.com].
- Gøtzsche, P.C., Young, A.H., Crace, J., 2015. Does long term use of psychiatric drugs cause more harm than good? BMJ 350, h2435. doi:10.1136/bmj.h2435.
- Guelfi, J.D., Bouhassira, M., Bonett-Perrin, E., Lancrenon, S., 1999. Study of the efficacy of fluoxetine versus tianeptine in the treatment of elderly depressed patients, followed in general practice. Encephale 25 (3), 265-270.
- Guy, W., 1976. Clinical global impression. ECDEU Assessment Manual for Psychopharmacology, Revised (DHEW Publ No ADM 76-338). National Institute of Mental Health, Rockville, MD, pp. 218-222.
- HAMILTON, M., 1960. A rating scale for depression. J. Neurol. Neurosurg. Psychiatr. 23, 56-62.
- Heun, R., Ahokas, A., Boyer, P., Gimenez-Montesinos, N., Pontes-Soares, F., Olivier, V., 2013. The efficacy of agomelatine in elderly patients with recurrent major depressive disorder: a placebo-controlled study [ISRCTN57507360]. J. Clin. Psychiatry 74 (6), 587-594. doi:10.4088/JCP.12m08250.
- Hewett, K., Chrzanowski, W., Jokinen, R., Felgentreff, R., Shrivastava, R.K., Gee, M.D., Wightman, D.S., O'Leary, M.C., Millen, L.S., Leon, M.C., Briggs, M.A., Krishen, A., Modell, J.G., 2010. Double-blind, placebo-controlled evaluation of extendedrelease bupropion in elderly patients with major depressive disorder. J. Psychopharmacol. (Oxford) 24 (4), 521-529. doi:10. 1177/0269881108100254.
- Higgins, J.P.T., Jackson, D., Barrett, J.K., Lu, G., Ades, A.E., White, I.R., 2012. Consistency and inconsistency in network meta-analysis: concepts and models for multi-arm studies. Res. Synth. Methods 3 (2), 98-110. doi:10.1002/jrsm.1044.
- Higgins JPT, e.a., 2011. Cochrane handbook for systematic reviews of interventions version 5.1.0 [updated march 2011]. Chichester, UK: Wiley and Sons;
- Hutchinson, D.R., Tong, S., Moon, C.A., Vince, M., Clarke, A., 1992.
 Paroxetine in the treatment of elderly depressed patients in general practice: a double-blind comparison with amitriptyline.
 Int. Clin. Psychopharmacol. 6 (Suppl 4 (Suppl 4)), 43-51.
- Jansen, J.P., Naci, H., 2013. Is network meta-analysis as valid as standard pairwise meta-analysis? It all depends on the distribution of effect modifiers. BMC Med. 11, 159. doi:10.1186/ 1741-7015-11-159.

- Jansen, R.W., Mehagnoul-Schipper, D., Hulsbos, P., Jellesma-Eggenkamp, M., Hoefnagels, W., 2003. Effect of paroxetine and nortriptyline on orthostatic and postprandial hypotension in patients 70 years of age with depressive disorders [conference presentation]. International Psychogeriatrics [abstracts from The International Psychogeriatric Association Eleventh International Congress Chicago, United States 17-22 August 2003] 15 (Suppl 2).
- Karlsson, I., Godderis, J., Augusto De Mendonca Lima, C., Nygaard, H., Simanyi, M., Taal, M., Eglin, M., 2000. A randomised, double-blind comparison of the efficacy and safety of citalopram compared to mianserin in elderly, depressed patients with or without mild to moderate dementia. Int. J. Geriatr. Psychiatry 15 (4), 295-305.
- Kasper, S., Swart, H.de, Friis Andersen, H., 2005. Escitalopram in the treatment of depressed elderly patients. Am. J. Geriatr. Psychiatry 13 (10), 884-891. doi:10.1176/appi.ajgp.13.10.884.
- Katila, H., Mezhebovsky, I., Mulroy, A., Berggren, L., Eriksson, H., Earley, W., Datto, C., 2013. Randomized, double-blind study of the efficacy and tolerability of extended release quetiapine fumarate (quetiapine XR) monotherapy in elderly patients with major depressive disorder. Am. J. Geriatr. Psychiatry 21 (8), 769-784. doi:10.1016/j.jagp.2013.01.010.
- Katona, C., Bercoff, E., Chiu, E., Tack, P., Versiani, M., Woelk, H., 1999. Reboxetine versus imipramine in the treatment of elderly patients with depressive disorders: a double-blind randomised trial. J. Affect. Disord. 55 (2-3), 203-213.
- Katona, C., Hansen, T., Olsen, C.K., 2012. A randomized, doubleblind, placebo-controlled, duloxetine-referenced, fixed-dose study comparing the efficacy and safety of Lu AA21004 in elderly patients with major depressive disorder. Int. Clin. Psychopharmacol. 27 (4), 215-223. doi:10.1097/YIC. 0b013e3283542457.
- Kiosses, D.N., Leon, A.C., Arean, P.A., 2011. Psychosocial interventions for late-life major depression: evidence-based treatments, predictors of treatment outcomes, and moderators of treatment effects. Psychiatr. Clin. North Am. 34 (2), 377-401. doi:10.1016/j.psc.2011.03.001, viii.
- Klotz, U., 2009. Pharmacokinetics and drug metabolism in the elderly. Drug Metab. Rev. 41 (2), 67-76. doi:10.1080/ 03602530902722679.
- Klug, G., Hermann, G., Fuchs-Nieder, B., Panzer, M., Haider-Stipacek, A., Zapotoczky, H.G., Priebe, S., 2010. Effectiveness of home treatment for elderly people with depression: randomised controlled trial. Br. J. Psychiatry 197 (6), 463-467. doi:10.1192/bjp.bp.110.083121.
- Kok, R.M., Nolen, W.A., Heeren, T.J., 2012. Efficacy of treatment in older depressed patients: a systematic review and meta-analysis of double-blind randomized controlled trials with antidepressants. J. Affect. Disord. 141 (2-3), 103-115. doi:10.1016/j.jad. 2012.02.036.
- Krause, M., Gutsmiedl, K., Chaimani, A., Leucht, S., 2018. Network meta-analysis of the efficacy and safety of antidepressants, psychotherapy and other treatments for acutely ill elderly patients with major depressive disorder. In: Proceedings of the PROS-PERO.
- Kyle, C.J., Petersen, H.E., Overø, K.F., 1998. Comparison of the tolerability and efficacy of citalopram and amitriptyline in elderly depressed patients treated in general practice. Depress. Anxiety 8 (4), 147-153.
- Lapierre, S., Erlangsen, A., Waern, M., Leo, D.de, Oyama, H., Scocco, P., Gallo, J., Szanto, K., Conwell, Y., Draper, B., Quinnett, P., 2011. A systematic review of elderly suicide prevention programs. Crisis 32 (2), 88-98. doi:10.1027/0227-5910/a000076.
- Lotrich, F.E., Pollock, B.G., 2005. Aging and clinical pharmacology: implications for antidepressants. J. Clin. Pharmacol. 45 (10), 1106-1122. doi:10.1177/0091270005280297.

- Mahapatra, S.N., Hackett, D., 1997. A randomised, double-blind, parallel-group comparison of venlafaxine and dothiepin in geriatric patients with major depression. Int. J. Clin. Pract. 51 (4), 209-213.
- Maneeton, N., Maneeton, B., Srisurapanont, M., Martin, S.D., 2012. Quetiapine monotherapy in acute phase for major depressive disorder: a meta-analysis of randomized, placebo-controlled trials. BMC Psychiatry 12, 160. doi:10.1186/1471-244X-12-160.
- McCusker, J., Cole, M., Keller, E., Bellavance, F., Berard, A., 1998. Effectiveness of treatments of depression in older ambulatory patients. Arch. Intern. Med. 158 (7), 705-712.
- MedDRA® the Medical Dictionary for Regulatory Activities terminology is the international medical terminology developed under the auspices of the International Conference on Harmonisation of Technical Requirements for Registration of Pharmaceuticals for Human Use (ICH). MedDRA® trademark is owned by IFPMA on behalf of ICH).
- Mittmann, N., Herrmann, N., Einarson, T.R., Busto, U.E., Lanctot, K.L., Liu, B.A., Shulman, K.I., Silver, I.L., Narango, C.A., Shear, N.H., 1997. The efficacy, safety and tolerability of antidepressants in late life depression: a meta-analysis. J. Affect. Disord. 46 (3), 191-217.
- Montgomery, S.A., Asberg, M., 1979. A new depression scale designed to be sensitive to change. Br. J. Psychiatry 134 (4), 382-389. doi:10.1192/bjp.134.4.382.
- Mottram, P.G., Wilson, K., Strobl, J.J., 2006. Antidepressants for depressed elderly. Cochrane Database Syst. Rev. (1).
- Mozzicato, P., 2007. Standardised MedDRA queries. Drug Saf. 30 (7), 617-619. doi:10.2165/00002018-200730070-00009.
- Mura, G., Carta, M.G., 2013. Physical activity in depressed elderly. A systematic review. Clin. Pract. Epidemiol. Ment. Health 9, 125-135. doi:10.2174/1745017901309010125, CP & EMH.
- Murray, C.J.L., Barber, R.M., Foreman, K.J., Ozgoren, A.A., Abd-Allah, F., Abera, S.F., Aboyans, V., Abraham, J.P., Abubakar, I., Abu-Raddad, L.J., Abu-Rmeileh, N.M., Achoki, T., Ackerman, I.N., Ademi, Z., Adou, A.K., Adsuar, J.C., Afshin, A., Agardh, E.E., Alam, S.S., Alasfoor, D., Albittar, M.I., Alegretti, M.A., Alemu, Z.A., Alfonso-Cristancho, R., Alhabib, S., Ali, R., Alla, F., Allebeck, P., Almazroa, M.A., Alsharif, U., Alvarez, E., Alvis-Guzman, N., Amare, A.T., Ameh, E.A., Amini, H., Ammar, W., Anderson, H.R., Anderson, B.O., Antonio, C.A.T., Anwari, P., Arnlöv, J., Arsenijevic, V.S.A., Artaman, A., Asghar, R.J., Assadi, R., Atkins, L.S., Avila, M.A., Awuah, B., Bachman, V.F., Badawi, A., Bahit, M.C., Balakrishnan, K., Banerjee, A., Barker-Collo, S.L., Barguera, S., Barregard, L., Barrero, L.H., Basu, A., Basu, S., Basulaiman, M.O., Beardsley, J., Bedi, N., Beghi, E., Bekele, T., Bell, M.L., Benjet, C., Bennett, D.A., Bensenor, I.M., Benzian, H., Bernabé, E., Bertozzi-Villa, A., Beyene, T.J., Bhala, N., Bhalla, A., Bhutta, Z.A., Bienhoff, K., Bikbov, B., Biryukov, S., Blore, J.D., Blosser, C.D., Blyth, F.M., Bohensky, M.A., Bolliger, I.W., Başara, B.B., Bornstein, N.M., Bose, D., Boufous, S., Bourne, R.R.A., Boyers, L.N., Brainin, M., Brayne, C.E., Brazinova, A., Breitborde, N.J.K., Brenner, H., Briggs, A.D., Brooks, P.M., Brown, J.C., Brugha, T.S., Buchbinder, R., Buckle, G.C., Budke, C.M., Bulchis, A., Bulloch, A.G., Campos-Nonato, I.R., Carabin, H., Carapetis, J.R., Cárdenas, R., Carpenter, D.O., Caso, V., Castañeda-Orjuela, C.A., Castro, R.E., Catalá-López, F., Cavalleri, F., Çavlin, A., Chadha, V.K., Chang, J.-C., Charlson, F.J., Chen, H., Chen, W., Chiang, P.P., Chimed-Ochir, O., Chowdhury, R., Christensen, H., Christophi, C.A., Cirillo, M., Coates, M.M., Coffeng, L.E., Coggeshall, M.S., Colistro, V., Colquhoun, S.M., Cooke, G.S., Cooper, C., Cooper, L.T., Coppola, L.M., Cortinovis, M., Criqui, M.H., Crump, J.A., Cuevas-Nasu, L., Danawi, H., Dandona, L., Dandona, R., Dansereau, E., Dargan, P.I., Davey, G., Davis, A., Davitoiu, D.V., Dayama, A., Leo, D.de,

1021

Degenhardt, L., Del Pozo-Cruz, B., Dellavalle, R.P., Deribe, K., Derrett, S., Des Jarlais, D.C., Dessalegn, M., Dharmaratne, S.D., Dherani, M.K., Diaz-Torné, C., Dicker, D., Ding, E.L., Dokova, K., Dorsey, E.R., Driscoll, T.R., Duan, L., Duber, H.C., Ebel, B.E., Edmond, K.M., Elshrek, Y.M., Endres, M., Ermakov, S.P., Erskine, H.E., Eshrati, B., Esteghamati, A., Estep, K., Faraon, E.J.A., Farzadfar, F., Fay, D.F., Feigin, V.L., Felson, D.T., Fereshtehnejad, S.-M., Fernandes, J.G., Ferrari, A.J., Fitzmaurice, C., Flaxman, A.D., Fleming, T.D., Foigt, N., Forouzanfar, M.H., Fowkes, F.G.R., Paleo, U.F., Franklin, R.C., Fürst, T., Gabbe, B., Gaffikin, L., Gankpé, F.G., Geleijnse, J.M., Gessner, B.D., Gething, P., Gibney, K.B., Giroud, M., Giussani, G., Dantes, H.G., Gona, P., González-Medina, D., Gosselin, R.A., Gotay, C.C., Goto, A., Gouda, H.N., Graetz, N., Gugnani, H.C., Gupta, R., Gupta, R., Gutiérrez, R.A., Haagsma, J., Hafezi-Nejad, N., Hagan, H., Halasa, Y.A., Hamadeh, R.R., Hamavid, H., Hammami, M., Hancock, J., Hankey, G.J., Hansen, G.M., Hao, Y., Harb, H.L., Haro, J.M., Havmoeller, R., Hay, S.I., Hay, R.J., Heredia-Pi, I.B., Heuton, K.R., Heydarpour, P., Higashi, H., Hijar, M., Hoek, H.W., Hoffman, H.J., Hosgood, H.D., Hossain, M., Hotez, P.J., Hoy, D.G., Hsairi, M., Hu, G., Huang, C., Huang, J.J., Husseini, A., Huynh, C., Iannarone, M.L., Iburg, K.M., Innos, K., Inoue, M., Islami, F., Jacobsen, K.H., Jarvis, D.L., Jassal, S.K., Jee, S.H., Jeemon, P., Jensen, P.N., Jha, V., Jiang, G., Jiang, Y., Jonas, J.B., Juel, K., Kan, H., Karch, A., Karema, C.K., Karimkhani, C., Karthikeyan, G., Kassebaum, N.J., Kaul, A., Kawakami, N., Kazanjan, K., Kemp, A.H., Kengne, A.P., Keren, A., Khader, Y.S., Khalifa, S.E.A., Khan, E.A., Khan, G., Khang, Y.-H., Kieling, C., Kim, D., Kim, S., Kim, Y., Kinfu, Y., Kinge, J.M., Kivipelto, M., Knibbs, L.D., Knudsen, A.K., Kokubo, Y., Kosen, S., Krishnaswami, S., Defo, B.K., Bicer, B.K., Kuipers, E.J., Kulkarni, C., Kulkarni, V.S., Kumar, G.A., Kyu, H.H., Lai, T., Lalloo, R., Lallukka, T., Lam, H., Lan, Q., van Lansingh, C., Larsson, A., Lawrynowicz, A.E.B., Leasher, J.L., Leigh, J., Leung, R., Levitz, C.E., Li, B., Li, Y., Li, Y., Lim, S.S., Lind, M., Lipshultz, S.E., Liu, S., Liu, Y., Lloyd, B.K., Lofgren, K.T., Logroscino, G., Looker, K.J., Lortet-Tieulent, J., Lotufo, P.A., Lozano, R., Lucas, R.M., Lunevicius, R., Lyons, R.A., Ma, S., Macintyre, M.F., Mackay, M.T., Majdan, M., Malekzadeh, R., Marcenes, W., Margolis, D.J., Margono, C., Marzan, M.B., Masci, J.R., Mashal, M.T., Matzopoulos, R., Mayosi, B.M., Mazorodze, T.T., Mcgill, N.W., Mcgrath, J.J., Mckee, M., Mclain, A., Meaney, P.A., Medina, C., Mehndiratta, M.M., Mekonnen, W., Melaku, Y.A., Meltzer, M., Memish, Z.A., Mensah, G.A., Meretoja, A., Mhimbira, F.A., Micha, R., Miller, T.R., Mills, E.J., Mitchell, P.B., Mock, C.N., Ibrahim, N.M., Mohammad, K.A., Mokdad, A.H., Mola, G.L.D., Monasta, L., Hernandez, J.C.M., Montico, M., Montine, T.J., Mooney, M.D., Moore, A.R., Moradi-Lakeh, M., Moran, A.E., Mori, R., Moschandreas, J., Moturi, W.N., Moyer, M.L., Mozaffarian, D., Msemburi, W.T., Mueller, U.O., Mukaigawara, M., Mullany, E.C., Murdoch, M.E., Murray, J., Murthy, K.S., Naghavi, M., Naheed, A., Naidoo, K.S., Naldi, L., Nand, D., Nangia, V., Narayan, K.M.V., Nejjari, C., Neupane, S.P., Newton, C.R., Ng, M., Ngalesoni, F.N., Nguyen, G., Nisar, M.I., Nolte, S., Norheim, O.F., Norman, R.E., Norrving, B., Nyakarahuka, L., Oh, I.-H., Ohkubo, T., Ohno, S.L., Olusanya, B.O., Opio, J.N., Ortblad, K., Ortiz, A., Pain, A.W., Pandian, J.D., Panelo, C.I.A., Papachristou, C., Park, E.-K., Park, J.-H., Patten, S.B., Patton, G.C., Paul, V.K., Pavlin, B.I., Pearce, N., Pereira, D.M., Perez-Padilla, R., Perez-Ruiz, F., Perico, N., Pervaiz, A., Pesudovs, K., Peterson, C.B., Petzold, M., Phillips, M.R., Phillips, B.K., Phillips, D.E., Piel, F.B., Plass, D., Poenaru, D., Polinder, S., Pope, D., Popova, S., Poulton, R.G., Pourmalek, F., Prabhakaran, D., Prasad, N.M., Pullan, R.L., Qato, D.M., Quistberg, D.A., Rafay, A., Rahimi, K., Rahman, S.U., Raju, M., Rana, S.M., Razavi, H., Reddy, K.S., Refaat, A., Remuzzi, G.,

Resnikoff, S., Ribeiro, A.L., Richardson, L., Richardus, J.H., Roberts, D.A., Rojas-Rueda, D., Ronfani, L., Roth, G.A., Rothenbacher, D., Rothstein, D.H., Rowley, J.T., Roy, N., Ruhago, G.M., Saeedi, M.Y., Saha, S., Sahraian, M.A., Sampson, U.K.A., Sanabria, J.R., Sandar, L., Santos, I.S., Satpathy, M., Sawhney, M., Scarborough, P., Schneider, I.J., Schöttker, B., Schumacher, A.E., Schwebel, D.C., Scott, J.G., Seedat, S., Sepanlou, S.G., Serina, P.T., Servan-Mori, E.E., Shackelford, K.A., Shaheen, A., Shahraz, S., Levy, T.S., Shangguan, S., She, J., Sheikhbahaei, S., Shi, P., Shibuya, K., Shinohara, Y., Shiri, R., Shishani, K., Shiue, I., Shrime, M.G., Sigfusdottir, I.D., Silberberg, D.H., Simard, E.P., Sindi, S., Singh, A., Singh, J.A., Singh, L., Skirbekk, V., Slepak, E.L., Sliwa, K., Soneji, S., Søreide, K., Soshnikov, S., Sposato, L.A., Sreeramareddy, C.T., Stanaway, J.D., Stathopoulou, V., Stein, D.J., Stein, M.B., Steiner, C., Steiner, T.J., Stevens, A., Stewart, A., Stovner, L.J., Stroumpoulis, K., Sunguya, B.F., Swaminathan, S., Swaroop, M., Sykes, B.L., Tabb, K.M., Takahashi, K., Tandon, N., Tanne, D., Tanner, M., Tavakkoli, M., Taylor, H.R., Ao, B.J.T., Tediosi, F., Temesgen, A.M., Templin, T., Have, M.ten, Tenkorang, E.Y., Terkawi, A.S., Thomson, B., Thorne-Lyman, A.L., Thrift, A.G., Thurston, G.D., Tillmann, T., Tonelli, M., Topouzis, F., Toyoshima, H., Traebert, J., Tran, B.X., Trillini, M., Truelsen, T., Tsilimbaris, M., Tuzcu, E.M., Uchendu, U.S., Ukwaja, K.N., Undurraga, E.A., Uzun, S.B., van Brakel, W.H., van de Vijver, S., van Gool, C.H., van Os, J., Vasankari, T.J., Venketasubramanian, N., Violante, F.S., Vlassov, V.V., Vollset, S.E., Wagner, G.R., Wagner, J., Waller, S.G., Wan, X., Wang, H., Wang, J., Wang, L., Warouw, T.S., Weichenthal, S., Weiderpass, E., Weintraub, R.G., Wenzhi, W., Werdecker, A., Westerman, R., Whiteford, H.A., Wilkinson, J.D., Williams, T.N., Wolfe, C.D., Wolock, T.M., Woolf, A.D., Wulf, S., Wurtz, B., Xu, G., Yan, L.L., Yano, Y., Ye, P., Yentür, G.K., Yip, P., Yonemoto, N., Yoon, S.-J., Younis, M.Z., Yu, C., Zaki, M.E., Zhao, Y., Zheng, Y., Zonies, D., Zou, X., Salomon, J.A., Lopez, A.D., Vos, T., 2015. Global, regional, and national disability-adjusted life years (DALYs) for 306 diseases and injuries and healthy life expectancy (HALE) for 188 countries, 1990-2013: quantifying the epidemiological transition. The Lancet 386 (10009), 2145-2191. doi:10.1016/ S0140-6736(15)61340-X.

- Nair, N.P., Amin, M., Schwartz, G., Dastoor, D., Thavundayil, J.X., Mirmiran, J., MacDonald, C., Phillips, R., 1993. A comparison of the cardiac safety and therapeutic efficacy of trimipramine versus doxepin in geriatric depressed patients. J. Am. Geriatr. Soc. 41 (8), 863-867.
- NCT01908673, August. Automatic self transcending meditation (ASTM) versus heart rate variability (HRV) biofeedback in patients with late life depression (LLD): https: //ClinicalTrials.gov/show/NCT01908673. https://ClinicalTrials. gov/show/NCT01908673.
- Newhouse, P., Finkel, S., Richter, E., 1995. SSRIs in the treatment of depressed out patients aged 70 years and older. In: Proceedings of the Eighth ECNP (European College of Neuropsychopharmacology) Congress. Venice, Italy.
- Peng, X.D., Huang, C.Q., Chen, L.J., Lu, Z.C., 2009. Cognitive behavioural therapy and reminiscence techniques for the treatment of depression in the elderly: a systematic review. J. Int. Med. Res. 37 (4), 975-982.
- Petty, F., Trivedi, M.H., Fulton, M., John Rush, A., 1995. Benzodiazepines as antidepressants: does GABA play a role in depression? Biol. Psychiatry 38 (9), 578-591. doi:10.1016/ 0006-3223(95)00049-7.
- Phanjoo, A.L., Wonnacott, S., Hodgson, A., 1991. Double-blind comparative multicentre study of fluvoxamine and mianserin in the treatment of major depressive episode in elderly people. Acta Psychiatr. Scand. 83 (6), 476-479.

- Rahman, M.K., Akhtar, M.J., Savla, N.C., Sharma, R.R., Kellett, J.M., Ashford, J.J., 1991. A double-blind, randomised comparison of fluvoxamine with dothiepin in the treatment of depression in elderly patients. Br. J. Clin. Pract. 45 (4), 255-258.
- Raskin, J., Wiltse, C.G., Siegal, A., Sheikh, J., Xu, J., Dinkel, J.J., Rotz, B.T., Mohs, R.C., 2007. Efficacy of duloxetine on cognition, depression, and pain in elderly patients with major depressive disorder: an 8-week, double-blind, placebo-controlled trial. Am. J. Psychiatry 164 (6), 900-909. doi:10.1176/appi.ajp. 164.6.900.
- Robinson, M., Oakes, T.M., Raskin, J., Liu, P., Shoemaker, S., Nelson, J.C., 2014. Acute and long-term treatment of late-life major depressive disorder: duloxetine versus placebo. Am. J. Geriatr. Psychiatry 22 (1), 34-45. doi:10.1016/j.jagp.2013.01.019.
- Roose, S.P., Sackeim, H.A., Krishnan, K.R., Pollock, B.G., Alexopoulos, G., Lavretsky, H., Katz, I.R., Hakkarainen, H.Old-Old Depression Study, G., 2004. Antidepressant pharmacotherapy in the treatment of depression in the very old: a randomized, placebo-controlled trial. Am. J. Psychiatry 161 (11), 2050-2059. doi:10.1176/appi.ajp.161.11.2050.
- Rutherford, B.R., Roose, S.P., 2013. A model of placebo response in antidepressant clinical trials. Am. J. Psychiatry 170 (7), 723-733. doi:10.1176/appi.ajp.2012.12040474.
- Salanti, G., 2012. Indirect and mixed-treatment comparison, network, or multiple-treatments meta-analysis: many names, many benefits, many concerns for the next generation evidence synthesis tool. Res. Synth. Methods 3 (2), 80-97. doi:10.1002/jrsm. 1037.
- Salanti, G., Ades, A.E., Ioannidis, J.P.A., 2011. Graphical methods and numerical summaries for presenting results from multipletreatment meta-analysis: an overview and tutorial. J. Clin. Epidemiol. 64 (2), 163-171. doi:10.1016/j.jclinepi.2010.03.016.
- Salanti, G., Del Giovane, C., Chaimani, A., Caldwell, D.M., Higgins, J.P.T., 2014. Evaluating the quality of evidence from a network meta-analysis. PLoS ONE 9 (7), e99682. doi:10.1371/ journal.pone.0099682.
- Schatzberg, A., Roose, S., 2006. A double-blind, placebo-controlled study of venlafaxine and fluoxetine in geriatric outpatients with major depression. Am. J. Geriatr. Psychiatry 14 (4), 361-370. doi:10.1097/01.JGP.0000194645.70869.3b.
- Schatzberg, A.F., Kremer, C., Rodrigues, H.E., Murphy, G.M.Mirtazapine vs. Paroxetine Study, Group, 2002. Double-blind, randomized comparison of mirtazapine and paroxetine in elderly depressed patients. Am. J. Geriatr. Psychiatry 10 (5), 541-550.
- Schifano, F., Garbin, A., Renesto, V., Dominicis, M.G.de, Trinciarelli, G., Silvestri, A., Magni, G., 1990. A double-blind comparison of mianserin and maprotiline in depressed medically ill elderly people. Acta Psychiatr. Scand. 81 (3), 289-294.
- Schone, W., Ludwig, M., 1993. A double-blind study of paroxetine compared with fluoxetine in geriatric patients with major depression. J. Clin. Psychopharmacol. 13 (6 Suppl 2), 34S-39S.
- Schweizer, E., Rickels, K., Hassman, H., Garcia-Espana, F., 1998. Buspirone and imipramine for the treatment of major depression in the elderly. J. Clin. Psychiatry 59 (4), 175-183.
- Seitz, D.P., Gill, S.S., Conn, D.K., 2010. Citalopram versus other antidepressants for late-life depression: a systematic review and meta-analysis. Int. J. Geriatr. Psychiatry 25 (12), 1296-1305. doi:10.1002/gps.2483.
- Serfaty, M.A., Haworth, D., Blanchard, M., Buszewicz, M., Murad, S., King, M., 2009. Clinical effectiveness of individual cognitive behavioral therapy for depressed older people in primary

care: a randomized controlled trial. Arch. Gen. Psychiatry 66 (12), 1332-1340. doi:10.1001/archgenpsychiatry.2009.165.

- Sieber, C.C., 2007. Der ältere patient-wer ist das? Internist (Berl) 48 (11), 1190. doi:10.1007/s00108-007-1945-3, 1192-4.
- Smeraldi, E., Aguglia, A., Cattaneo, M., Cerati, C., Covelli, C., Del Zompo, M., Faravelli, C., Gerrari, G., Ghirlanda, A., Guazzelli, G., Mansi, M., Ravizza, L., 1997. Double-blind, randomized study of venlafaxine, clomipramine, and trazodone in geriatric patients with major depression. In: Proceedings of the Tenth European College of Neuropsychopharmacology Congress. Vienna, Austria. 13th 17th September.
- Stek, M.L., Wurff van der Frits, FB, Hoogendijk, W.J.G., Beekman, A.T.F., 2003. Electroconvulsive therapy for the depressed elderly. Cochrane Database Syst. Rev. (2).
- Thorlund, K., Druyts, E., Wu, P., Balijepalli, C., Keohane, D., Mills, E., 2015. Comparative efficacy and safety of selective serotonin reuptake inhibitors and serotonin-norepinephrine reuptake inhibitors in older adults: a network meta-analysis. J. Am. Geriatr. Soc. 63 (5), 1002-1009. doi:10.1111/jgs.13395.
- Tignol, J., Pujol-Domenech, J., Chartres, J.P., Leger, J.M., Pletan, Y., Tonelli, I., Tournoux, A., Pezous, N., 1998. Double-blind study of the efficacy and safety of milnacipran and imipramine in elderly patients with major depressive episode. Acta Psychiatr. Scand. 97 (2), 157-165.
- Turner, E.H., Matthews, A.M., Linardatos, E., Tell, R.A., Rosenthal, R., 2008. Selective publication of antidepressant trials and its influence on apparent efficacy. New Engl. J. Med. 358 (3), 252-260. doi:10.1056/NEJMsa065779.
- Walsh, B.T., Seidman, S.N., Sysko, R., Gould, M., 2002. Placebo response in studies of major depression. JAMA 287 (14), 1840. doi:10.1001/jama.287.14.1840.
- Warner, C.H., Bobo, W., Warner, C., Reid, S., Rachal, J., 2006. Antidepressant discontinuation syndrome. Am. Fam. Physician 74 (3), 449-456.

White, I.R., 2015. Network meta-analysis. Stata J. 15 (4), 951-985.

- White, I.R., Barrett, J.K., Jackson, D., Higgins, J.P.T., 2012. Consistency and inconsistency in network meta-analysis: model estimation using multivariate meta-regression. Res. Synth. Methods 3 (2), 111-125. doi:10.1002/jrsm.1045.
- Wilkinson, P., Izmeth, Z., 2012. Continuation and maintenance treatments for depression in older people. Cochrane Database Syst. Rev. 11, CD006727. doi:10.1002/14651858.CD006727. pub2.
- Williams, J.W., 2000. A systematic review of newer pharmacotherapies for depression in adults: evidence report summary: clinical guideline, part 2. Ann. Intern. Med. 132 (9), 743. doi:10.7326/ 0003-4819-132-9-200005020-00011.
- Wilson, K., Mottram, P.G., Sivananthan, A., Nightingale, A., 2001. Antidepressants versus placebo for the depressed elderly. Cochrane Database of Syst. Rev. (1) doi:10.1002/14651858. CD000561.
- Wilson, K.C.M., Mottram, P.G., Vassilas, C.A., 2008. Psychotherapeutic treatments for older depressed people. Cochrane Database Syst. Rev. (1), CD004853 doi:10.1002/14651858. CD004853.pub2.
- Wu, T., Li, Y., Bian, Z., Liu, G., Moher, D., 2009. Randomized trials published in some Chinese journals: how many are randomized? Trials 10, 46. doi:10.1186/1745-6215-10-46.