LETTER • OPEN ACCESS

Are Scots pine forest edges particularly prone to drought-induced mortality?

To cite this article: Allan Buras et al 2018 Environ. Res. Lett. 13 025001

View the article online for updates and enhancements.

Recent citations

Camouflaged as degraded wax:
hygroscopic aerosols contribute to leaf
desiccation, tree mortality, and forest
decline
Juergen Burkhardt et al

Environmental Research Letters



OPEN ACCESS

RECEIVED

15 September 2017

REVISED

7 December 2017

ACCEPTED FOR PUBLICATION

11 December 2017

PUBLISHED

29 January 2018

Original content from this work may be used under the terms of the Creative Commons Attribution 3.0 licence.

Any further distribution of this work must maintain attribution to the author(s) and the title of the work, journal citation and DOI.



LETTER

Are Scots pine forest edges particularly prone to drought-induced mortality?

Allan Buras^{1,6}, Christian Schunk¹, Claudia Zeiträg¹, Corinna Herrmann¹, Laura Kaiser¹, Hannes Lemme², Christoph Straub³, Steffen Taeger⁴, Sebastian Gößwein², Hans-Joachim Klemmt⁴ and Annette Menzel^{1,5}

- ¹ Technische Universität München, Professorship of Ecoclimatology, Hans-Carl-von-Carlowitz-Platz 2, 85354 Freising, Germany
- Bavarian State Institute of Forestry (LWF), Department of Forest Protection, Hans-Carl-von-Carlowitz-Platz 1, 85354 Freising, Germany
- Bavarian State Institute of Forestry (LWF), Department of Information Technology, Hans-Carl-von-Carlowitz-Platz 1, 85354 Freising, Germany
 - Bavarian State Institute of Forestry (LWF), Department of Soil and Climate, Hans-Carl-von-Carlowitz-Platz 1, 85354 Freising, Germany
- ⁵ Technische Universität München, Institute for Advanced Study, Lichtenbergstraße 2a, 85748 Garching, Germany
- ⁶ Author to whom any correspondence should be addressed.

E-mail: allan@buras.eu

Keywords: *Pinus sylvestris*, hotter droughts, dendrochronology, close-range remote sensing, individualistic tree growth, climate-growth relationships, normalized difference vegetation index (NDVI)

Supplementary material for this article is available online

Abstract

Climate change is expected to exacerbate the frequency of drought-induced tree mortality world-wide. To better predict the associated change of species composition and forest dynamics on various scales and develop adequate adaptation strategies, more information on the mechanisms driving the often observed patchiness of tree die-back is needed. Although forest-edge effects may play an important role within the given context, only few corresponding studies exist. Here, we investigate the regional die-back of Scots pine in Franconia, Germany, after a hot and dry summer in 2015, thereby emphasizing possible differences in mortality between forest edge and interior. By means of dendroecological investigations and close-range remote sensing, we assess long-term growth performance and current tree vitality along five different forest-edge distance gradients. Our results clearly indicate a differing growth performance between edge and interior trees, associated with a higher vulnerability to drought, increased mortality rates, and lower tree vitality at the forest edge. Prior long-lasting growth decline of dead trees compared to live trees suggests depletion of carbon reserves in course of a long-term drought persisting since the 1990s to be the cause of regional Scots pine die-back. These findings highlight the forest edge as a potential focal point of forest management adaptation strategies in the context of drought-induced mortality.

1. Introduction

In the course of climate change and associated 'hotter droughts', an increased frequency of drought-induced forest die-back seems likely (Adams *et al* 2009, 2015, Allen *et al* 2010, 2015, Bennett *et al* 2015, Bonan 2008, Breshears *et al* 2005, Cailleret *et al* 2017, Martínez-Vilalta *et al* 2012, McDowell *et al* 2008). Since forests cover around 30 percent of the land surface, store roughly 45 percent of terrestrial carbon, and contribute about 50 percent of terrestrial net primary productivity, it is crucial to understand the mechanisms governing tree mortality, particularly due to several possible

feedback loops between forest die-back and climate change but also to increase the reliability of dynamic global vegetation models (Allen *et al* 2015, Bonan 2008, Cailleret *et al* 2017, McDowell *et al* 2008).

Despite an increasing number of studies addressing forest mortality world-wide, we yet lack a detailed understanding of the frequently observed patchiness of forest die-back, i.e. the occurrence of neighboring dead and live trees (Allen *et al* 2010, Bennett *et al* 2015, Cailleret *et al* 2017, Pellizzari *et al* 2016, Petrucco *et al* 2017). Possible inciting factors triggering individual die-back are a differing competition for water, light, and nutrients among trees (Allen *et al* 2010,



Bigler et al 2006, Cailleret et al 2017, Chen et al 1993), differences regarding soil conditions and thus plant available water capacity (Lévesque et al 2013, Oberhuber 2017, Oberhuber and Kofler 2000, Rehschuh et al 2017), allometric tree features such as height, canopy volume, and leaf-area index (Adams et al 2015, Bennett et al 2015, Dobbertin et al 2010, Seidel et al 2016, Seidel and Menzel 2016), genetic variability (Allen et al 2010, Petrucco et al 2017, Seidel et al 2016, Seidel and Menzel 2016), and the selective influence of biotic pathogens such as bark beetles, fungi, and mistletoe (Dobbertin and Rigling 2006, Galiano et al 2011, Wermelinger et al 2008). Moreover, hydraulic properties play an important role regarding the impact of different types of drought on particular tree species: while isohydric species often are considered to suffer from carbon depletion caused by excessive stomatal closure in course of multi-annual droughts resulting in a long-lasting growth decline and finally tree death, anisohydric species are prone to hydraulic failure which may trigger abrupt die-back under intense short-term droughts (Allen et al 2010, Cailleret et al 2017, Galiano et al 2010, McDowell et al 2008, Pellizzari et al 2016, Rigling et al 2013).

In this context, the forest edge may be of particular importance. A couple of case studies have reported more incoming photosynthetic active radiation, higher soil- and air temperatures, a lower plant available water capacity and relative humidity, and in some cases an increased tree mortality at the forest edge—particularly at south-facing edges—if compared to the forest interior (Cadenasso *et al* 1997, Chen *et al* 1993, Cienciala *et al* 2002, Laurance *et al* 2001, 2011, Laurance and Williamson 2001, Matlack 1993, Young and Mitchell 1994). Nevertheless, forest-edge effects are yet hardly considered in large-scale investigations on tree mortality nor are they implemented in dynamic global vegetation models.

Under this framework, the relatively isohydric Scots pine (Pinus sylvestris L.) is of particular interest since it is (i) one of the most widely distributed tree species on Earth, (ii) one of the most frequently studied tree species in environmental sciences, (iii) of high economic importance for forestry, and (iv) increasingly affected by drought-induced die-back (Bigler et al 2006, Cienciala et al 2002, Dobbertin et al 2005, 2007, 2010, Dobbertin and Rigling 2006, Eilmann et al 2010, 2011, 2013, Galiano et al 2010, 2011, Giuggiola et al 2013, Gruber et al 2012, Lebourgeois et al 2010, Lévesque et al 2013, Martínez-Vilalta et al 2009, 2012, Oberhuber et al 1998, Oberhuber 2017, Oberhuber and Gruber 2010, Oberhuber and Kofler 2000, Pellizzari et al 2016, Pichler and Oberhuber 2007, Rebetez and Dobbertin 2004, Rigling et al 2013, Sánchez-Salguero et al 2015, Seidel et al 2016, Seidel and Menzel 2016, Swidrak et al 2011, Zweifel et al 2009). Scots pine die-back following extreme drought events has been reported from the Mediterranean and the dry inner-Alpine valleys (e.g. Dobbertin et al 2005, Galiano et al 2010, Martínez-Vilalta *et al* 2012, 2009, Pichler and Oberhuber 2007) and although its physiological response as well as possible underlying mechanisms have been studied in detail (Eilmann *et al* 2011, Galiano *et al* 2011, Rigling *et al* 2013), Scots pine forest-edge effects are yet only marginally investigated (Cienciala *et al* 2002).

In Franconia, Germany, Scots pine is projected to reach its climatic limit in course of the anticipated climate change (Walentowski *et al* 2017). In this context, the regionally pronounced Scots pine die-back after the hot and dry summer in 2015 may be considered an early-warning signal (Gößwein *et al* 2017). Several stands were affected, showing mortality rates ranging from single trees up to about 90% of local Scots pine die-back (personal observation). From field impressions it appeared that forest-edges were particularly affected, thereby rendering this extreme event an ideal case for studying forest-edge effects on Scots pine mortality.

Here, we investigate Scots pine growth performance and vitality along five different forest-edge distance gradients in Franconia combining dendrochronological means with close-range remote sensing techniques. We hypothesize that (i) Scots pine vulnerability to drought and mortality rates after the 2015 drought are more pronounced at the forest edge and in particular at south-facing forest edges when compared to the forest interior and (ii) being a relatively isohydric species, dead Scots pine trees are characterized by preceding growth decline, possibly indicating a long-term depletion of carbon reserves as the main cause of tree death.

2. Material and methods

2.1. Study sites

In 2016 and 2017, we investigated five different Scots pine stands in close proximity to Nuremberg in Franconia, Germany (figure 1). For each site we acquired dendrochronological samples from the forest edge and interior and obtained multispectral images derived from close-range remote sensing. The sites were selected to represent stands being significantly affected by Scots pine die-back (as derived from visual interpretation) and rather similar conditions across sites. We chose stands with mature, dominant Scots pine specimens and a presumably low influence of other vegetation. Due to several restrictions (sampling permissions, flight-allowances for the UAV, degree of affectedness) the finally selected stands varied with respect to co-occurring species composition and stand size (table 1).

2.2. Dendroecology

Altogether, 152 trees were analyzed using dendrochronological means. At each site we sampled two different 'micro-sites', i.e. trees growing directly at the forest edge and trees growing in the forest



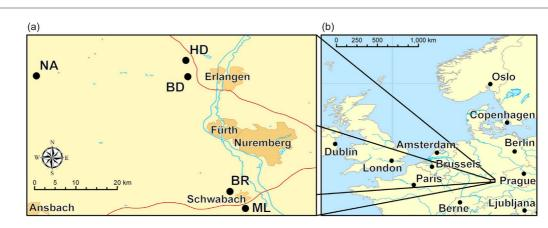


Figure 1. Overview of the study sites in the vicinity of Nuremberg (a) and location of the study area within Europe (b). BD = Beutelsdorf, BR = Brünst, HD = Heßdorf, ML = Maisenlach, NA = Neustadt/Aisch.

Table 1. Main characteristics of the investigated stands. From left to right: site ID, size class (see discussion and also Young and Mitchell 1994), edge orientation, co-occurring vegetation, and the number of sampled trees (*n*) at the edge and interior, respectively.

ID ^a (latitude, longitude)	Size class	Edge	Understory	n (edge/interior)
BD (49.59 N, 10.91 E)	small (< 4 ha)	W	none	30 (15/15)
BR (49.34 N, 11.00 E)	large (> 9 ha)	W	broadleaf trees	30 (15/15)
HD (49.63 N, 10.90 E)	large (> 9 ha)	S	none	30 (15/15)
ML (49.30 N, 11.03 E)	large (> 9 ha)	S	broadleaf trees	40 (20/20)
NA (49.59 N, 10.58 E)	small (< 2 ha)	S	broadleaf trees	22 (12/10)

^a BD = Beutelsdorf, BR = Brünst, HD = Heßdorf, ML = Maisenlach, NA = Neustadt/Aisch.

interior. Depending on the availability of Scots pine trees and specific site conditions, sample size (at least ten specimens per micro-site) and distance of interior trees to the forest edge (at least 50 m) varied among stands (table 1).

Our dendroecological survey was based on measurements of ring-widths (RW), earlywood- and latewood widths (EW and LW, respectively), and meaningful tree features, from which basal area increments (BAI) and a resulting earlywood-latewood width ratio (LER) were derived. Our computations and analyses comprise a detrending of ring-width related variables (resulting in the indices RWI, EWI and LWI), computation of measurement's coherence using Gleichläufigkeit (glk aka coefficient of coherence, Buras and Wilmking 2015, Eckstein and Bauch 1969) and expressed population signal (EPS, Buras 2017, Wigley et al 1984), the comparison of BAI-chronologies derived from dead and live trees, principal component gradient analysis (PCGA) (Buras et al 2016) to explore for systematically differing climatic responses between edge and interior trees, as well as the computation of climate growth relationships with various climate parameters. Although we performed various climate correlation analyses, we particularly emphasize the relationship between EWI (early-wood index) and early summer water availability since other studies on Scots pine reported highest growth rates and strongest correlations with water availability for the early growing season (Oberhuber 2017, Oberhuber and Gruber 2010). A detailed description of data handling, statistical analyses, and data sources is given in

part A of the supplementary information, available at stacks.iop.org/ERL/13/025001/mmedia (Akaike 2011, Beguería *et al* 2014).

2.3. Close-range remote sensing

Close-range remote sensing images were acquired using an Ascending Technologies Falcon 8 octocopter (Intel Drone Team, Krailling, Germany) equipped with a MicaSense RedEdge® multispectral camera (Seattle, WA). The final resolution of the obtained images ranged from 6.59–8.02 cm per pixel. From those images we derived the normalized difference vegetation index (NDVI) as a proxy for vegetation vitality (Breshears et al 2005, Lausch et al 2016, Lillesand et al 2014). Using GIS software, we digitized altogether 6649 Scots pine canopies and extracted for each of those tree height, canopy area, the distance to the nearest neighbor (NDD), the minimum distance to the forest edge, and the corresponding mean NDVI. Mean NDVI values were used to classify significantly devitalized Scots pine individuals and investigated for forest edge distance effects using regression models. A detailed description of the image acquisition and post-processing using Pix4DMapper Pro Educational (version 3.1.18, Pix4D SA, Lausanne, Switzerland), data handling, and subsequent statistical analyses is given in part B of the supplementary information.

All statistical analyses were performed in 'R' (version 3.2.2; R foundation for statistical computing, Vienna) extended for the packages 'dplR' (Bunn *et al* 2012), 'rgdal' (Keitt *et al* 2011), 'lattice' (Sarkar 2008), and 'SPEI' (Beguería and Vicente-Serrano 2013).



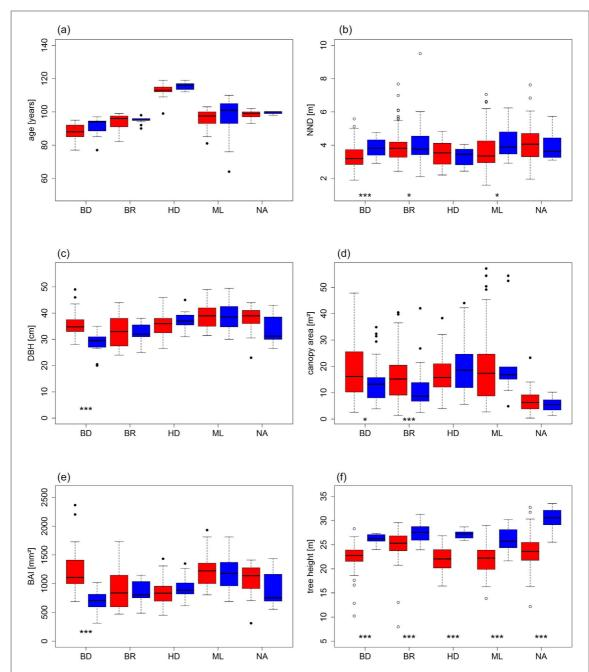


Figure 2. Tree age (a), nearest neighbor distance (NDD) (b), diameter at breast height (DBH) (c), canopy area (d), mean basal area increment (BAI) (e), see also figure S1, and tree height (f) of the five investigated Scots pine stands, separated by forest edge (red) and interior (blue). Stars indicate significant differences between edge and interior according to the Mann–Whitney U-test (*: p < 0.05, ***: p < 0.001). BD = Beutelsdorf, BR = Brünst, HD = Heßdorf, ML = Maisenlach, NA = Neustadt/Aisch.

3. Results

3.1. Tree-rings revealed a stronger response to drought at the forest-edge

Tree-height was the only parameter which expressed a systematic difference between micro-sites with edge trees being significantly smaller than interior trees at all sites (figures 2(a)–(f)) whereas growth did not vary systematically (figure S1). Detrended tree-rings (RWI) expressed a strong common signal with an average glk of 0.64 and an EPS of 0.98. Negative correlations of the regional RWI master chronology with July and August temperatures (r = -0.31, -0.28, respectively, p < 0.05) and positive correlations with spring and

summer water availability (e.g. r = 0.65, p < 0.001 for SPEI6 of August) indicated growing season drought to be the main growth limiting factor of Scots pine in the study area.

Seventeen percent of all trees investigated (26 out of 152) died after 2015 and 73 percent of those (19 out of 26) were located at the forest edge. Interestingly, dead trees were only found in stands with south-facing forest edges, i.e. in HD, ML, and NA with 5, 13, and 8 trees, respectively. At these sites 80, 100, and 25 percent of dead trees originated from the forest edge, respectively. The corresponding BAI master chronologies of dead and surviving trees from these sites differed significantly (p < 0.05; figures 3(a) and S2 from the



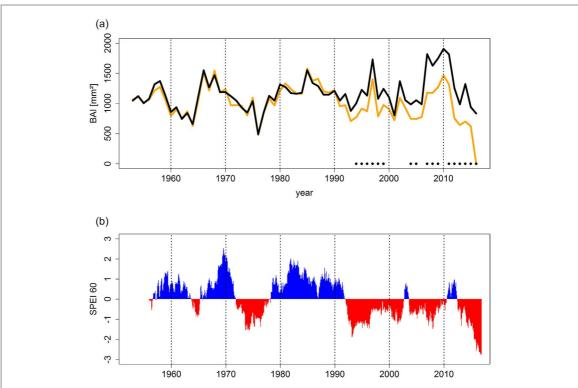


Figure 3. BAI-master chronologies of live (black) and dead trees (orange) averaged over the sites HD, ML, and NA (a). Black dots indicate years in which the growth of live and dead trees differed significantly (p < 0.05). Monthly SPEI-values integrated over 60 months representing long-term water availability (b). Blue colors indicate periods with water availability above average, red colors below average. For an impression on the comparison of live and dead trees per site, please see figure S2.

1990s onwards in course of a long-lasting drought (figure 3(b)).

Regarding site-specific analyses, PCGA revealed a clear separation between edge and interior RWIseries in all sites (figure 4(a)). Moreover, forest-edge trees expressed significantly lower latewood-earlywood ratios (LER) in comparison to forest-interior trees (p < 0.001; figures 4(b) and S3). At all sites, edgetrees indicated a higher drought susceptibility compared to the interior. The most prominent differences were observed for correlations between early-summer precipitation (i.e. SPI2 values for May and June) and EWI-series (p < 0.05 at all sites; figures 5 and S4). These results were supported by the comparison of climate correlations with regional forest-edge and -interior master chronologies. For instance, the May SPI2 correlation of the regional edge-EWI master chronology was 0.43 (p < 0.001) compared to 0.21 (p = 0.10) for the regional interior-EWI master chronology (figure S5).

3.2. NDVI revealed lower vitality towards the forest edge

In all investigated stands we found Scots pine canopy NDVI to significantly increase with distance to the forest edge (p < 0.001 for all models), indicating higher photosynthetic activity and thus presumably higher vitality towards the forest interior (figure 6). The explained variance of corresponding best-fit models ranged from 0.18 (HD) to 0.76 (BR) across sites, whereas a global model expressed an explained

variance of 0.38 (figure 7). The forest edge effect appeared to be most pronounced over the first 50 m of forest–edge distance and to diminish after 100 m distance.

Significantly devitalized trees were observed in all stands and their percentage decreased significantly with increasing forest-edge distance (Spearman's rho = -0.94, p < 0.001; figure 8). As for canopy-based NDVI (figure 7), the change of percentage of devitalized trees was most pronounced over the first 100 m of forest-edge distance, decreasing from on average 17 percent to values below four percent above a distance of 100 m (figure 8).

4. Discussion

4.1. The forest-edge: a focal point of Scots pine mortality?

Our results highlight the importance of the forest-edge for Scots pine growth performance. First of all, PCGA-loadings clearly separated edge- from interior-trees, thereby indicating differing growth-performance on the long-term which was also reflected in lower latewood–earlywood ratios at the forest edge. Secondly, climate-growth relationships revealed a significantly higher drought sensitivity of edge-trees compared to the interior. Thirdly, canopy-based NDVI—a proxy for tree productivity and vitality—decreased significantly towards the forest edge and fourthly, the frequency of dead trees (as derived from dendrochronological



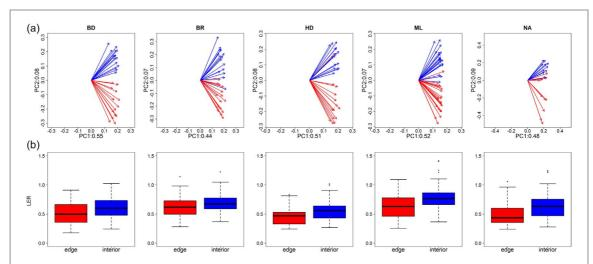


Figure 4. PCGA clearly separated the loadings of forest-edge (red arrows) and forest-interior (blue arrows) RWI-series (a). Labelling values of the principal components (PC) refer to the amount of total variance explained by the respective PC. Latewood–earlywood ratios (LER) were significantly lower at the forest edge compared to the interior at all sites according to paired *U*-tests (b). Micro-site chronologies of LER are shown in supplementary figure S3.

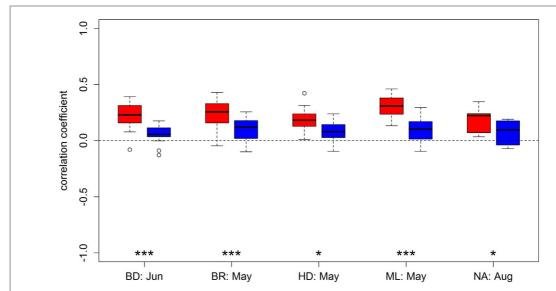


Figure 5. SPI2 correlations of individual Scots pine EWI pooled by site and micro-site (edge = red, interior = blue). Significance stars indicate the p-value of a Mann–Whitney U-test comparing the individual climate correlations between edge and interior (*: < 0.05, ***: < 0.001). Site-specific climate correlations of EWI-master chronologies with temperature, SPI2, and SPEI3 are shown in figure S4, their regional equivalents for RWI, EWI, and LWI in figure S5.

data) as well as the percentage of devitalized trees (as derived from close-range remote sensing) was on average higher at the forest edge. These findings strongly support our first initial hypothesis (i).

Regarding the underlying mechanisms causing higher drought-susceptibility, we hypothesize that mainly micro-climatic conditions, plant available soil water as well as a differing tree stature are of importance. That is, several investigations have reported higher air and soil temperatures as well as insolation rates and lower relative air humidity at the forest edge. In combination with higher wind speeds at the forest edge, these factors trigger a higher evapotranspirative demand of forest edge trees. This hypothesis is in line with studies reporting lower plant water availability and consequently an increased likelihood of

drought-induced tree mortality at the forest edge (Chen et al 1993, Laurance et al 2001, 2011, Matlack 1993, Young and Mitchell 1994).

We found tree height to be significantly lower at the forest edge which may indicate an adaptation of edge trees to drier conditions by increasing the rootshoot ratio (Seidel and Menzel 2016). Trees moreover showed a general tendency towards larger canopy areas at the edge but this difference was only significant in two out of five sites (figure 2(d)). However, canopy volume likely was higher at the forest edge since edge trees in general had more green branches at lower stem heights if compared to interior trees (personal observation). Higher canopy volumes result in higher leaf area indices and thus a higher evapotranspirative demand of corresponding trees (Seidel and Menzel 2016).



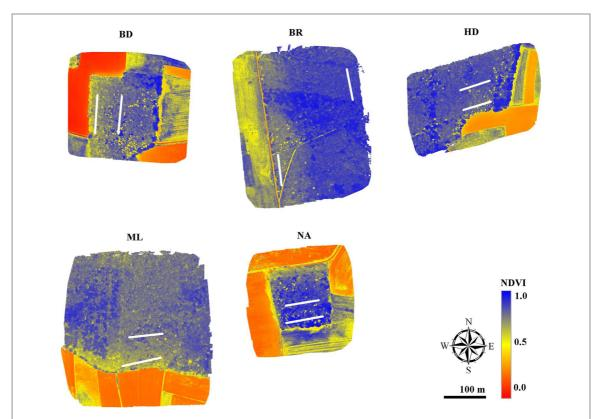


Figure 6. NDVI maps of the five investigated stands obtained in the period 22–26 September 2016. Red over yellow to blue colors indicate increasing NDVI. White lines demarcate the location of dendrochronological micro-sites. Please note that the lines representing the forest-edge micro-site were plotted slightly further inwards to the forest, thereby allowing us to observe the particularly low NDVI values at the forest edge. BD = Beutelsdorf, BR = Brünst, HD = Heßdorf, ML = Maisenlach, NA = Neustadt/Aisch.

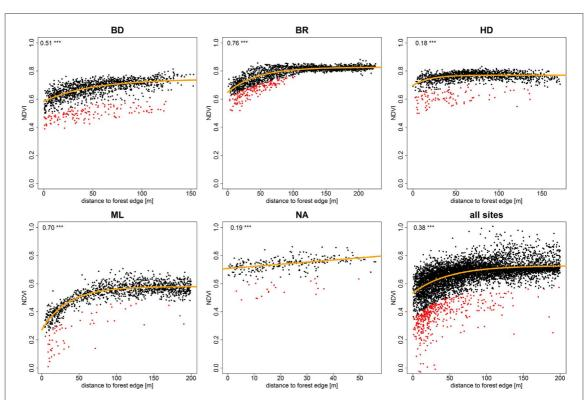
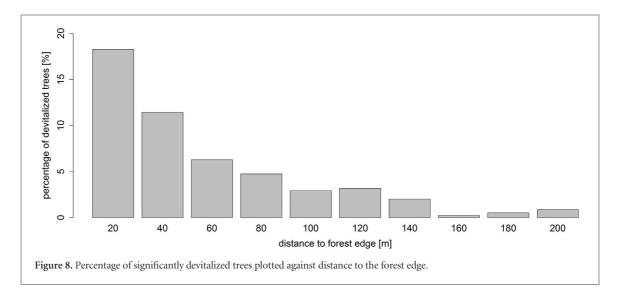


Figure 7. Individual Scots pine canopy NDVI plotted against distance to the forest edge. Black dots refer to vital trees, whereas red dots refer to significantly devitalized trees. Orange lines represent the predictions of best-fit models and the values in the upper-left corner of each panel indicate the explained variance (r^2) of the corresponding model. For the model including all sites, NDVI values were normalized by the site-specific mean NDVI. All models were highly significant (p < 0.001). BD = Beutelsdorf, BR = Brünst, HD = Heßdorf, ML = Maisenlach, NA = Neustadt/Aisch.



Given a possible mechanistic link, we also explored our data for effects of forest edge distance on tree height and tree height on NDVI, but found only few significant and altogether weak relationships revealing no consistent patterns (not shown).

Concluding, a drier micro climate and larger canopy volumes at the forest edge likely caused an earlier depletion of plant available soil water which in turn triggered an earlier seasonal closure of stomata of the isohydric Scots pine, thus resulting in an earlier seasonal growth cessation (Eilmann et al 2009, Pellizzari et al 2016). Further support of this assumption is given by the significantly lower latewood-earlywood ratios (LER) of forest-edge trees observed at all sites (figures 4 and S3) which may indicate a comparably earlier cessation of tree growth at the edge. Smaller LER as well as an earlier cessation of Scots pine growth under dry conditions have been reported in previous studies (Gruber et al 2010, Pichler and Oberhuber 2007). To further support our conclusions of an earlier growth cessation at the edge, we propose assessing cambial phenology of edge- and interior trees derived from micro-cores and/or dendrometers (Oberhuber 2017, Oberhuber and Gruber 2010, Swidrak et al 2011) as well as an air-borne thermal infrared monitoring of canopy temperatures as a proxy for transpirative cooling over the growing season (Lausch et al 2017, Seidel et al 2016).

In our study, forest-edge effects were most pronounced within the first 50 m and almost diminished after 100 m forest-edge distance which matches the existing literature well (Matlack 1993, Young and Mitchell 1994). The circumstance that we—based on dendrochronological data—only observed completely dead trees in stands with south-facing forest edges (i.e. HD, ML, and NA) is supported by studies which reported forest-edge effects to be most pronounced at southern expositions (Chen et al 1993, Matlack 1993, Young and Mitchell 1994). We want to stress that we also observed significantly affected Scots pine individuals at west-facing forest

edges, but our study indicates that south-facing edges may express enhanced drought vulnerability.

Interestingly, at the site NA the majority of dead trees were situated within the forest and not at the edge. Since NA represents a small forest less than 2 ha in size, it seems likely that different edge effects accumulated, thereby causing the comparably high mortality rates in the interior. This assumption is supported by a study from New Zealand which reported forests being less than 9 ha in size to be dominated by forest-edge effects (Young and Mitchell 1994) which may also explain why we found a relatively high number of devitalized trees in the interior of BD (figure 7)—a forest patch with less than 4 ha size (see table 1).

4.2. Drought and carbon depletion as likely drivers of Scots pine die-back

Our results suggest drought to be the main driver of recent Scots pine die-back in Franconia. Many dead trees did not even form latewood in 2015, likely indicating an early closure of stomata in 2015 before latewood formation had started. Such a long-lasting water stress may have resulted in carbon depletion and finally tree death. This assumption is supported by the comparison of master chronologies derived from dead and vital trees (figure 3) which indicated long-term carbon depletion in course of a long-lasting drought since 1990 (Cailleret et al 2017, Pellizzari et al 2016). As discussed in section 4.1, the observed significantly lower latewood–earlywood ratios at the forest edge also point into this direction, since relatively smaller latewood widths may indicate an earlier cessation of growth. The significant decrease of NDVI towards the forest edge further supports the carbon starvation hypothesis. That is, lower NDVI values represent a lower photosynthetic activity of forest edge trees, which may also indicate a lower stomatal aperture of forest-edge trees in September 2016 when the drought still was prevailing (Lausch et al 2017).



Altogether, our results also support our second initial hypothesis (ii). To back-up these conclusions additional analyses are desirable, focusing on the long-term hydraulic performance, possible differences regarding the discrimination against the stable isotope ¹³C, and the closely related intrinsic water-use efficiency of dead and live trees (Eilmann *et al* 2010, Lévesque *et al* 2013, Pellizzari *et al* 2016, Petrucco *et al* 2017).

4.3. Open research questions

Yet, we are unable to explain why single trees at the forest edge died while some of their direct neighbors survived. This patchiness of tree die-back has been reported earlier but still lacks an explanation (Cailleret et al 2017, Pellizzari et al 2016, Petrucco et al 2017). As discussed for the comparison between edge and interior, differing crown sizes of edge trees may explain part of the observed patchiness of tree die-back. Since we did not explicitly measure the crown volume of single trees, this hypothesis needs to be tested further. In addition, other abiotic and biotic influencing factors—which may act to a different extent on individual trees—may govern the observed patterns. Possible other influencing factors may be a stronger competition for water resources (Giuggiola et al 2013) and a stronger infestation with mistletoe (Dobbertin and Rigling 2006, Galiano et al 2010), fungi such as Diplodia pinea, or bark-beetles such as Tomicus piniperda or Phaenops cyanea (Wermelinger et al 2008). However, most of those factors we ruled out as main influencing factor, since we observed that (i) literally all Scots pine individuals—independent of their current vitality were infested with D. pinea, (ii) some of the dead trees were bare of mistletoe, and (iii) although *T. piniperda* and P. cyanea occurred in most of the observed stands, signs of their presence were not found on all dead trees (not shown). Finally, we want to mention the possibilities of hydraulic failure and phloem transport failure causing Scots pine die-back (Sevanto 2014, Sevanto et al 2014) but it is not clear how this could explain the observed long-lasting growth-decline of dying trees nor would it help to understand the occurrence of neighboring dead and live trees.

Consequently, more research is needed to extend our knowledge on possible mechanisms driving the patchiness of Scots pine die-back in Franconia. For this we recommend focusing on a comparison of wood anatomical properties and stable carbon isotopes, sap-flow measurements, spatial soil moisture patterns, predawn water potentials, canopy dimensions, and competitive status of neighboring dead and live trees and in relation to increasing forest edge distances.

5. Conclusions

Based on a dual approach combining dendrochronological means with close-range remote sensing

techniques, we were able to demonstrate that Scots pine in Franconia showed a high drought susceptibility which was significantly increased at the forest edge. As a consequence, mortality rates and the percentage of devitalized specimens after the hot and dry summer 2015 were higher at the edge compared to the interior—particularly at south-facing forest edges.

Our findings are especially important for forest management in terms of adapting local forests to climate change, particularly since Scots pine in Franconia has been predicted to suffer from drought in the 21 st century (Walentowski et al 2017). Moreover, our study highlights potential positive feedback loops which may arise when drought-affected edges are deforested, thereby creating new vulnerable edges. Finally, since forest edges may express a significantly different productivity and climate change vulnerability in comparison to the forest interior, it is important to implement forest-edge effects in dynamic global vegetation models. Thereby potential biases of associated predictions can be minimized, particularly in managed environments where forest edges occur frequently. To back-up respective implementations, more research is needed assessing forest-edge effects across larger geographical gradients and including other widely distributed tree species.

Acknowledgments

This study is based on funding from two project grants provided by the Bavarian State Ministry for Food, Agriculture, and Forestry (StMELF-projects M029 and ST327). We are grateful for sampling permissions in the investigated stands provided by the Bavarian state forestry service (BaySF), the municipal forestry service of the cities of Schwabach and Neustadt/Aisch, and several private forest owners. Moreover, we acknowledge the educational support by Pix4D. The research leading to these results has received funding from the European Research Council under the European Union's Seventh Framework Programme (FP7/2007–2013)/ERC grant agreement No. (282250).

ORCID iDs

Allan Buras https://orcid.org/0000-0003-2179-0681

References

Adams H D, Collins A D, Briggs S P, Vennetier M, Dickman L T, Sevanto S A, Garcia-Forner N, Powers H H and McDowell N G 2015 Experimental drought and heat can delay phenological development and reduce foliar and shoot growth in semiarid trees *Glob. Change Biol.* 21 4210–20

Adams H D, Guardiola-Claramonte M, Barron-Gafford G A, Villegas J C, Breshears D D, Zou C B, Troch P A and Huxman T E 2009 Temperature sensitivity of drought-induced tree mortality portends increased regional die-off under global-change-type drought *Proc. Natl Acad. Sci.* 106 7063–6



- Akaike H 2011 Akaike's information criterion *International Encyclopedia of Statistical Science* ed M Lovric (Berlin: Springer) p 25
- Allen C D, Breshears D D and McDowell N G 2015 On underestimation of global vulnerability to tree mortality and forest die-off from hotter drought in the Anthropocene *Ecosphere* 6 1–55
- Allen C D et al 2010 A global overview of drought and heat-induced tree mortality reveals emerging climate change risks for forests Forest Ecology and Management, Adaptation of Forests and Forest Management to Changing Climate vol 259 (Umeå: Sweden) 660–84
- Beguería S and Vicente-Serrano S M 2013 SPEI: calculation of the standardised precipitation-evapotranspiration index *R* package version 1.6
- Beguería S, Vicente-Serrano S M, Reig F and Latorre B 2014 Standardized precipitation evapotranspiration index (SPEI) revisited: parameter fitting, evapotranspiration models, tools, datasets and drought monitoring *Int. J. Climatol.* 34 3001–23
- Bennett A C, McDowell N G, Allen C D and Anderson-Teixeira K J 2015 Larger trees suffer most during drought in forests worldwide *Nat. Plants* 1 15139
- Bigler C, Bräker O U, Bugmann H, Dobbertin M and Rigling A 2006 Drought as an inciting mortality factor in scots pine stands of the Valais, Switzerland *Ecosystems* 9 330–43
- Bonan G B 2008 Forests and climate change: forcings, feedbacks, and the climate benefits of forests *Science* 320 1444–9
- Breshears D D $\it et al$ 2005 Regional vegetation die-off in response to global-change-type drought $\it Proc.$ Natl Acad. Sci. 102 15144–8
- Bunn A G, Korpela M, Biondi F, Campelo F, Mérian P, Qeadan F and Zang C 2012 dplR: Dendrochronology Program Library in R *R package version 1*
- Buras A 2017 A comment on the expressed population signal Dendrochronologia 44 130–2
- Buras A et al 2016 Tuning the voices of a choir: detecting ecological gradients in time-series populations PLoS ONE 11 e0158346
- Buras A and Wilmking M 2015 Correcting the calculation of Gleichläufigkeit *Dendrochronologia* 34 29–30
- Cadenasso M L, Traynor M M and Pickett S T A 1997 Functional location of forest edges: gradients of multiple physical factors Can. I. Forest Res. 27 774—82
- Cailleret M et al 2017 A synthesis of radial growth patterns preceding tree mortality Glob. Change Biol. 23 1675–90
- Chen J, Franklin J F and Spies T A 1993 Contrasting microclimates among clearcut, edge, and interior of old-growth Douglas-fir forest Agric. Forest Meteorol. 63 219–37
- Cienciala E, Mellander P-E, Kučera J, Opluštilová M, Ottosson-Löfvenius M and Bishop K 2002 The effect of a north-facing forest edge on tree water use in a boreal Scots pine stand Can. J. Forest Res. 32 693–702
- Dobbertin M, Eilmann B, Bleuler P, Giuggiola A, Graf Pannatier E, Landolt W, Schleppi P and Rigling A 2010 Effect of irrigation on needle morphology, shoot and stem growth in a droughtexposed *Pinus sylvestris* forest *Tree Physiol.* 30 346–60
- Dobbertin M, Mayer P, Wohlgemuth T, Feldmeyer-Christe E, Graf U, Zimmermann N E and Rigling A 2005 The decline of *Pinus sylvestris* L. forests in the Swiss RHone valley: a result of drought stress? *Phyton* 45 153–6
- Dobbertin M and Rigling A 2006 Pine mistletoe (*Viscum album* ssp. austriacum) contributes to Scots pine (*Pinus sylvestris*) mortality in the Rhone valley of Switzerland *Forest Pathol.* 36 309–22
- Dobbertin M, Wermelinger B, Bigler C, Bürgi M, Carron M, Forster B, Gimmi U and Rigling A 2007 Linking increasing drought stress to Scots pine mortality and bark beetle infestations *Sci. World J.* 7 231–9
- Eckstein D and Bauch J 1969 Beitrag zur Rationalisierung eines dendrochronologischen Verfahrens und zur Analyse seiner Aussagesicherheit Forstwiss. Centralbl. 88 230–50
- Eilmann B, Buchmann N, Siegwolf R, Saurer M, Cherubini P and Rigling A 2010 Fast response of Scots pine to improved water availability reflected in tree-ring width and δ 13 C *Plant Cell Environ.* 33 1351–60

- Eilmann B, Dobbertin M and Rigling A 2013 Growth response of Scots pine with different crown transparency status to drought release Ann. Forest Sci. 70 685–93
- Eilmann B, Zweifel R, Buchmann N, Fonti P and Rigling A 2009 Drought-induced adaptation of the xylem in Scots pine and pubescent oak *Tree Physiol.* 29 1011
- Eilmann B, Zweifel R, Buchmann N, Graf Pannatier E and Rigling A 2011 Drought alters timing, quantity, and quality of wood formation in Scots pine J. Exp. Bot. 62 2763–71
- Galiano L, Martínez-Vilalta J and Lloret F 2011 Carbon reserves and canopy defoliation determine the recovery of Scots pine 4 yr after a drought episode *New. Phytol.* 190 750–9
- Galiano L, Martínez-Vilalta J and Lloret F 2010 Drought-induced multifactor decline of Scots pine in the Pyrenees and potential vegetation change by the expansion of co-occurring oak species *Ecosystems* 13 978–91
- Giuggiola A, Bugmann H, Zingg A, Dobbertin M and Rigling A 2013 Reduction of stand density increases drought resistance in xeric Scots pine forests Forest Ecol. Manage. 310 827–35
- Gößwein S, Lemme H, Buras A, Schunk C, Menzel A, Straub C, Mette T and Taeger S 2017 Kiefernschäden in Bayern *LWF* Aktuell 112 12–3
- Gruber A, Pirkebner D, Florian C and Oberhuber W 2012 No evidence for depletion of carbohydrate pools in Scots pine (*Pinus sylvestris* L.) under drought stress *Plant Biol.* 14 142–8
- Gruber A, Strobl S, Veit B and Oberhuber W 2010 Impact of drought on the temporal dynamics of wood formation in *Pinus sylvestris Tree Physiol.* **30** 490–501
- Keitt T H, Bivand R, Pebesma E and Rowlingson B 2011 rgdal: bindings for the geospatial data abstraction library *R package* version 0.7–1 (http://CRAN.R-project.org/package=rgdal)
- Laurance W F et al 2011 The fate of Amazonian forest fragments: a 32 year investigation *Biol. Conserv.* **144** 56–67
- Laurance W F and Williamson G B 2001 Positive feedbacks among forest fragmentation, drought, and climate change in the Amazon *Conserv. Biol.* 15 1529–35
- Laurance W F, Williamson G B, Delamônica P, Oliveira A, Lovejoy T E, Gascon C and Pohl L 2001 Effects of a strong drought on Amazonian forest fragments and edges J. Trop. Ecol. 17 771–85
- Lausch A, Erasmi S, King D J, Magdon P and Heurich M 2017 Understanding forest health with remote sensing-part II—a review of approaches and data models *Remote Sens.* 9 129
- Lausch A, Erasmi S, King D J, Magdon P and Heurich M 2016 Understanding forest health with remote sensing-part I—a review of spectral traits, processes and remote-sensing characteristics Remote Sens. 8 1029
- Lebourgeois F, Rathgeber C B K and Ulrich E 2010 Sensitivity of French temperate coniferous forests to climate variability and extreme events (*Abies alba, Picea abies* and *Pinus sylvestris*) *J. Veg. Sci.* 21 364–76
- Lévesque M, Saurer M, Siegwolf R, Eilmann B, Brang P, Bugmann H and Rigling A 2013 Drought response of five conifer species under contrasting water availability suggests high vulnerability of Norway spruce and European larch *Glob. Change Biol.* 19 3184–99
- Lillesand T, Kiefer R W and Chipman J 2014 Remote Sensing and Image Interpretation (Hoboken, NJ: Wiley)
- Martínez-Vilalta J et al 2009 Hydraulic adjustment of Scots pine across Europe New. Phytol. 184 353–64
- Martínez-Vilalta J, Lloret F and Breshears D D 2012 Drought-induced forest decline: causes, scope and implications *Bio. Lett.* 8 689–91
- Matlack G R 1993 Microenvironment variation within and among forest edge sites in the eastern United States *Biol. Conserv.* 66 185–94
- McDowell N *et al* 2008 Mechanisms of plant survival and mortality during drought: why do some plants survive while others succumb to drought? *New. Phytol.* 178 719–39
- Oberhuber W 2017 Soil water availability and evaporative demand affect seasonal growth dynamics and use of stored water in co-occurring saplings and mature conifers under drought *Trees* 31 467–78



- Oberhuber W and Gruber A 2010 Climatic influences on intra-annual stem radial increment of *Pinus sylvestris* (L.) exposed to drought *Trees* 24 887–98
- Oberhuber W and Kofler W 2000 Topographic influences on radial growth of Scots pine (*Pinus sylvestris* L.) at small spatial scales *Plant Ecol.* **146** 229–38
- Oberhuber W, Stumböck M and Kofler W 1998 Climate-tree-growth relationships of Scots pine stands (*Pinus sylvestris* L.) exposed to soil dryness *Trees* 13 19–27
- Pellizzari E, Camarero J J, Gazol A, Sangüesa-Barreda G and Carrer M 2016 Wood anatomy and carbon-isotope discrimination support long-term hydraulic deterioration as a major cause of drought-induced dieback Glob. Change Biol. 22 2125–37
- Petrucco L, Nardini A, von Arx G, Saurer M and Cherubini P 2017 Isotope signals and anatomical features in tree rings suggest a role for hydraulic strategies in diffuse drought-induced die-back of *Pinus nigra Tree Physiol*. 37 523–35
- Pichler P and Oberhuber W 2007 Radial growth response of coniferous forest trees in an inner Alpine environment to heat-wave in 2003 Forest Ecol. Manage. 242 688–99
- Rebetez M and Dobbertin M 2004 Climate change may already threaten Scots pine stands in the Swiss Alps *Theor. Appl. Climatol.* 79 1–9
- Rehschuh R, Mette T, Menzel A and Buras A 2017 Soil properties affect the drought susceptibility of Norway spruce Dendrochronologia 45 81–89
- Rigling A et al 2013 Driving factors of a vegetation shift from Scots pine to pubescent oak in dry Alpine forests Glob. Change Biol. 19 229–40
- Sánchez-Salguero R et al 2015 What drives growth of Scots pine in continental Mediterranean climates: drought, low temperatures or both? Agric. Forest Meteorol. 206 151–62
- Sarkar D 2008 Lattice: multivariate data visualization with R (Berlin: Springer Science and Business Media)

- Seidel H and Menzel A 2016 Above-ground dimensions and acclimation explain variation in drought mortality of scots pine seedlings from various provenances *Front. Plant Sci.* 7 1014
- Seidel H, Schunk C, Matiu M and Menzel A 2016 Diverging drought resistance of scots pine provenances revealed by infrared thermography Front Plant Sci. 7 1247
- Sevanto S 2014 Phloem transport and drought *J. Exp. Bot.* 65 1751–9
- Sevanto S, Mcdowell N G, Dickman L T, Pangle R and Pockman W T 2014 How do trees die? A test of the hydraulic failure and carbon starvation hypotheses *Plant Cell Environ*. 37 153–61
- Swidrak I, Gruber A, Kofler W and Oberhuber W 2011 Effects of environmental conditions on onset of xylem growth in *Pinus* sylvestris under drought *Tree Physiol.* 31 483–93
- Walentowski H, Falk W, Mette T, Kunz J, Bräuning A, Meinardus C, Zang C, Sutcliffe L M E and Leuschner C 2017 Assessing future suitability of tree species under climate change by multiple methods: a case study in southern Germany *Ann. Forest Res.* (https://doi.org/10.15287/afr.2016.789)
- Wermelinger B, Rigling A, Schneider Mathis D and Dobbertin M 2008 Assessing the role of bark- and wood-boring insects in the decline of Scots pine (*Pinus sylvestris*) in the Swiss Rhone valley *Ecol. Entomol.* 33 239–49
- Wigley T M L, Briffa K R and Jones P D 1984 On the average value of correlated time series, with applications in dendroclimatology and hydrometeorology J. Clim. Appl. Meteor. 23 201–13
- Young A and Mitchell N 1994 Microclimate and vegetation edge effects in a fragmented podocarp-broadleaf forest in New Zealand *Biol. Conserv.* **67** 63–72
- Zweifel R, Rigling A and Dobbertin M 2009 Species-specific stomatal response of trees to drought—a link to vegetation dynamics? J. Veg. Sci. 20 442–54